

SALES PERFORMANCES

34.49M

Sum of Sales

185.95K

Count of Order ID

209K

Sum of Quantity Ordered

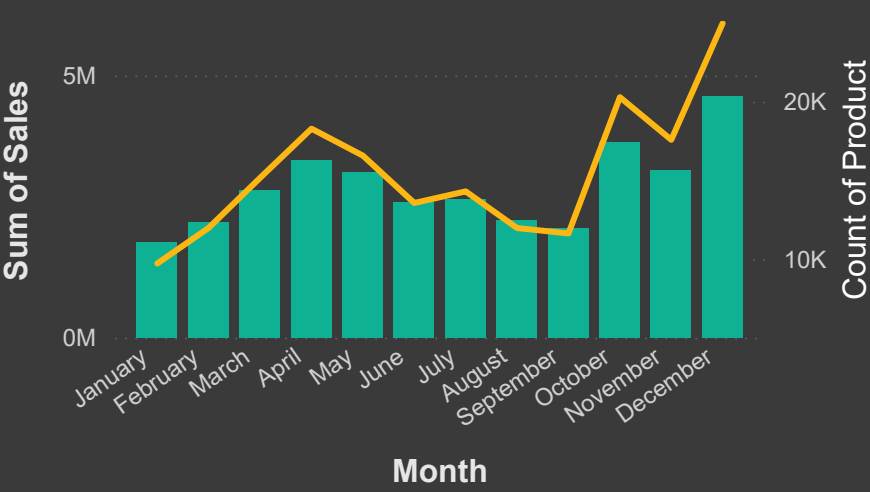
City and Sales

Sales 2.99 3.84 5.98 7.68 8.97 11.52 11.95 11.96



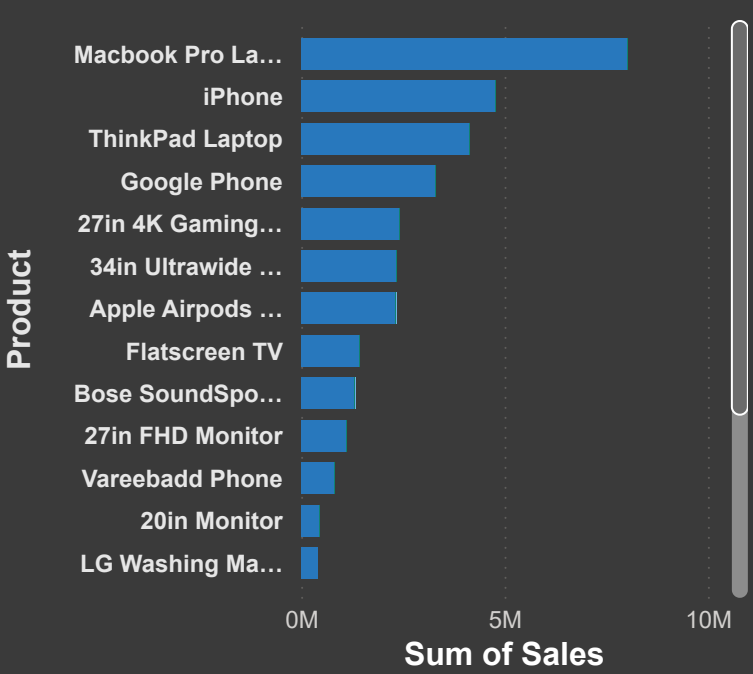
Sum of Sales and Count of Product by Month

Sum of Sales Count of Product

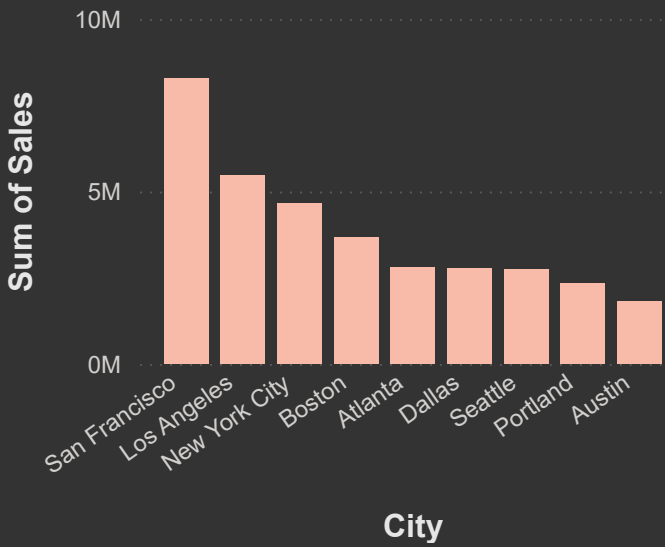


Sum of Sales by Product and Quantity Ordered

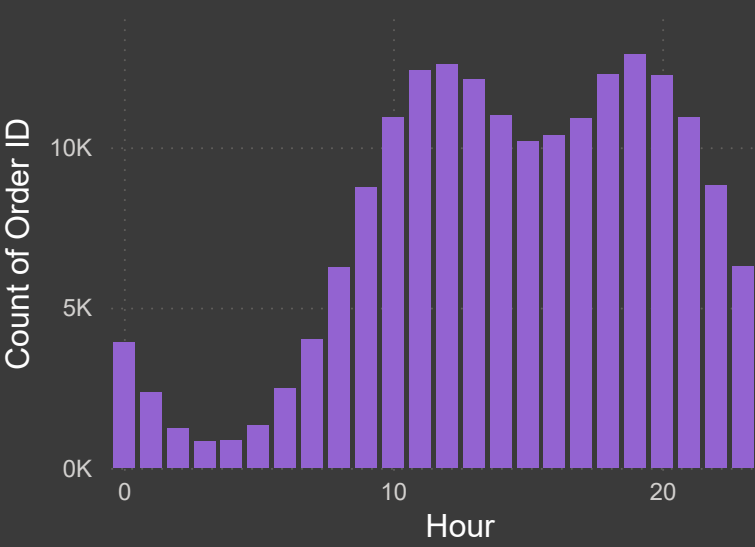
Quantity Or... 1 2 3 4 5 6 7 8 9



Sum of Sales by City



Count of Order ID by Hour



Product	1	2	3	4	5	6	7
20in Monitor	218	246	326	393	341	322	
27in 4K Gaming Monitor	313	427	479	566	542	451	
27in FHD Monitor	422	475	608	736	689	567	
34in Ultrawide Monitor	314	418	522	654	544	455	
AA Batteries (4-pack)	1424	1735	2216	2821	2384	2096	
AAA Batteries (4-pack)	1600	1972	2479	2939	2927	2162	
Apple AirPods Headphones	818	1012	1322	1519	1365	1167	
Bose SoundSport Headphones	662	841	1198	1287	1176	983	
Flatscreen TV	244	313	362	460	399	367	
Google Phone	319	381	463	580	480	391	
iPhone	381	439	538	693	640	533	
LG Dryer	39	38	49	78	76	43	
LG Washing Machine	42	40	64	61	64	55	
Total	10903	13449	17005	20558	18667	15253	