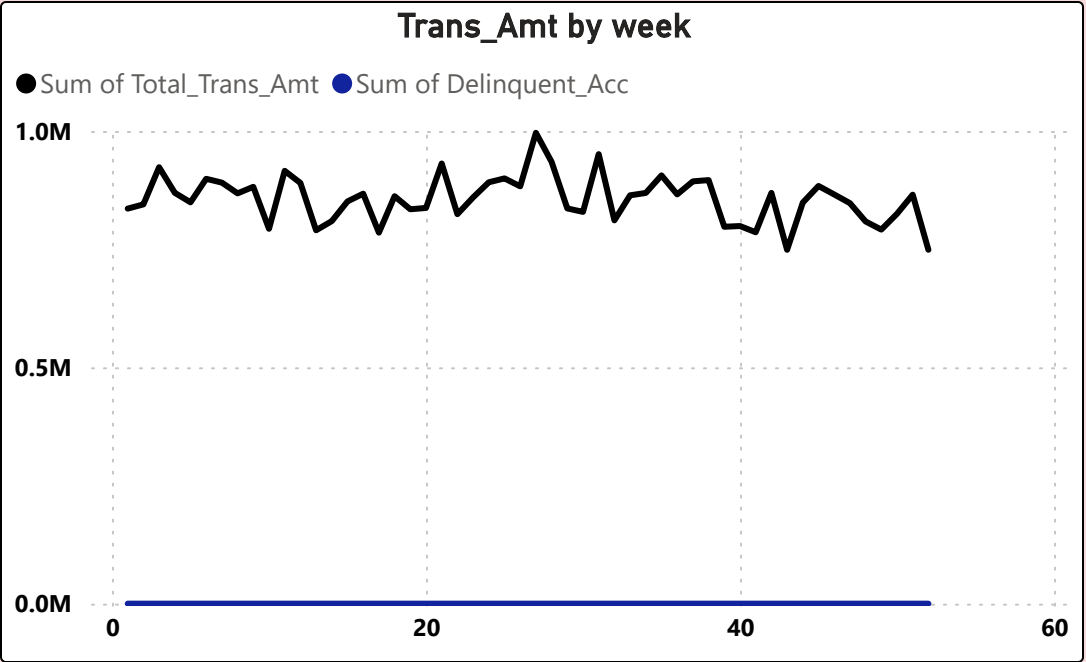


WEEK_NUM2	CURRENT_WEEK_REVENUE	PREV_WEEK_REVENUE	wow_revenue
52	933134	1070439	-12.8%
51	1070439	1026549	4.3%
50	1026549	980152	4.7%
49	980152	1008777	-2.8%
48	1008777	1047120	-3.7%
47	1047120	1078915	-2.9%
46	1078915	1094927	-1.5%
45	1094927	1063063	3.0%
44	1063063	934631	13.7%
43	934631	1080205	-13.5%



Activation_30_Days	%GT Count of Activation_30_Days	Count of Activation_30_Days
0	42.53%	1
1	57.47%	1
Total	100.00%	2

Delinquent_Acc	%GT Count of Delinquent_Acc
0	93.93%
1	6.07%
Total	100.00%

# CREDIT CARD TRANSACTION REPORT

Total\_revenue

55M

Transaction\_amt

45M

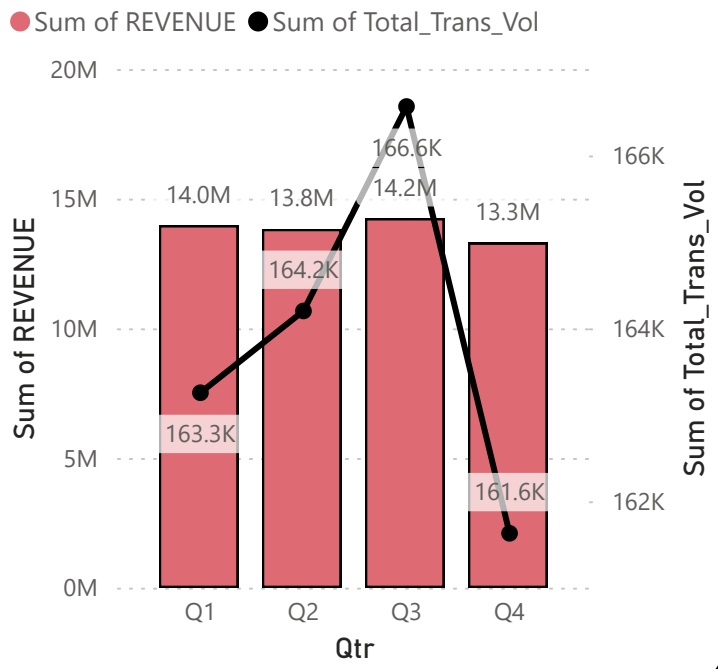
Transaction\_vol

656K

Intrest\_earned

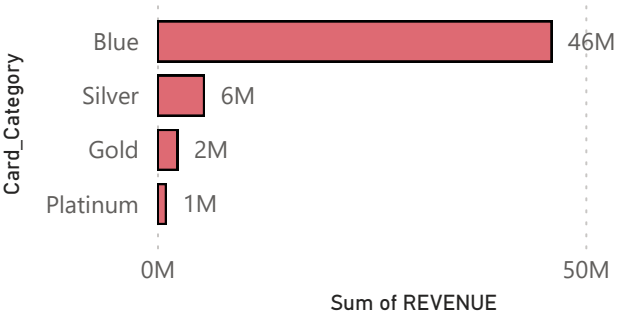
8M

REVENUE and Total\_TRANSACTION\_COUNT

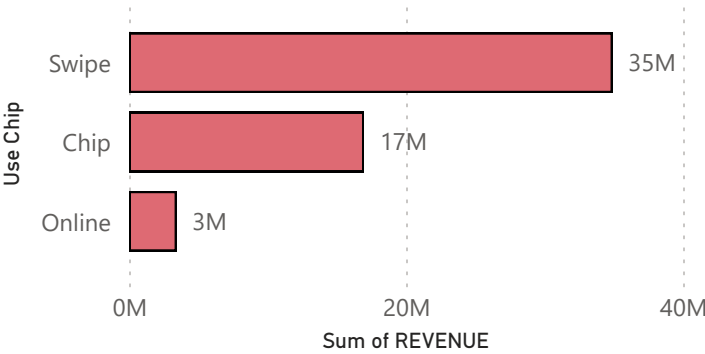


Card_Category	Sum of REVENUE	Sum of Total_Trans_Amt	Sum of Interest_Earned
Blue	46139398	36957875	6495888
Silver	5586332	4586746	812081
Gold	2454072	2024078	373784
Platinum	1135608	953314	161629
Total	55315410	44522013	7843382

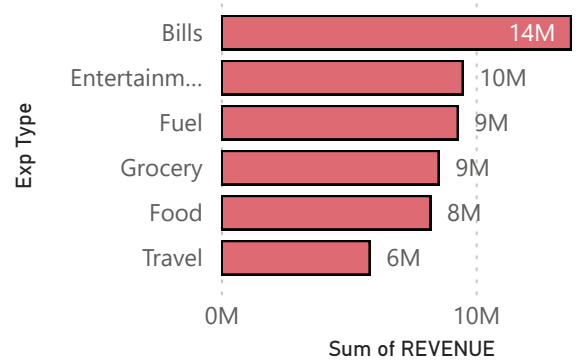
REVENUE by EDUCATION



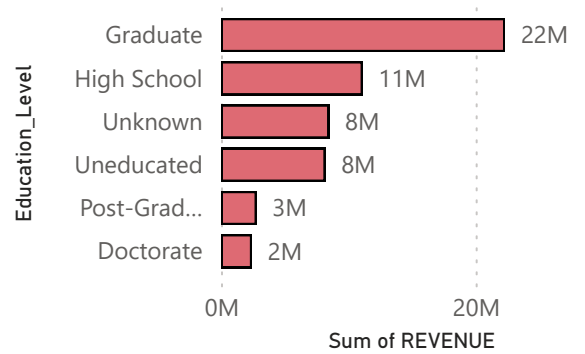
REVENUE by CHIP



REVENUE by Exp Type

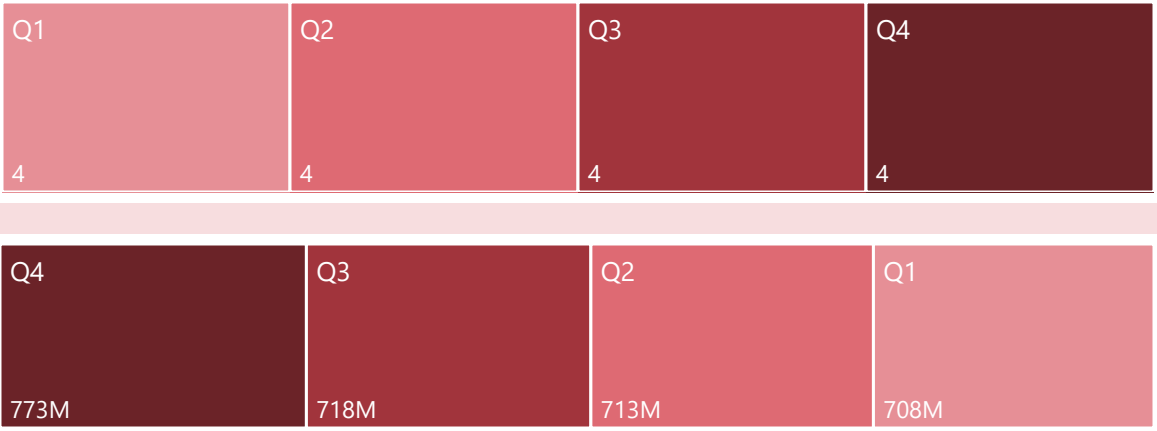


REVENUE by EDUCATION



Week\_Start\_Date

All



# CREDIT CARD CUSTOMER REPORT

Total\_revenue

1M

Income

11M

Intrest\_earned

143K

cust\_satisfaction

409

Week\_Start\_D...

01 January 2023

Customer_Job	Sum of Income	Sum of REVENUE	Sum of Interest_Earned
Blue-collar	1838125	173166	22842
Businessman	3598724	338508	47164
Govt	1696902	153865	22395
Retirees	706550	71727	9430
Total	10535247	1035629	143427

