

SALES ANALYSIS | AMAZON PRODUCTS



FILTER

Product C...
All

Qtr
All

\$2.18M

YTD Sales

\$811.09K

QTD Sales


27.75K

YTD Products Sold

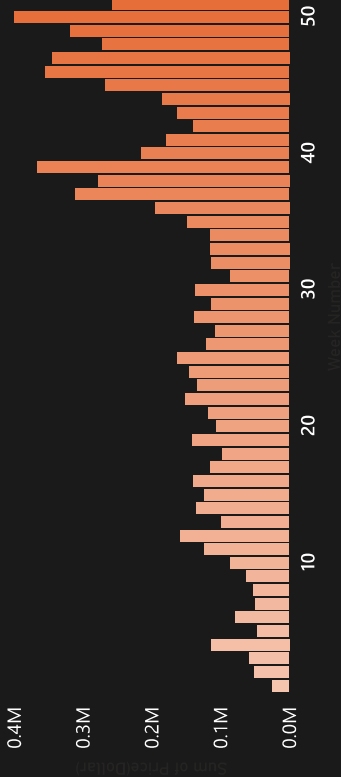
19.42M

YTD Reviews

Sales by Month



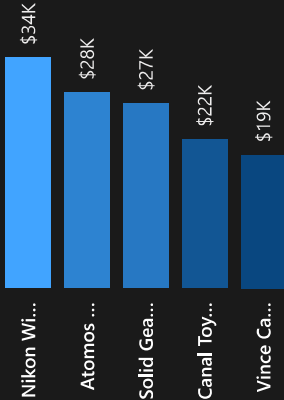
Sales by Week



Sales by product category

Product Category	%CT	YTD Sales	QTD Sales	YTD Sales
Camera	22.62%	\$1,88,381		\$4,92,521.00
Car Accessories	10.90%	\$91,359		\$2,37,290.00
Men Clothes	16.42%	\$1,36,700		\$3,57,644.00
Men Shoes	43.18%	\$3,25,090		\$9,40,266.00
Mobile & Accessories	1.80%	\$39,178		\$39,178.00
Total	100.00%	\$8,11,090		\$21,77,738.00

Top 5 Products by YTD sales



Top 5 Products by YTD reviews

