

# Credit Card Transaction Report

week\_start\_date

All

Q4

Q3

Q2

Q1

Revenue

14M

Total interest

1.96M

Total Transaction  
count

163K

Total Transaction  
Amount

11M

Silver

Blue

Gold

Platin...

HIGH inc...

LOW inc...

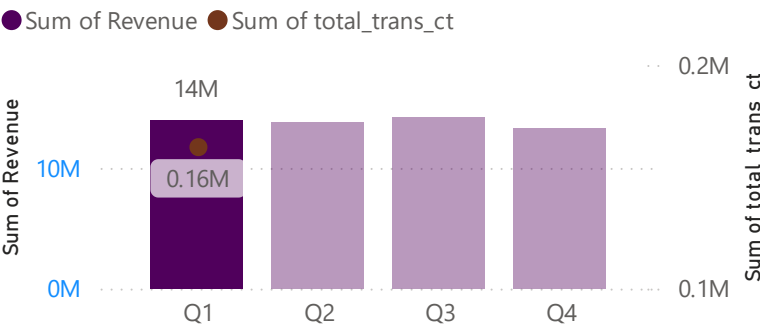
MED inc...

F

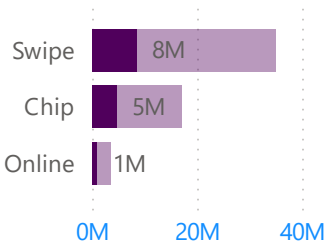
M

card_category	Sum of Revenue	Sum of total_trans_amt	Sum of interest_earned
Blue	11541522	9256996	16,05,061.13
Gold	682718	561268	1,06,244.79
Platinum	362431	301837	53,933.91
Silver	1377692	1130487	1,98,784.94
<b>Total</b>	<b>13964363</b>	<b>11250588</b>	<b>19,64,024.77</b>

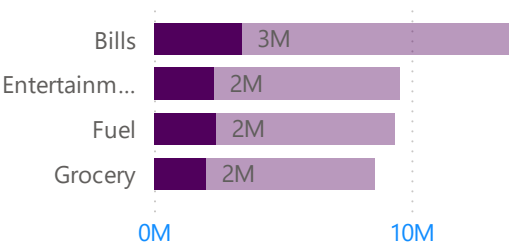
## Revenue and Total Transaction Count by QTR



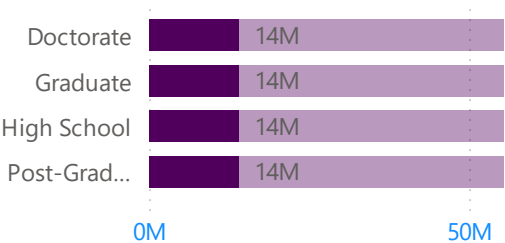
## Revenue by Use Chip



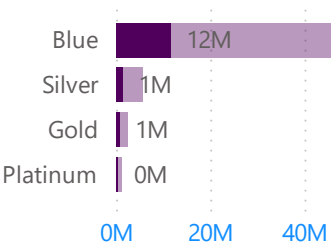
## Revenue by Expenditure Type



## Revenue by Education Level



## Revenue by Card Category



## Revenue by Expenditure Type

