

ANALYSIS OF SUPERSTORE DATASET


Year

- ☐ 2014
- ☐ 2015
- ☐ 2016
- ☐ 2017

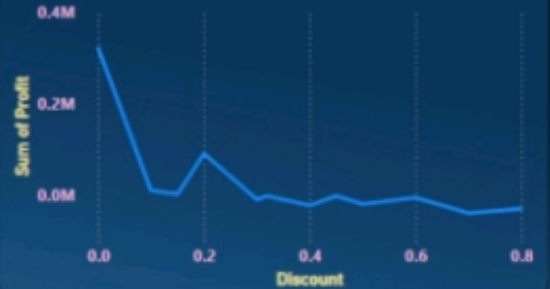
Segment

- ☐ Consumer
- ☐ Corporate
- ☐ Home Office

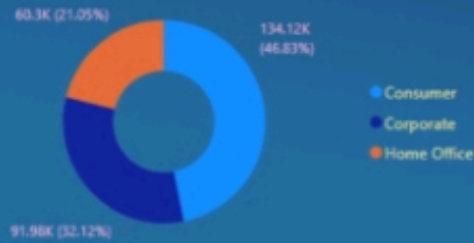
Profit by Region




Profit by Discount



Profit by Segment



Profit and Sales by State



Sales and Profit by Sub-Category

Sum of Sales Sum of Profit



Sum of Sales and Sum of Profit by Category

Sum of Sales Sum of Profit

