

blinkit

India's last minute app

### Filter Panel

Outlet Location Type

All

Outlet Size

All

Item Type

All

\$1.20M

TOTAL SALES



\$141

AVG SALES



8525

NO OF ITEMS



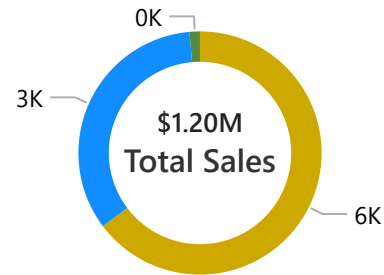
3.9

AVG RATING




#### No. of Items by Frozen Foods

Low Fat regularular regular

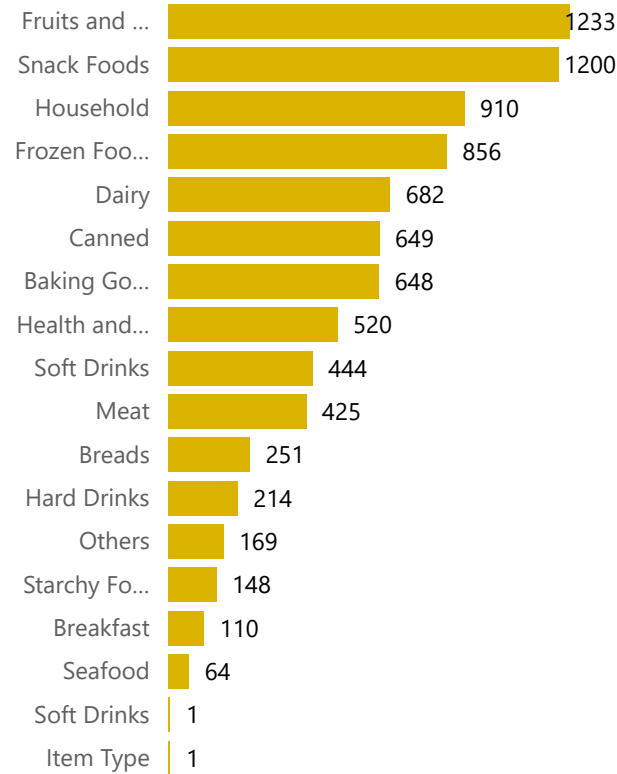


#### Frozen food by Outlet Location Type and Frozen Foods

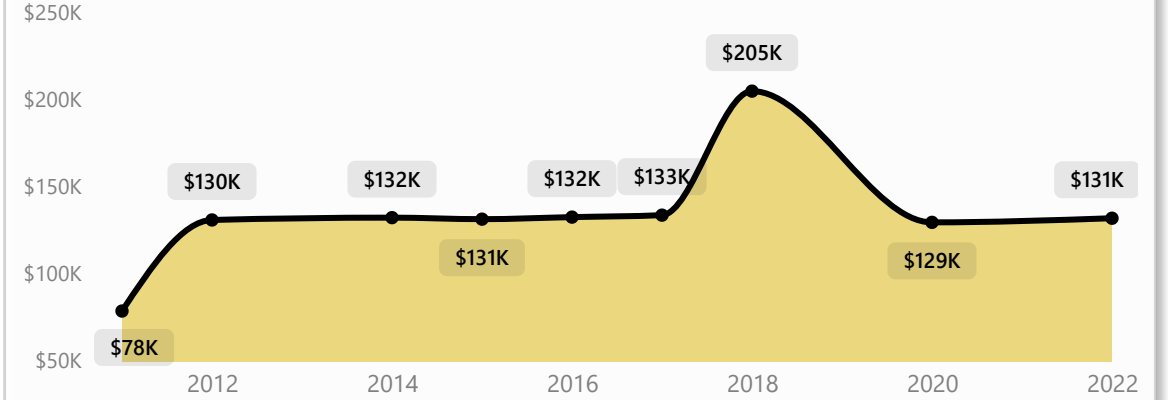
Frozen Foods Low Fat



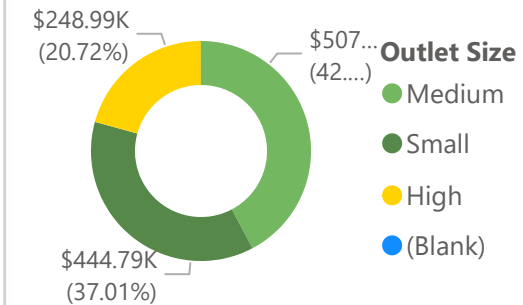
#### Item Type



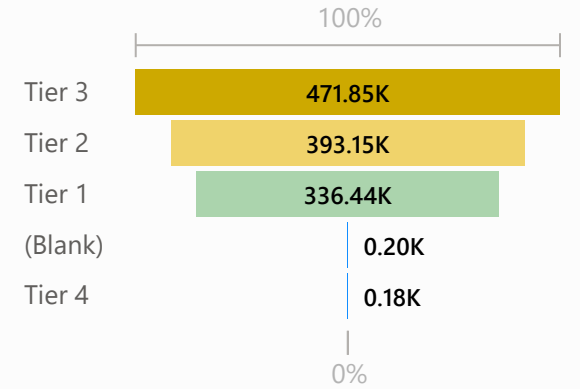
#### Outlet Establishment



#### OUTLET SIZE



#### OUTLET LOCATION



#### OUTLET TYPE

Outlet Type	Total Sales	No. of Items	Avg Sales	Avg Rating	Item Visibility
Supermarket Type1	\$787.69K	5578	\$141	4	0.06
Grocery Store	\$151.94K	1083	\$140	4	0.10
Supermarket Type3	\$130.71K	935	\$140	4	0.06
Supermarket Type2	\$131.48K	928	\$142	4	0.06
Outlet Type		1			