







RITA ONYINYE EZE

Data Analyst

Profile

An intelligent and creative lady with massive experience in database management and Possessing strong analytical, detail-oriented skill, interpreting and analyzing data to drive successful business solutions. Proficient in statistical analysis, data visualization, and good at identifying trends, and providing actionable insights to improve business performance, I am disciplined, self-motivated, hard-working data analyst, always ready to embrace new systems and ideas. Drive joy in performing my assigned task accurately, Never give up on achieving the best result.

CONTACT

-  +37254143694
-  ezeritao65@gmail.com
-  github.com/Rixsuperb
-  Limi 1B Tallinn Estonia, 10621

Education

Bachelor of Business Administration

Euroakadeemia University Estonia

Feb 2017 - Mar 2020

Data Science

Xaltius Adroit Academy Singapore

Sept 2023 - May 2024

Expertise

- Data Cleaning
- Data analysis
- Data Exploratory: Python, Excel, DAX, Power Query, SQL
- Forecasting Model: Excel, ARIMA, SARIMA
- Competent Excel skill & Excel VBA
- Data Warehouse Design Principles: Data Modeling
- SQL Queries, TSQL, SQL tools
- Data Visualization using Power BI.
- Statistical tools.
- Power BI Architectures
- A/B Testing
- Project Management

Language

- English (fluent)
- Estonia (basic)

Work Experience

Swappie (Eippa WSOoperation) Estonia

April 2022 - present

Quality Control Expert

- Grading and analyzing the quality of products imported from our suppliers to ensure that they meet the standard.
- Setting the prices according to the our grading standard and carrying out random sampling to maintain good quality of our products

Xaltius Tech

2024 - 28 May 2024

Business Analyst Intern

- ETL process- Data preparation process for the business datasets, ensure consistency and data integrity.
- Using SQL to extract. Manipulate data from the database and monitor performance that led to 20% data error reduction.
- Data Warehouse design approach to build and maintain the highly optimized data model.
- Reporting using Power BI and visualize the key performance indicators (KPIs).
- Forecast and carried out quick pricing analysis that improved client value to 15%
- Exploratory- identifying patterns and predicting client's behavior towards some products with Python Scikit-learn package.

References

Sanket Shikhar
Head of Business Operations
Xaltius Tech
Phone: +65 8303 9150
Email:
sanketshikhar@xaltius.tech

Certifications

- Data Science
- Business Administration
- GLSS-GoleanSixSigma
- Business Intelligent Analyst