

CREDIT CARD CUSTOMER REPORT

Week_Start_Date

All

Avg_Client_Num by Qtr

Q4

Q3

Q2

Q1

Total_Revenue

55.3M

Total_Income

575.9M

Total_Interest

7.84M

Avg_Cust_S_S

3.19

Total_Rev by Gender

M

30.22M

F

25.09M

Avg_Client_Num by Card_Category

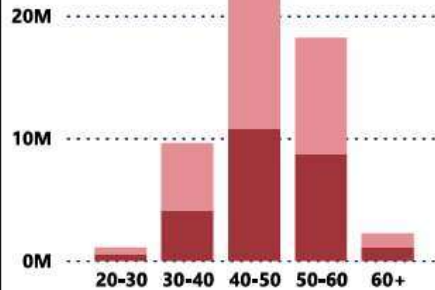
Silver

Blue

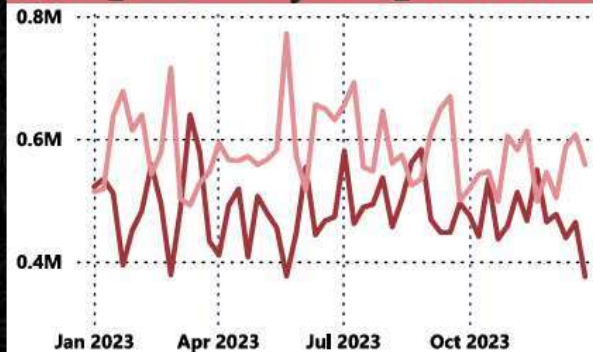
Gold

Platin...

Age_Grp VS Revenue



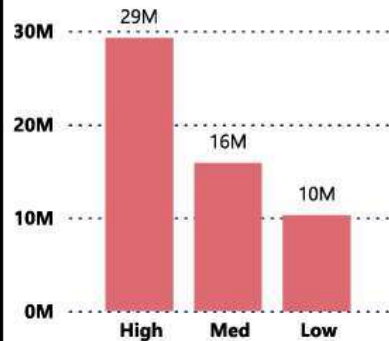
Total_Revenue by Start_Dt & Gender



Customer_Job	Sum of Revenue	Sum of Interest_Earned	Sum of Income
--------------	----------------	------------------------	---------------

Blue-collar	6904278.57	9,52,800.57	72262158
Businessman	17387832.31	25,39,390.31	186959919
Govt	8111701.37	11,60,016.37	88773989
Retirees	4535184.24	6,30,359.24	48675030
Selfemployeed	8261757.81	11,19,741.81	75313288
White-collar	10114655.93	14,41,073.93	103930055
Total	55315410.23	78,43,382.23	575914439

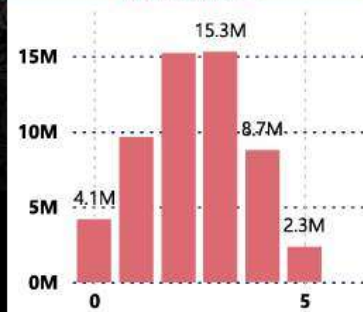
Income_Grp VS Reve...



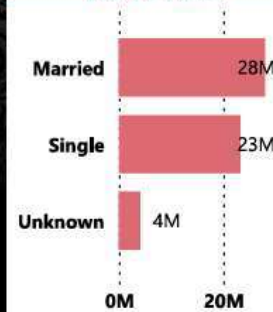
Top 5 States VS Revenue



Depend_Count VS Revenue



Marital_St VS Revenue



Edu_Level VS Revenue

