

Sales Dashboard

Qtr 1

Qtr 2

Qtr 3

Qtr 4

All



438K

Sum of Amount

37K

Sum of Profit

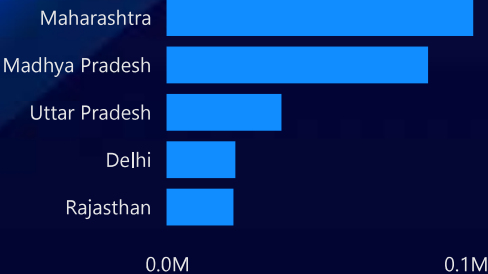
5615

Sum of Quantity

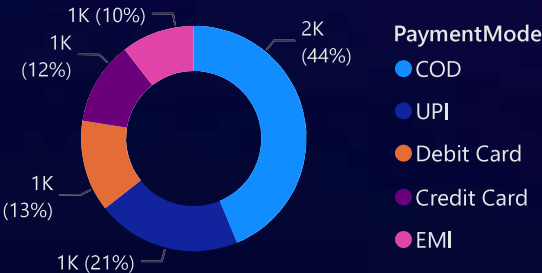
121K

Sum of Avg_Order_Val

Top States



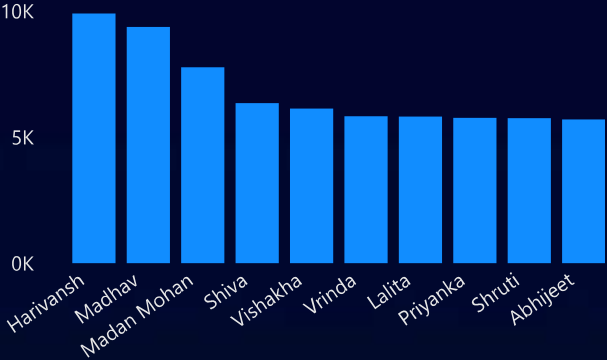
Quantity by Payment Mode



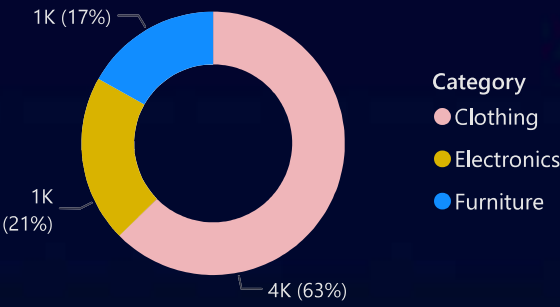
Profit by Month



Top Customers



Quantity by Category



Profit by Sub-Category

