

Total employee
500

Male
295

Female
205

Leavers
47

Diversity and Inclusion



Department

All

Job Level


All

Age group

All

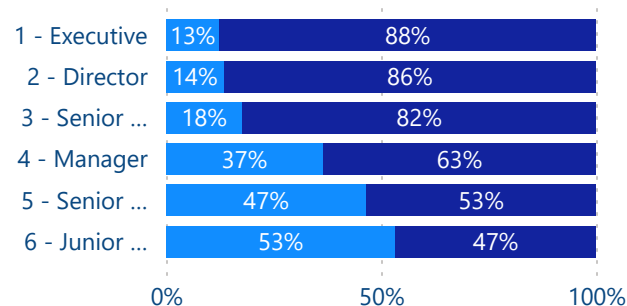
Region Group

All




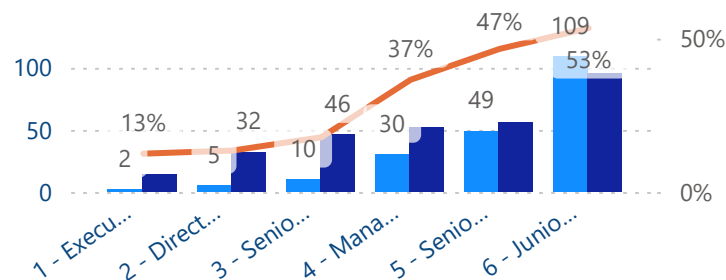
Hiring

Gender ● Female ● Male



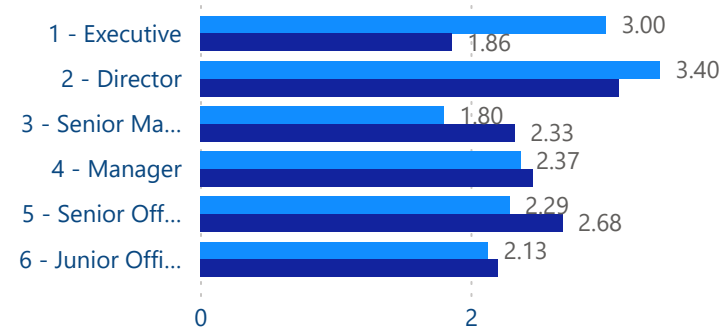
41.0% of hires were female
59.0% of hires were male

Gender ● Female ● Male ● % female


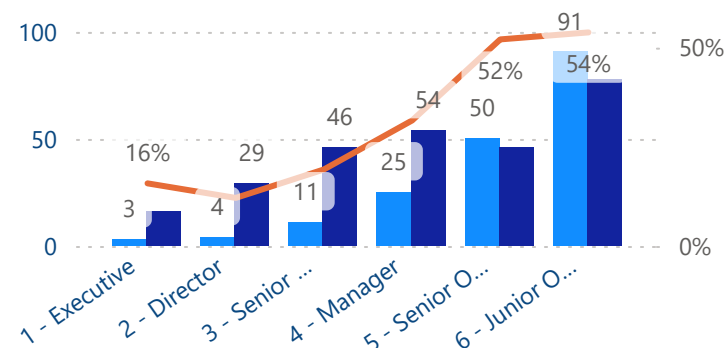


Promotion (this year)

Gender ● Female ● Male

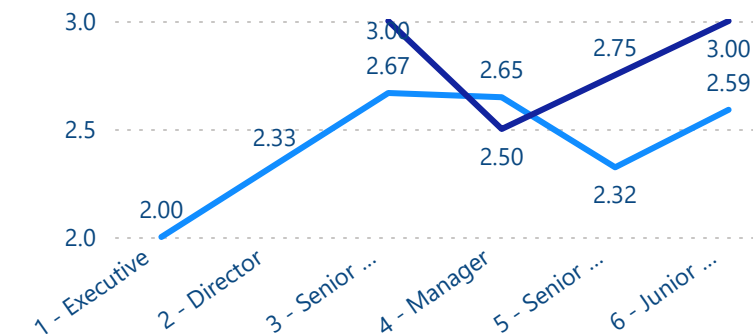


Gender ● Female ● Male ● % female

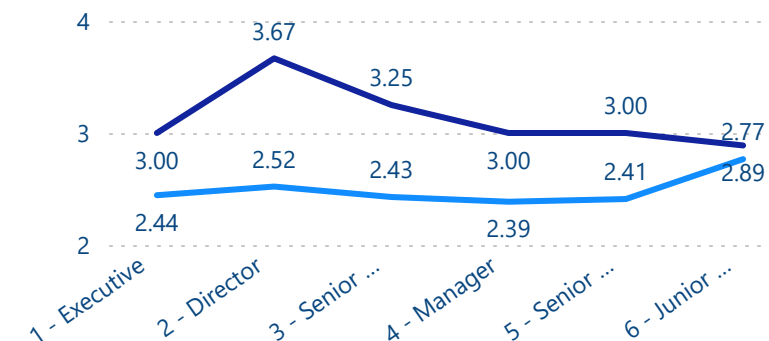


Turnover rate

FY20 leaver? ● No ● Yes



FY20 leaver? ● No ● Yes





Diversity and Inclusion



Department



All



Job Level



All



Age group



All



Region Group

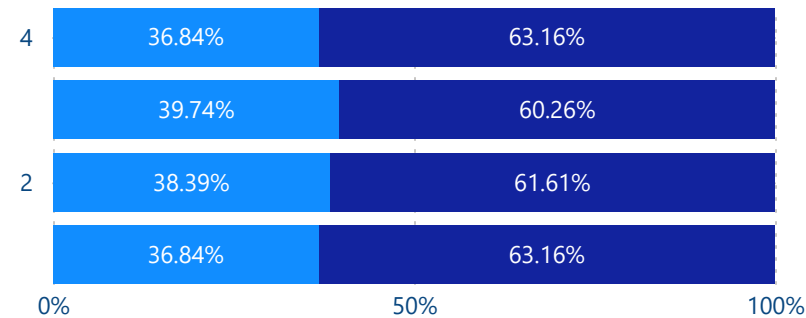


All



Performance rating

Gender ● Female ● Male




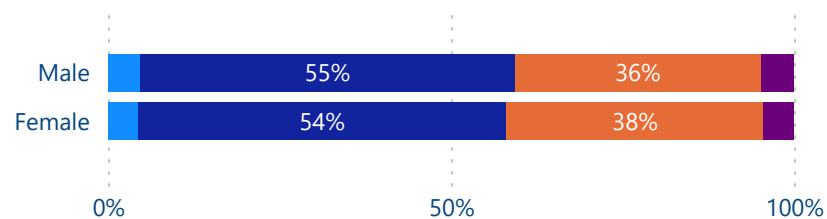
2.41

Avg men rating

2.42

Avg female rating

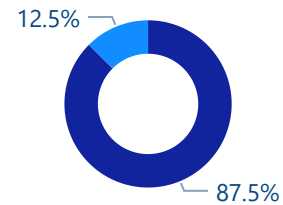
FY20 Performan... ● 1 ● 2 ● 3 ● 4



Executive gender balance

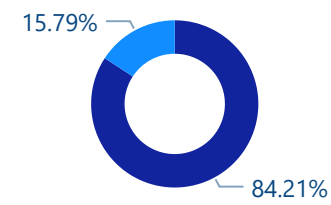
Executive Split (Fy20)

Gender ● Male ● Female



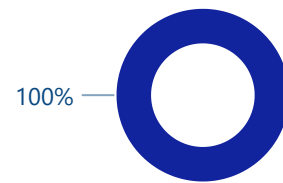
Executive Split (Fy21)

Gender ● Male ● Female



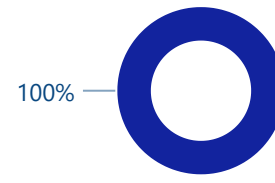
Executive Hires (Fy20)

Gender ● Male



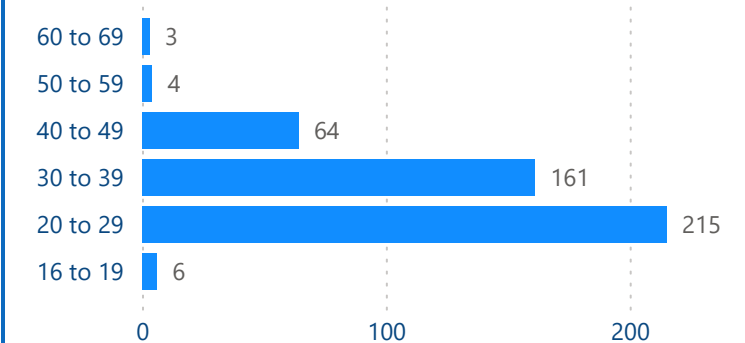
Promotion to Executive (Fy20)

Gender ● Male



Age group

Employee by Age group



Age group ● 16 to 19 ● 20 to 29 ● 30 to 39 ● 40 to 49 ▶

