

Diversity and Inclusion

Department

All

Age group

All

Region Level

All

Job Level

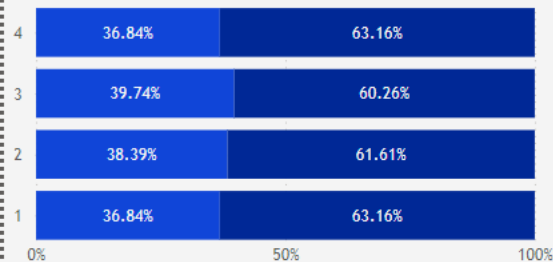
All

Performance Rating

Executive Gender Balance

Age Group

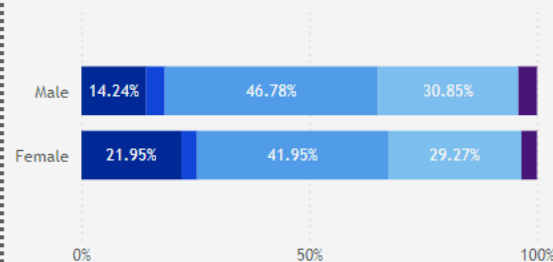
Gender ● Female ● Male



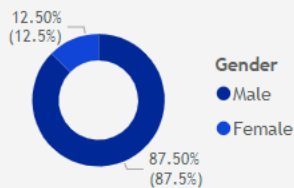
2.42
Avg Female Rating

2.41
Avg Men Rating

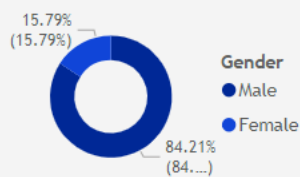
FY20 Performance... ● (Blank) ● 1 ● 2 ● 3 ● 4



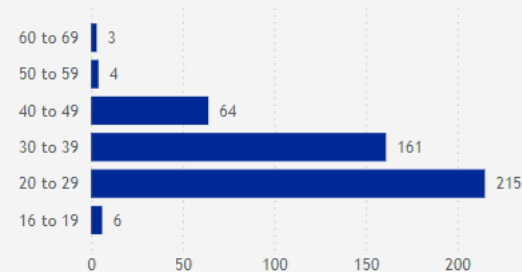
Executive Split by FY 20



Executive Split by FY 21



Employee by Age Group (End FY 20)



Promotion to Executive FY 20



Executive Hires FY 20



Age group ● 16 to 19 ● 20 to 29 ● 30 to 39 ● 40 to 49

