

COFFE SHOP SALES



\$6,98,812.33
TOTAL SALES

149116
TOTAL FOOTFALL

4.69
AVG BILL/PERSON

1.44
AVG ORDER/PERSON

Month Name



January

February

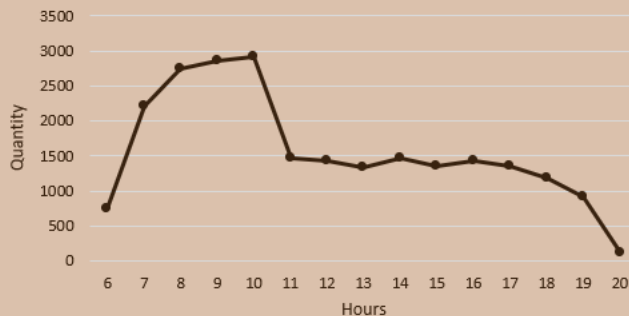
March

April

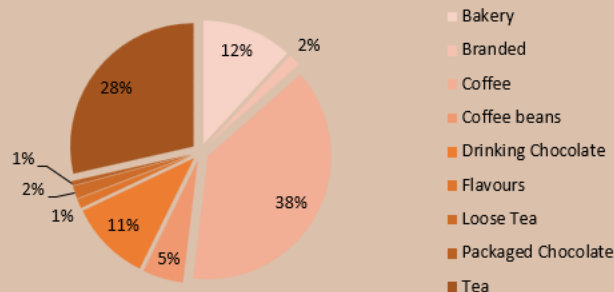
May

June

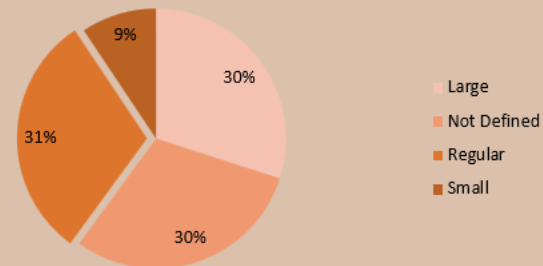
Quantity Ordered Based on Hours



Categories % Distribution based on Sales



% Size Distributions based on Orders



Day Name



Sunday

Monday

Tuesday


Wednesday

Thursday

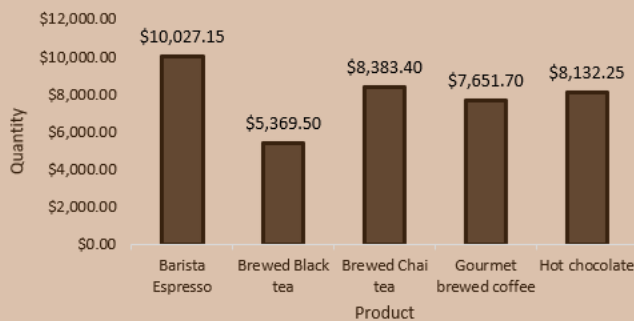
Friday

Saturday

Footfall and Sales over various Store Locations



Top 5 Products based on Sales



Orders on Weekdays

