

FILTER PANEL

Outlet Location ...

All

Outlet Size

All

Item Type

All

\$1.2M
TOTAL SALES



\$141
AVG SALES



8523
NO OF ITEMS

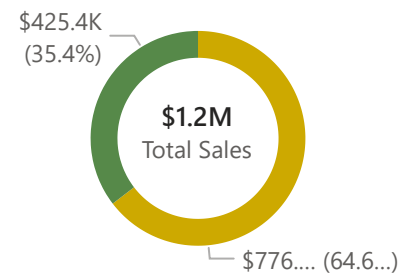


3.9
AVG RATING



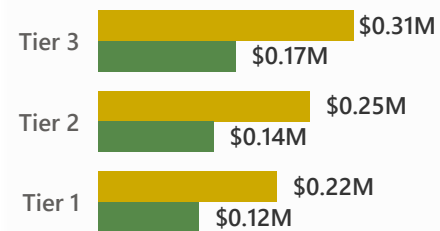
Fat Content

Low Fat Regular



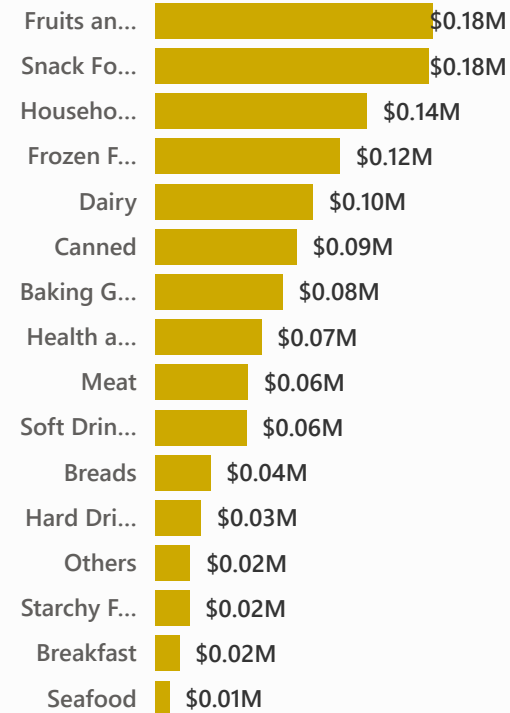
FAT BY OUTLET

Low Fat Regular

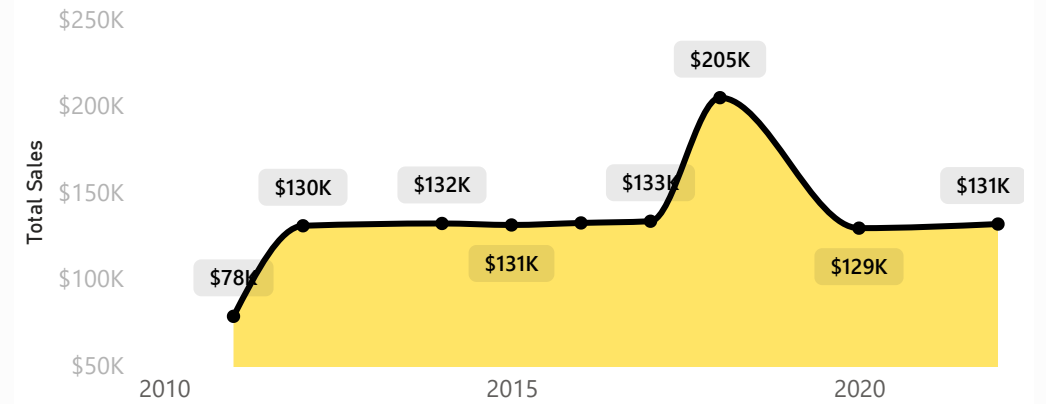


ITEM TYPE

Item Type

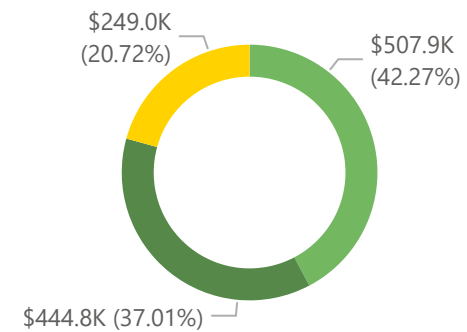


OUTLET ESTABLISHMENT

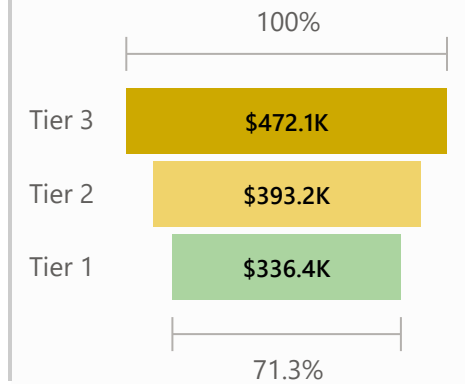


OUTLET SIZE

Medium Small High



OUTLET LOCATION



OUTLET TYPE

Outlet Type	Total Sales	No Of Items	Avg Sales	Avg Rating	Item Visibility
Grocery Store	\$151.9K	1083	\$140	4	0.10
Supermarket Type1	\$787.5K	5577	\$141	4	0.06
Supermarket Type2	\$131.5K	928	\$142	4	0.06
Supermarket Type3	\$130.7K	935	\$140	4	0.06