



Home

Best/Worst



Rush Day and Time

Days

Orders are highest on **Thursday** and **Friday**.

Month

Maximum orders are from **May** and **July**.

Pizza Sales Report

Category

Classic category contributes **maximum** to sales and order.

Size

Large Size pizza contributes to maximum sales.



Total Revenue

\$817.86K



Avg Order Value

\$38.31




Total Pizza Sold

49.57K



Total Order

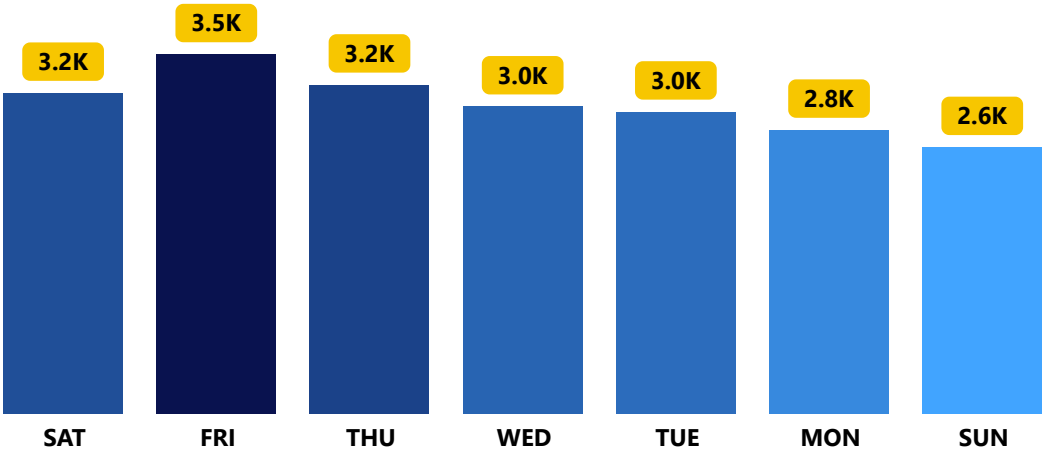
21.35K



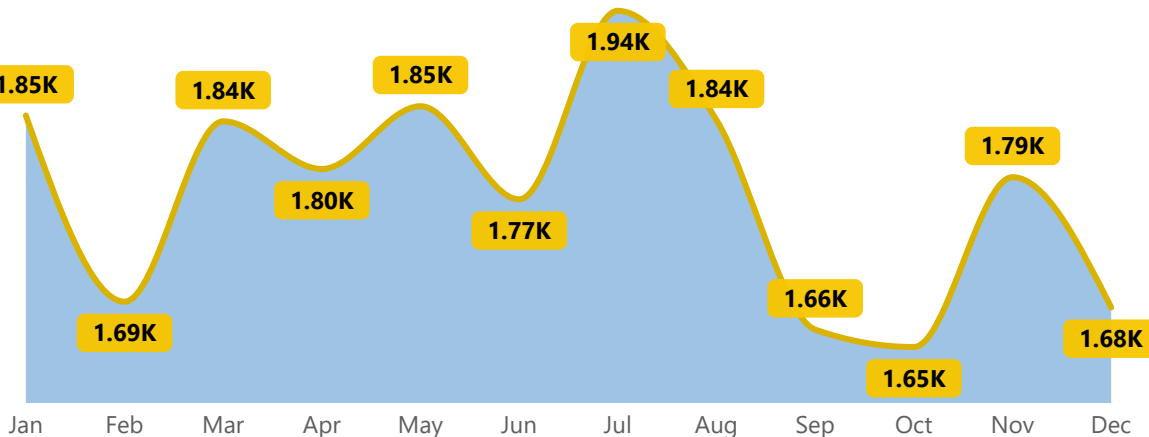
Avg Pizza Sold Per Order

2.32

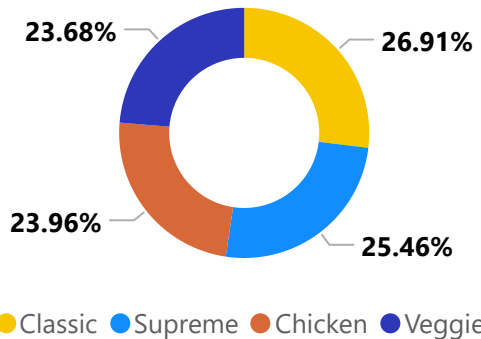
Orders by Day



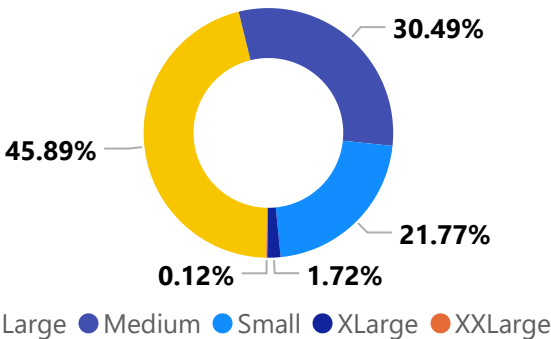
Orders by Month




Revenue by Pizza Category



Revenue by Pizza Size



Pizza Sold by Pizza Category





Home

Best/Worst



Rush Day and Time

Days

Orders are highest on **Thursday** and **Friday**.

Month

Maximum orders are from **May** and **July**.

Pizza Sales Report

Category

Classic category contributes **maximum** to sales and order.

Size

Large Size pizza contributes to maximum sales.



Total Revenue

\$817.86K



Avg Order Value

\$38.31




Total Pizza Sold

49.57K



Total Order

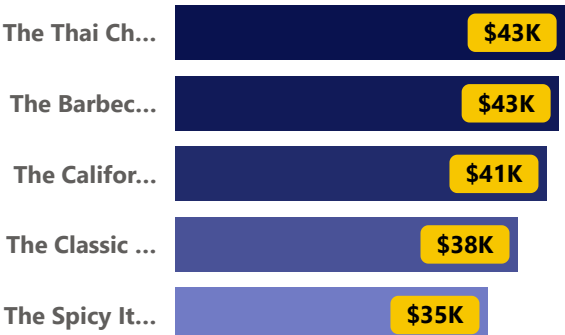
21.35K



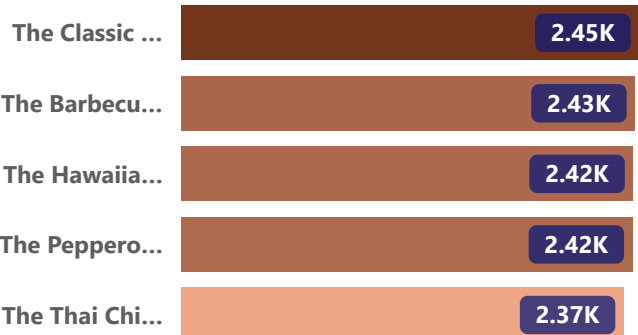
Avg Pizza Sold Per Order

2.32

Top 5 Pizza By Revenue



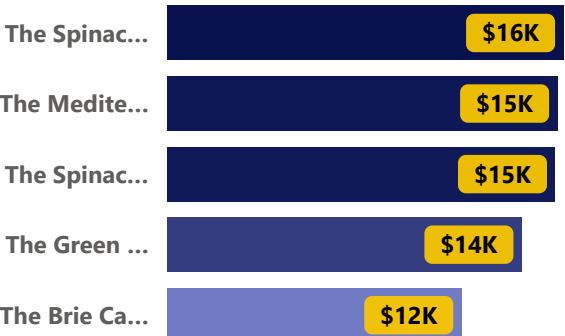
Top 5 Pizza By Quantity




Top 5 Pizza By Order



Bottom 5 Pizza By Revenue



Bottom 5 Pizza By Quantity



Bottom 5 Pizza By Order

