

STATE: All

- ☐ (Blank)
☐ Alabama
☐ Arizona
☐ Arkansas
☐ California
☐ Colorado
☐ Connecticut
☐ Delaware
☐ District of Columbia
☐ Florida
☐ Georgia
☐ Idaho
☐ Illinois
☐ Indiana
☐ Iowa
☐ Kansas
☐ Kentucky
☐ Louisiana
☐ Maine
☐ Maryland
☐ Massachusetts
☐ Michigan
☐ Minnesota
☐ Mississippi

AMAZON STORE REPORT

SALES

2.30M

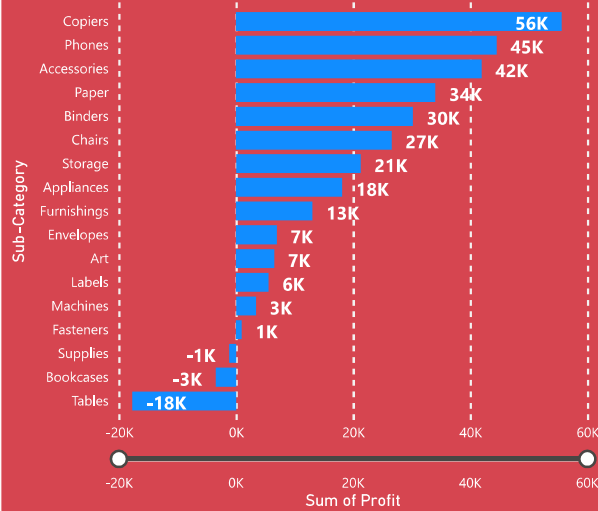
PROFIT

286K

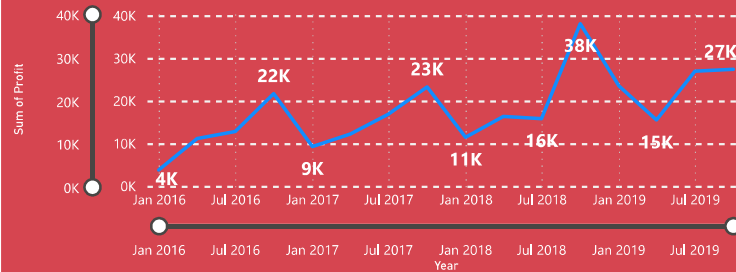
QUANTITY

38K

Sum of Profit by Sub-Category

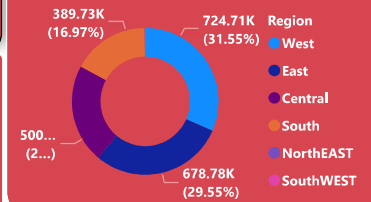


Profit by Year and Quarter

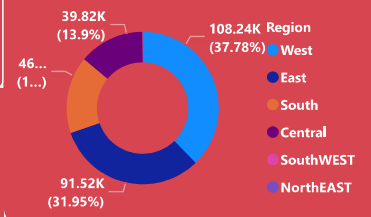


Sub-Category	Central	East	NorthEAST	South	SouthWEST	West	Total
Accessories	33,956.08	45,033.37		27,276.75		61,114.12	167,380.
Appliances	23,513.22	34,188.47		19,525.33	68.81	30,236.34	107,532.
Art	5,765.34	7,485.76		4,655.62	8.56	9,203.51	27,118.
Binders	56,920.74	53,498.00		37,030.34	410.52	55,553.14	203,412.
Bookcases	24,157.18	43,819.33	261.96	10,637.40		36,004.12	114,880.
Chairs	85,230.65	96,260.68	731.94	44,444.51		101,781.33	328,449.
Copiers	37,259.57	53,219.46		9,299.76		49,749.24	149,528.
Envelopes	4,636.87	4,375.87		3,345.56		4,118.10	16,476.
Fasteners	778.03	819.72		503.32		923.22	3,024.
Furnishings	15,254.37	29,071.38	48.86	17,306.68		30,023.87	91,705.
Labels	2,451.47	2,602.93	14.62	2,353.18		5,064.11	12,486.
Machines	26,797.38	66,106.17		53,890.96		42,444.12	189,238.
Paper	17,491.90	20,172.60		14,135.43	15.55	26,663.72	78,479.
Phones	72,403.28	100,614.98		58,304.44	213.48	98,470.87	330,007.
Storage	45,264.23	71,612.58	22.37	35,745.69	721.38	70,477.35	223,843.
Supplies	9,467.37	10,760.12		8,318.93		18,127.12	46,673.
Tables	39,154.97	39,139.81	957.58	42,958.61		84,754.56	206,965.
Total	500,502.66	678,781.24	2,037.33	389,732.51	1,438.30	724,708.83	2,297,200.

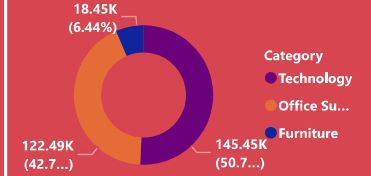
Sales by Region



Profit by Region



Profit by Category



Prep.by: rizwajmi@gmail.com