

# COVID-19 DASHBOARD

Month-Year

Apr-2020

Feb-2020

Jan-2020

>

Date

All

▼

Country/ Region

All

▼

Province/State

All

▼

Distinct Dates

91

## 1.GLOBAL SUMMARY AND MAP



Confirmed Cases

2.56M

Total Deaths

176.98K

Total Recoveries

679.82K

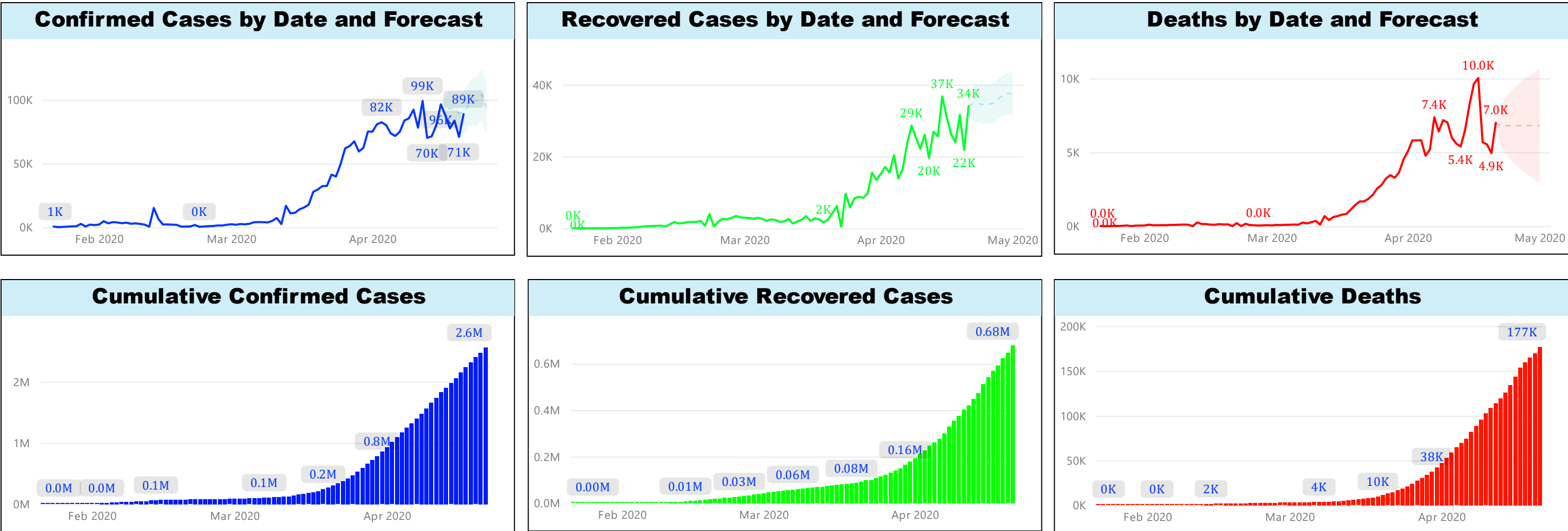
Mortality Rate

6.91%

Recovery Rate

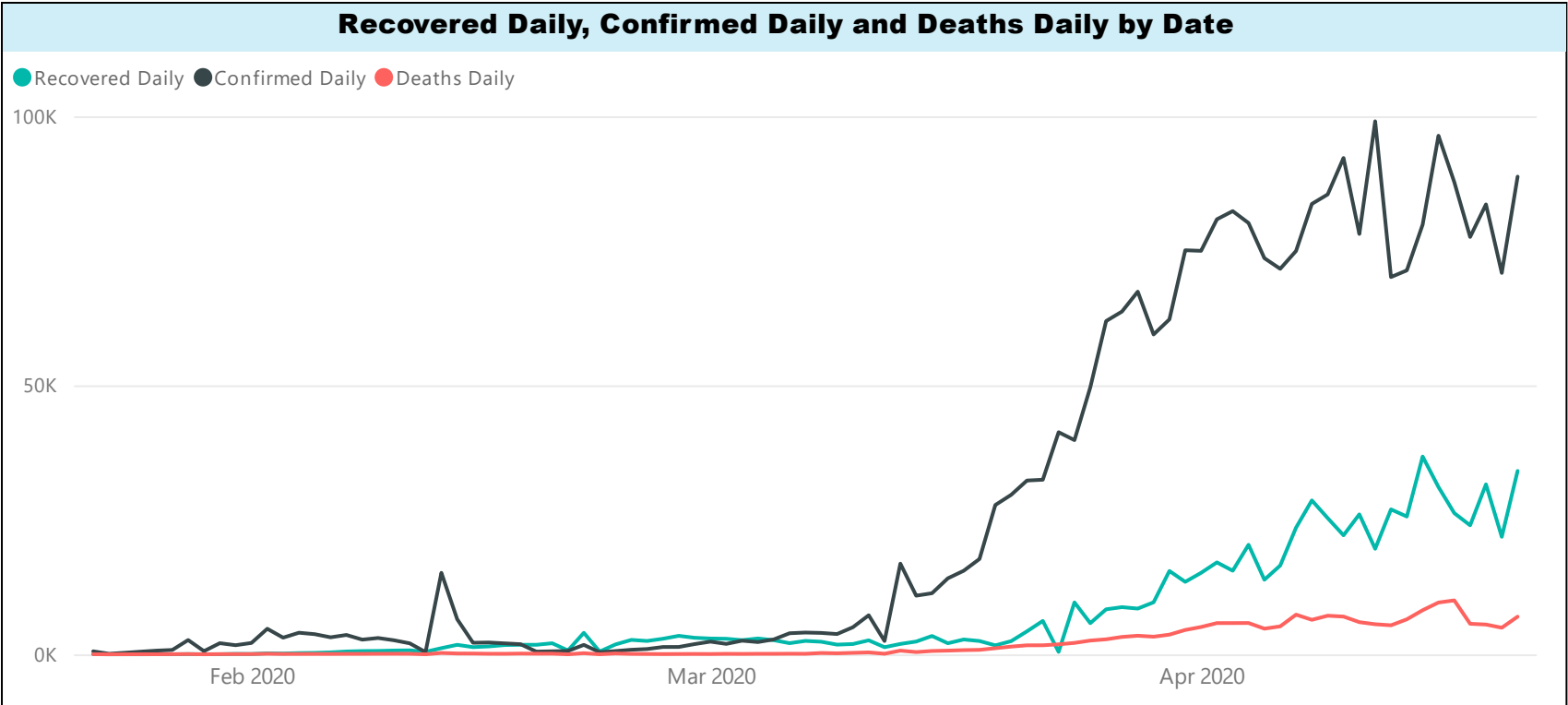
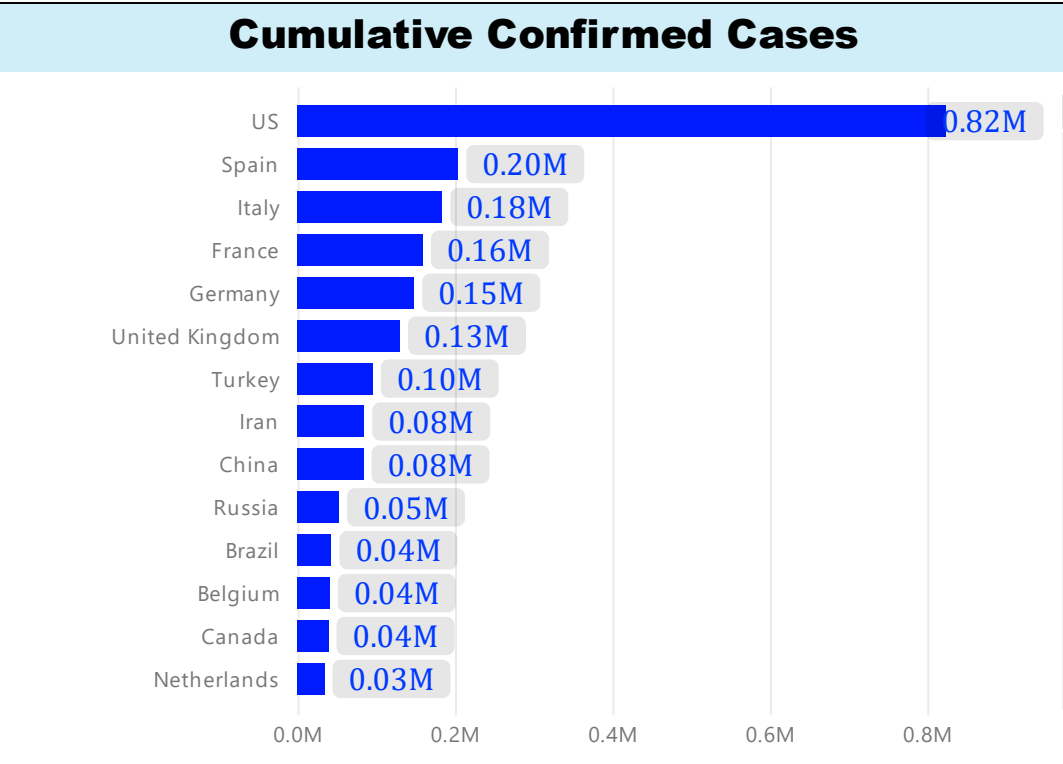
26.54%

## 2.TRENDS AND FORECASTING



## 2.COUNTRY/REGION ANALYTICS

Country/Region Breakdown								
Country/Region	Confirmed Daily	Deaths Daily	Recovered Daily	CFR	RR	Average Confirmed Daily	Average Recoveries Daily	Average Deaths Daily
China	83853.0	4636	77799	5.53%	92.78%	921.46	854.93	50.95
Diamond Princess	712.0	13	644	1.83%	90.45%	7.82	7.08	0.14
Cambodia	122.0	0	110	0.00%	90.16%	1.34	1.21	0.00
Saint Lucia	15.0	0	13	0.00%	86.67%	0.16	0.14	0.00
Mauritania	7.0	1	6	14.29%	85.71%	0.08	0.07	0.01
Brunei	138.0	1	116	0.72%	84.06%	1.52	1.27	0.01
Vietnam	268.0	0	216	0.00%	80.60%	2.95	2.37	0.00
Burundi	5.0	1	4	20.00%	80.00%	0.05	0.04	0.01
Iceland	1778.0	10	1417	0.56%	79.70%	19.54	15.57	0.11
Korea, South	10683.0	237	8213	2.22%	76.88%	117.40	90.25	2.60
Thailand	2811.0	48	2108	1.71%	74.99%	30.89	23.16	0.53
Mauritius	328.0	9	243	2.74%	74.09%	3.60	2.67	0.10
Austria	14873.0	491	10971	3.30%	73.76%	163.44	120.56	5.40
Iran	84802.0	5297	60965	6.25%	71.89%	931.89	669.95	58.21
Central African	14.0	0	10	0.00%	71.43%	0.15	0.11	0.00
Total	2561043.0	176983	679819	6.91%	26.54%	28,143.33	7,470.54	1,944.87



Average Confirmed Cases per Day

28.14K

Average Recoveries per Day

7.47K

Average Deaths per day

1.94K