

FILTER PANEL

Outlet Location Type  
All

Outlet Size  
All

Item Type  
All

\$1.20M

TOTAL SALES



\$141

AVERAGE SALES



8523

NUMBER OF ITEMS



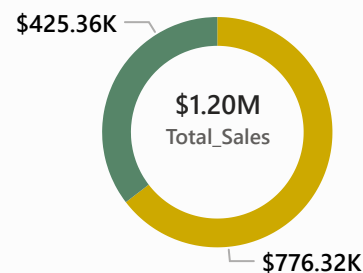
3.9

AVERAGE RATINGS



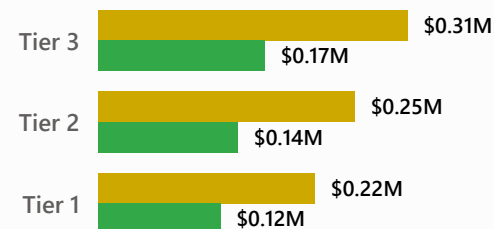
FAT CONTENT

Low Fat Regular

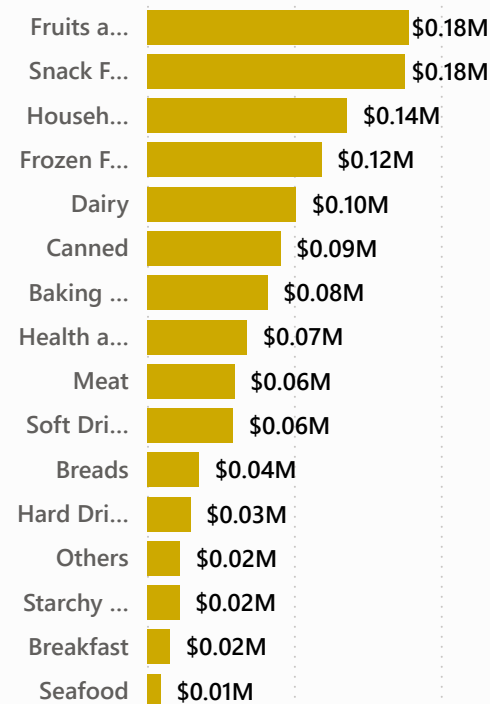


FAT BY OUTLET

Low Fat Regular

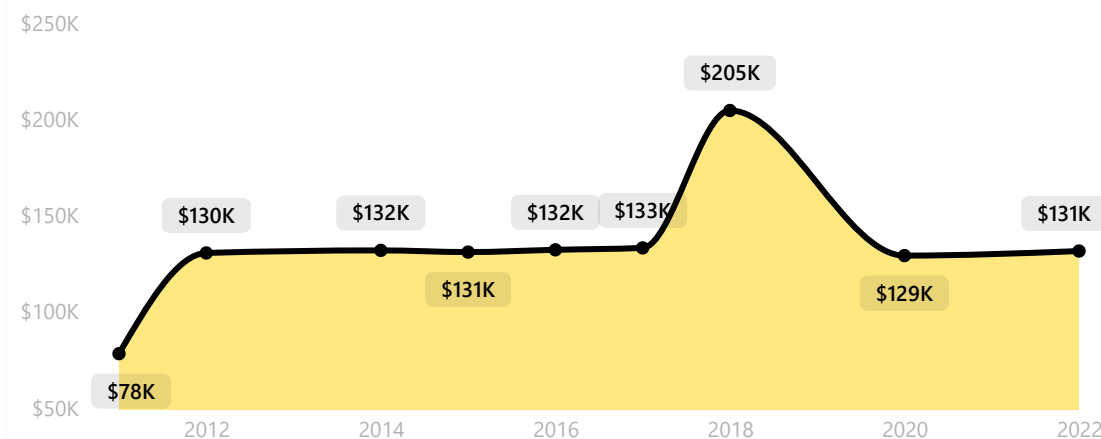


ITEM TYPE



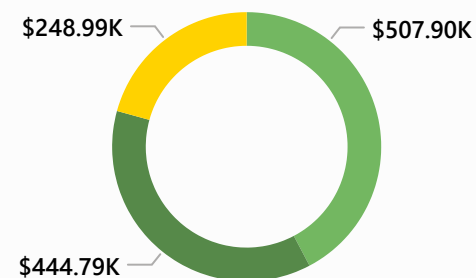
\$0.0M \$0.1M \$0.2M

OUTLET ESTABLISHMENT

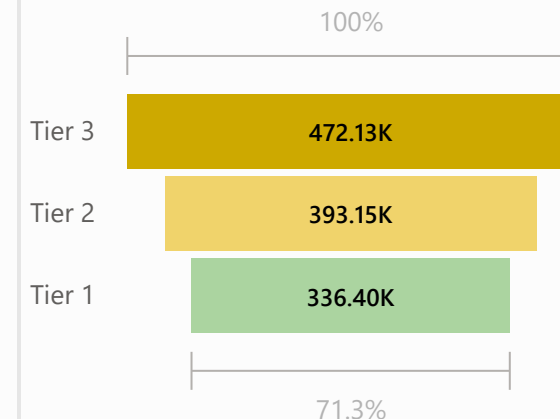


OUTLET SIZE

Medium Small High



OUTLET LOCATION



OUTLET TYPE

Outlet Type	Total_Sales	Number_of_Items	Average_Ratings	Average_Sales	Item Visibility
Grocery Store	\$151.94K	1083	4	\$140	0.10
Supermarket Type1	\$787.55K	5577	4	\$141	0.06
Supermarket Type2	\$131.48K	928	4	\$142	0.06
Supermarket Type3	\$130.71K	935	4	\$140	0.06