

Executive Summary - Finance Report

Year, Month, Year, Month

- ^

■

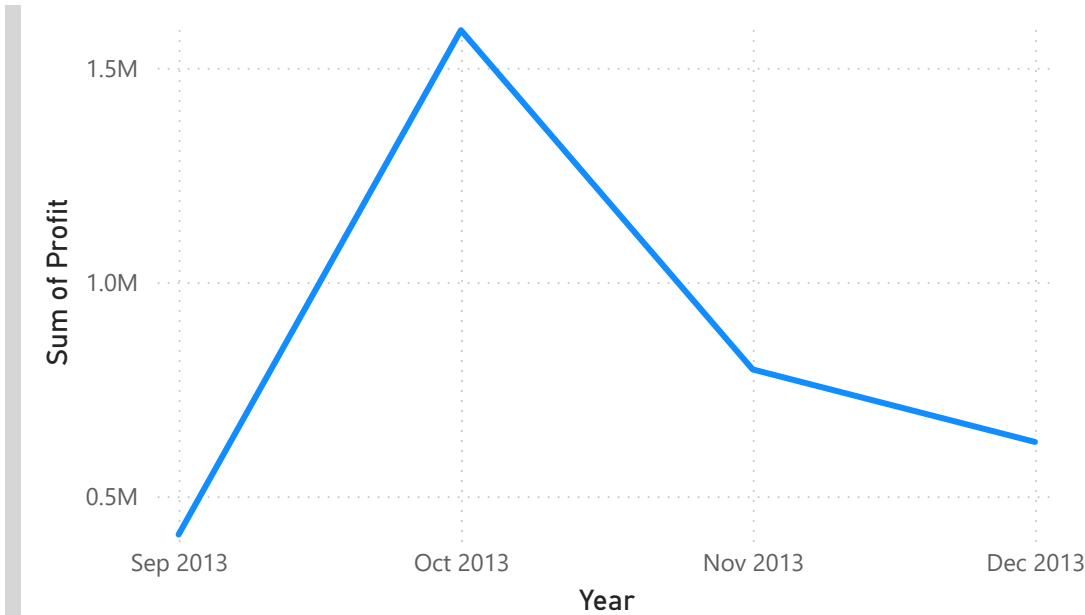
2013
 - January
 - February
 - March
 - April
 - May
 - June
 - July
 - August
 - September
 - October
 - November
 - December

- ^

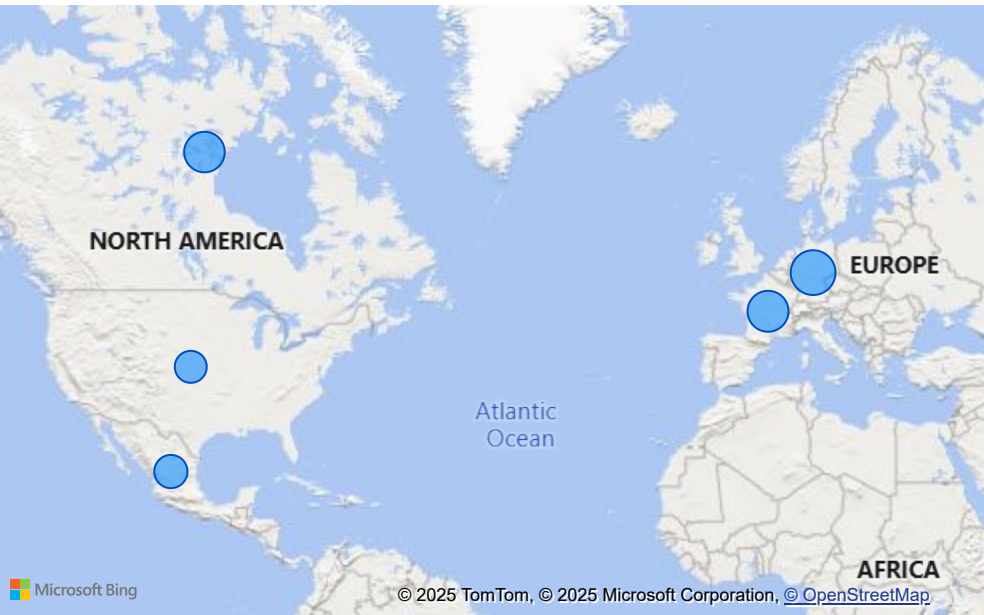
□

2014
 - January
 - February
 - March
 - April
 - May
 - June
 - July
 - August

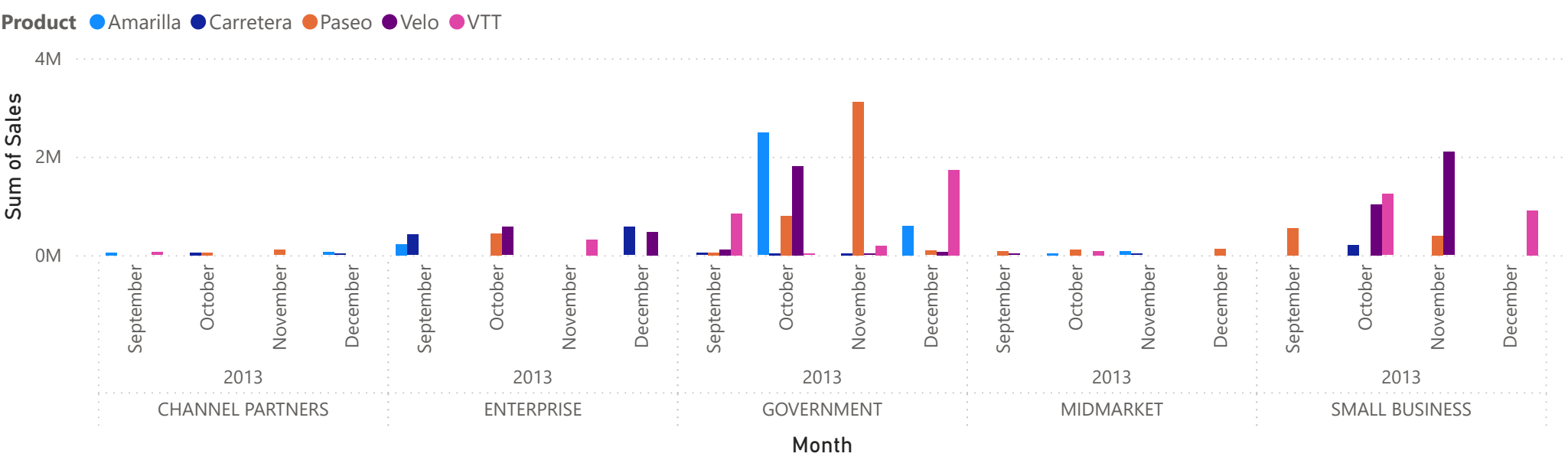
Sum of Profit by Year, Quarter and Month



Sum of Profit by Country



Sum of Sales by Segment, Year, Month and Product



Year, Month, Year, Month



- ^ ☐ 2013
 - ☐ January
 - ☐ February
 - ☐ March
 - ☐ April
 - ☐ May
 - ☐ June
 - ☐ July
 - ☐ August
 - ☐ September
 - ☐ October
 - ☐ November
 - ☐ December

- ^ ☐ 2014
 - ☐ January
 - ☐ February
 - ☐ March
 - ☐ April
 - ☐ May
 - ☐ June
 - ☐ July
 - ☐ August
 - ☐ September
 - ☐ October