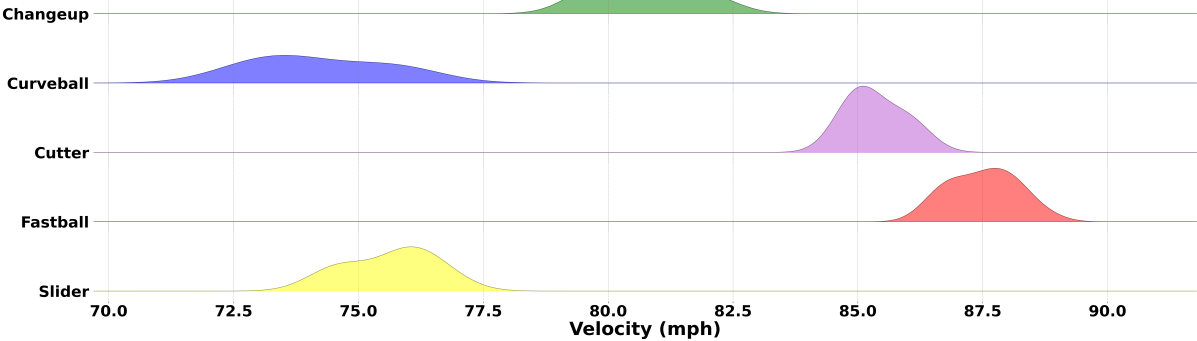


Trackman Pitching Report

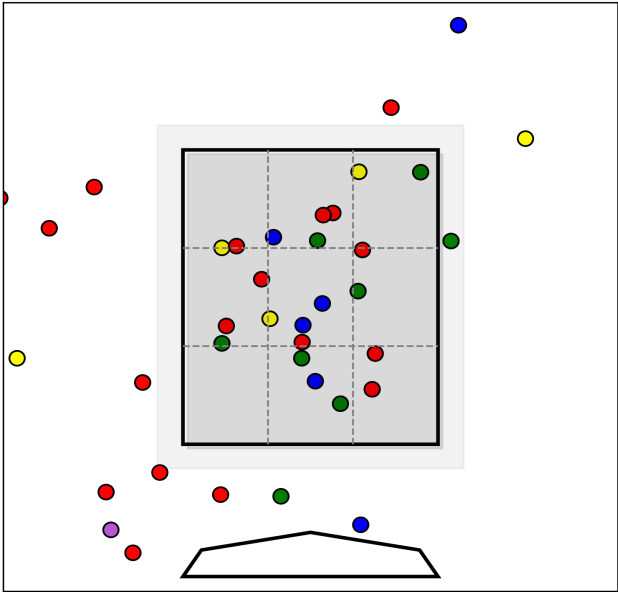
RHP Robbie Dudzinski

Pitch Type	Count	Max Velo	Avg Velo	Spin Rate	Max IVB	Max HB	Avg IVB	Avg HB	Tilt	Extension	VAA
Fastball	20	88.8	87.5	1923.0	14.5	8.1	10.3	4.6	12:45	6.0	-6.5
Changeup	9	82.1	80.7	1318.1	6.9	12.8	4.6	9.1	2:15	5.8	-7.8
Slider	6	76.7	75.6	2253.0	-7.7	-15.6	-3.9	-13.9	8:15	5.7	-7.7
Curveball	6	75.9	74.2	2299.7	-16.7	-12.7	-14.9	-10.3	7:00	5.3	-9.8
Cutter	3	86.0	85.4	2139.6	8.0	-4.9	5.7	-3.4	10:45	5.9	-8.5

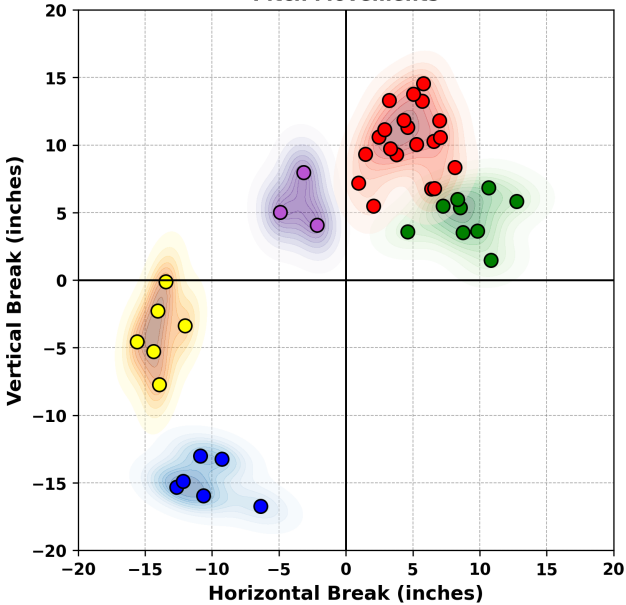
Velocity Consistency



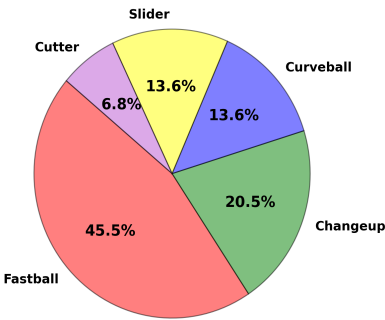
Pitch Locations



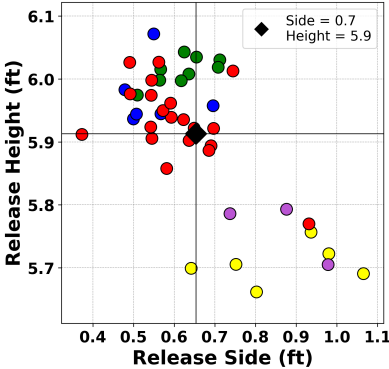
Pitch Movements



Pitch Usage %



Pitch Release Points



Tilt Consistency

