



OPERATIONAL PERFORMANCE DASHBOARD

CUSTOMER

All

Total Sales

66M

Average Ticket

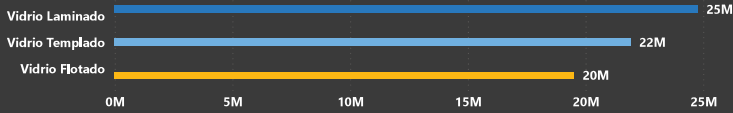
66K

Total Orders

1000

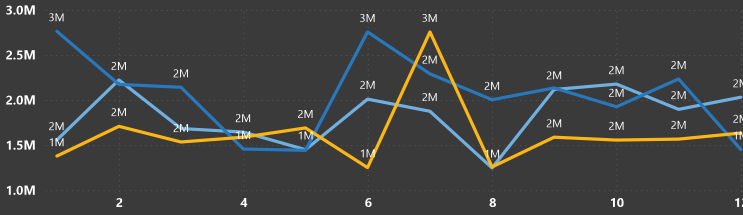
Total Sales by Product

Vidrio Laminado Vidrio Templado Vidrio Flotado



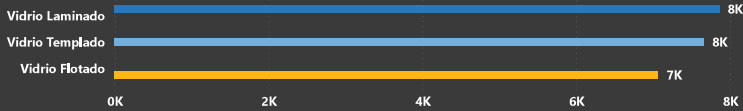
Monthly Sales by Product

Vidrio Templado Vidrio Laminado Vidrio Flotado



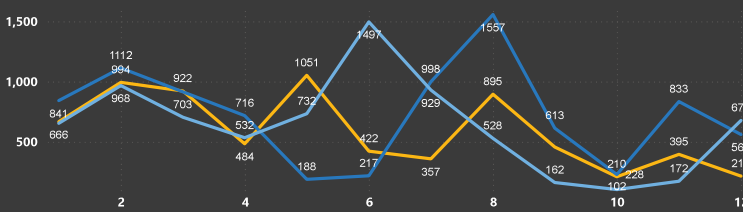
Total Scrap by Product

Vidrio Laminado Vidrio Templado Vidrio Flotado



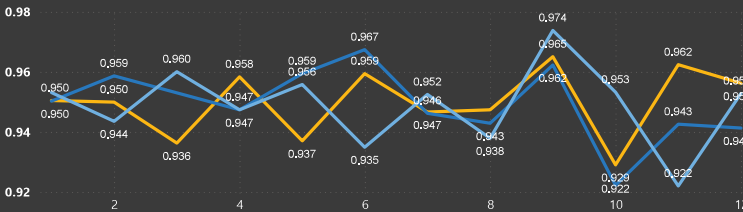
Monthly Scrap by Product

Vidrio Flotado Vidrio Laminado Vidrio Templado

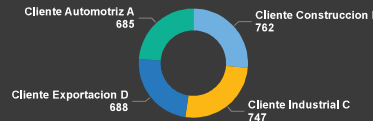


Monthly Efficiency by Product

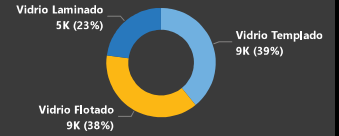
Vidrio Flotado Vidrio Laminado Vidrio Templado



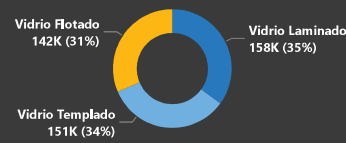
Demand Score By Customer



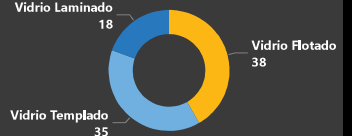
Total Stock By Product



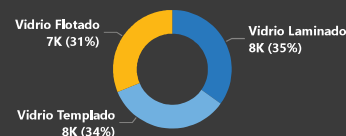
Total Produced



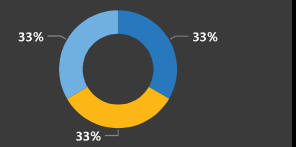
Stock Remaining Days



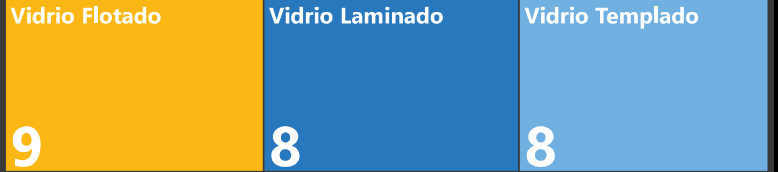
Total Scrap Generated



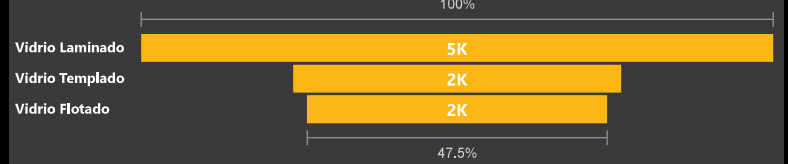
Manufacturing Efficiency



Average Delivery Days



Inventory Turnover



Total Stock by Warehouse

Planta Monterrey Planta Toluca Planta Queretaro

