



# SALES DASHBOARD

SUPERMARKET SHOP

SALE TYPE

Todas

PAYMENT MODE

Todas

Year

☐ 2021

☐ 2022

TOTAL SALES

401 mil

TOTAL PROFIT

69 mil

PROFIT %

17%

TOP PRODUCT

132Ft  
23 mil

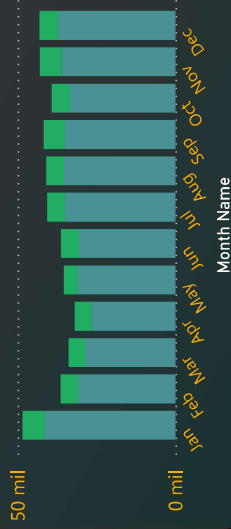
TOP CATEGORY

95 mil

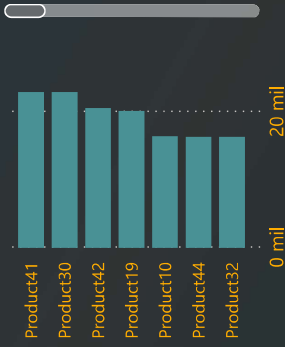


MONTHLY

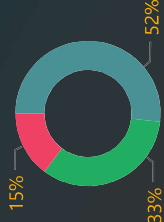
● Suma de Total Selling Value ● Profit



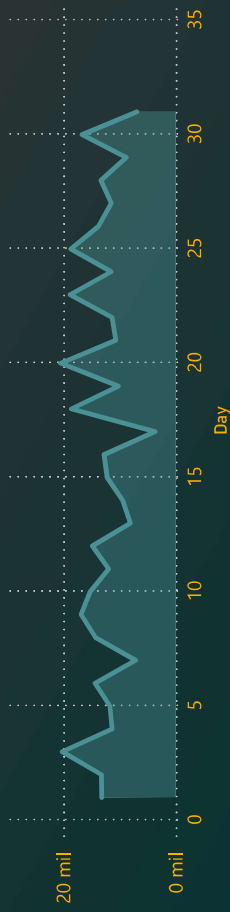
PRODUCT



SALES TYPE



DAILY



PAYMENT MODE



CATEGORY

