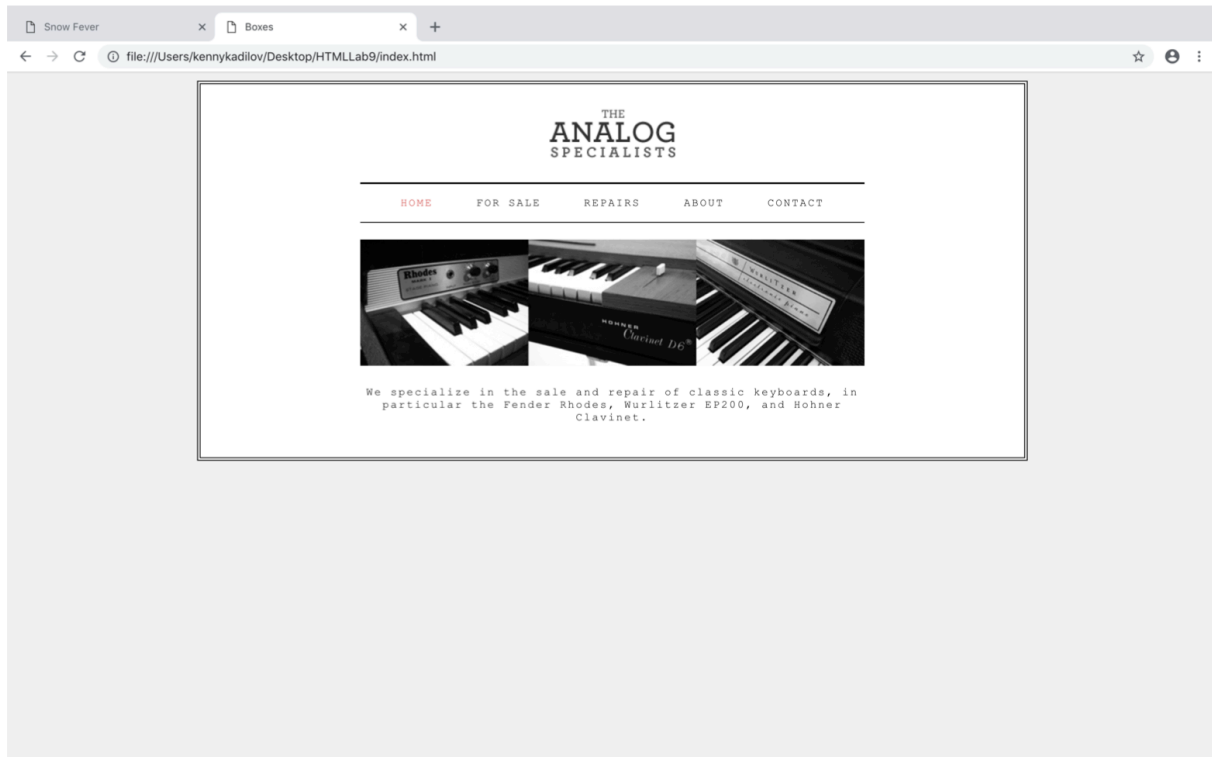


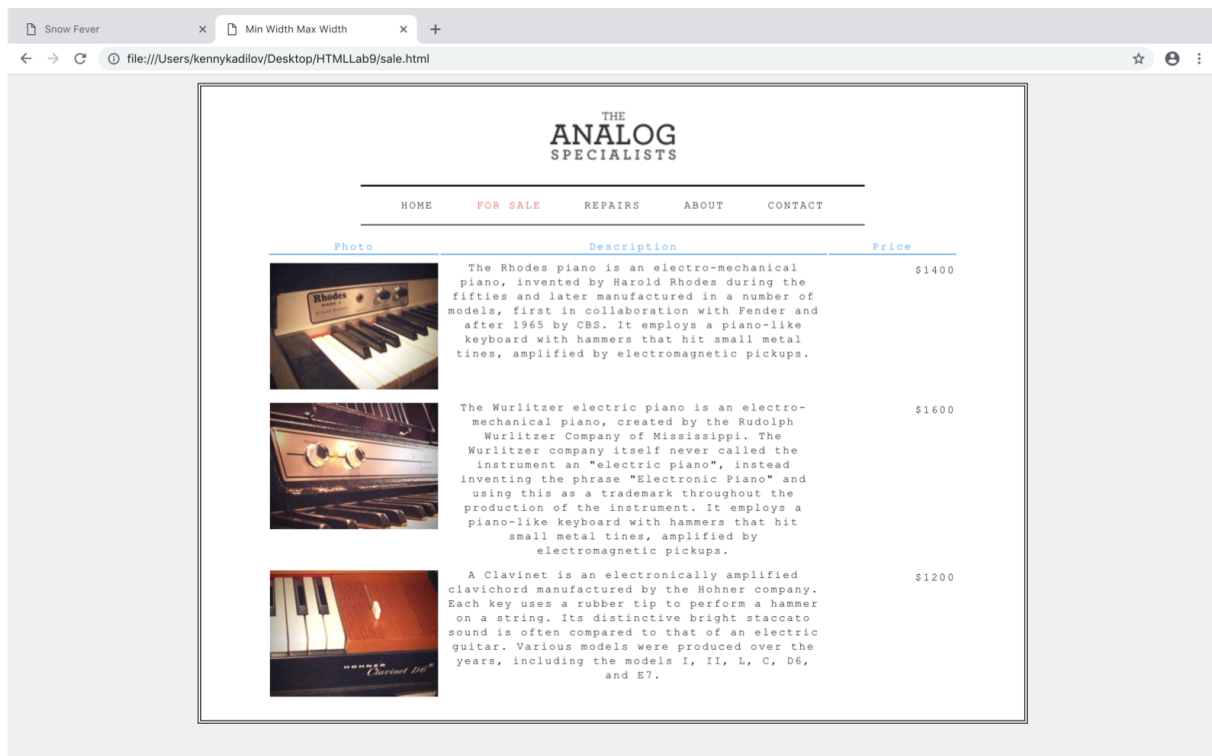
CSS Lab

1. Add CSS to “Analog Specialists Website”. The final website should look like the images below. Follow directions in style.css .

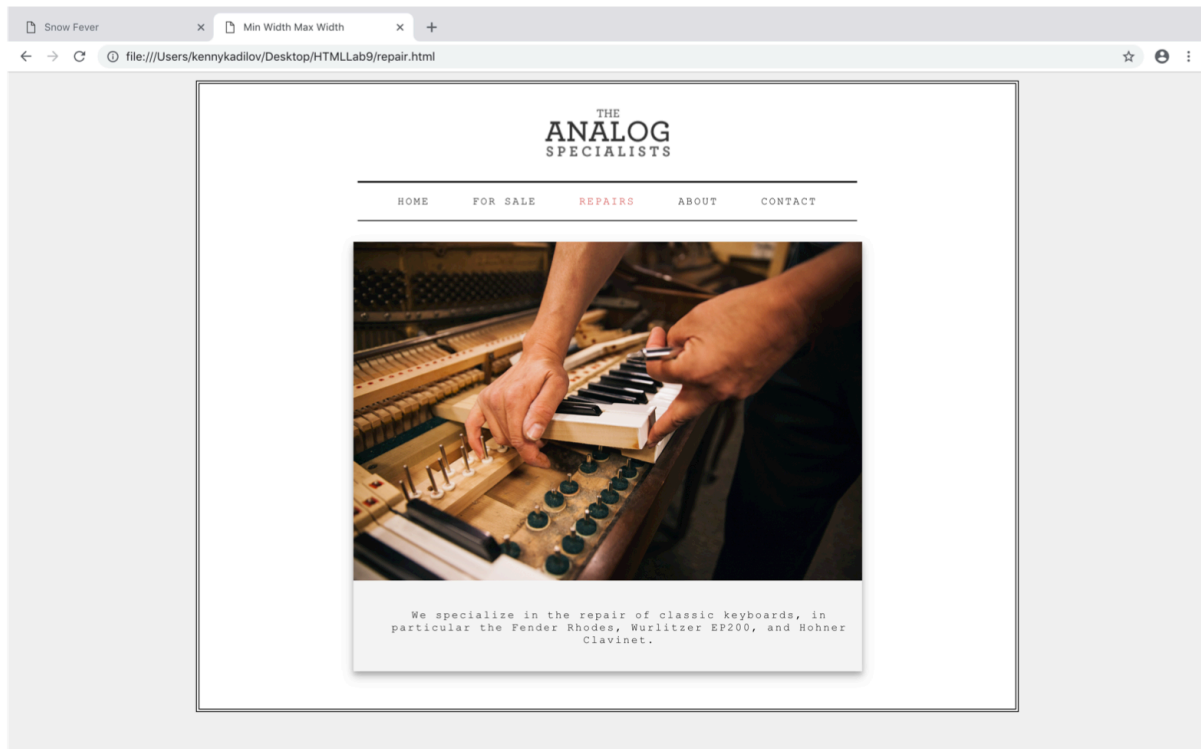
index.html



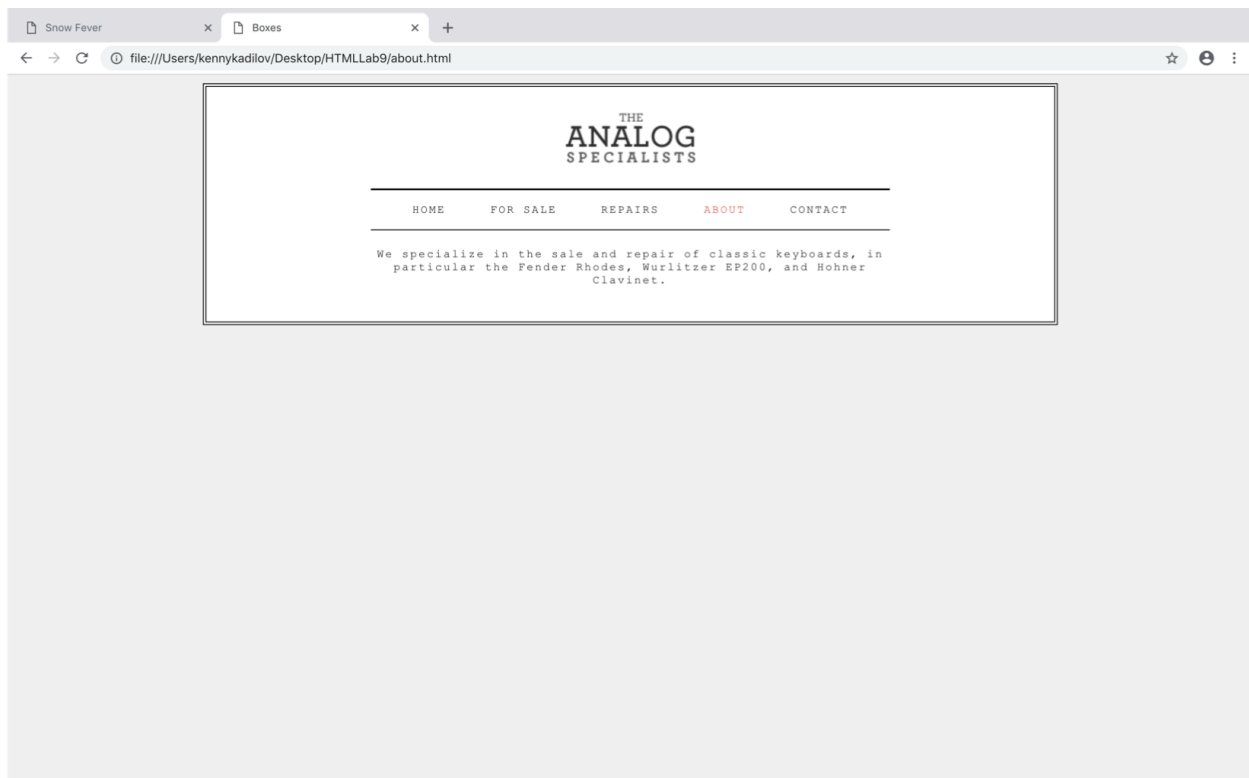
sale.html



repaire.html



about.html



contact.html

The screenshot shows a web browser window with two tabs: 'Snow Fever' and 'Boxes'. The address bar displays the file path: `file:///Users/kennykadilov/Desktop/HTMLLab9/contact.html`. The contact form is titled 'THE ANALOG SPECIALISTS' and features a navigation menu with links: HOME, FOR SALE, REPAIRS, ABOUT, and CONTACT (highlighted in red). The form includes input fields for 'First Name', 'Last Name', and a large text area for 'Your Message'. A 'Submit' button is located at the bottom of the form.

2. Add CSS to “Snow Fever Ski” website. Follow directions in skistyles04.css. The final website should look like the images below.

The screenshot displays the 'Snow Fever Ski and Board School' website. The header features a blue banner with the school's name and the slogan 'Let it snow, let it snow, let it snow'. Below the banner is a navigation menu with links: Events, Lessons, Snow Reports, and Employment. The main content area is divided into sections for 'Children's Lessons', 'Terrain Park Lessons', 'Adult Lessons', 'Cost', and 'Registration'. Each section provides detailed information about the school's offerings, including lesson times, locations, and pricing. The footer includes contact information for the Ski School Manager, Kent Holberg.

Snow Fever Ski and Board School
Let it snow, let it snow, let it snow

[Events](#) | [Lessons](#) | [Snow Reports](#) | [Employment](#)

Children's Lessons
Children's full day lessons meet from 10am through 3:30pm and include lift access, rentals (ski or snowboard) and lunch. All children (ages 4-12) are welcome regardless of ability or prior experience. Our expert ski and snowboard instructors provide special care and attention to teach children the correct way to ski and ride, from basics of carving turns to safety instruction to advanced lessons and multi-week programs. We focus on having fun in a safe and responsible way!

Terrain Park Lessons
Our terrain park lessons meet from 12:30pm to 4pm at the base of the Powder Keg Terrain Park and include lift access, rentals (ski or snowboard), and an afternoon snack. We start with the basics and progress through all skill levels. Learn how to ride the rails, half pipe, and jumps. Must be 13 years old. Our proven techniques will teach you how to maneuver through any terrain park in a fun and safe way!

Adult Lessons
Adult full day lessons from 9am through 3pm include lift access, rentals (ski or snowboard) and lunch. Adults are divided by ability and experience. We have expert instructors for all levels!

Cost
All of our lessons are \$100/day. If you prepay for three full days you will receive a free season pass to keep practicing your skiing or snowboarding skills for the rest of the season!

Registration
Call or email our Ski School Manager: Kent Holberg
1001 West Main Street
Breckenridge, Colorado 80425

Extra Credit! (3 points)

Create your own CSS for “Snow Fever Ski”. Your grade will be based on effort and creativity.

3. In your textbook. Do chapter 14 exercise 14-1, 14-2,14-3.