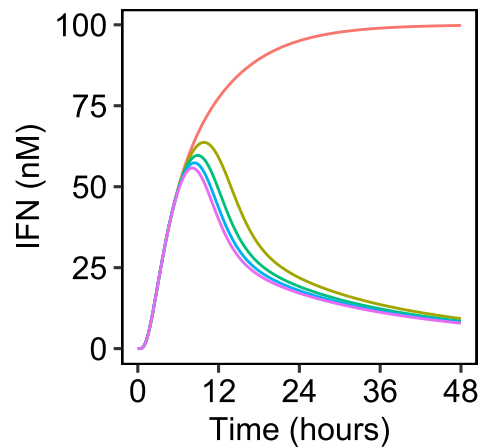
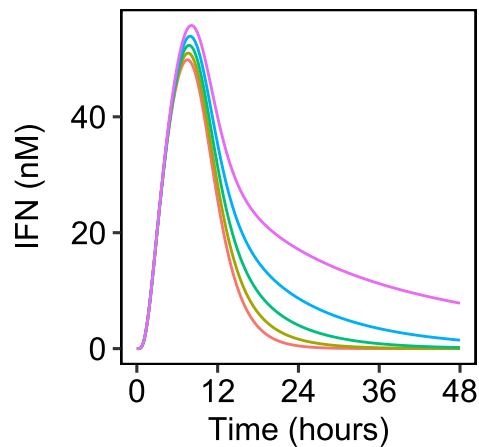


**A**

ODE Model:  
TREX1 Knockdown

**B**

ODE Model:  
IRF7 Knockdown



Percent  
Knock-Down

— 100%

— 75%

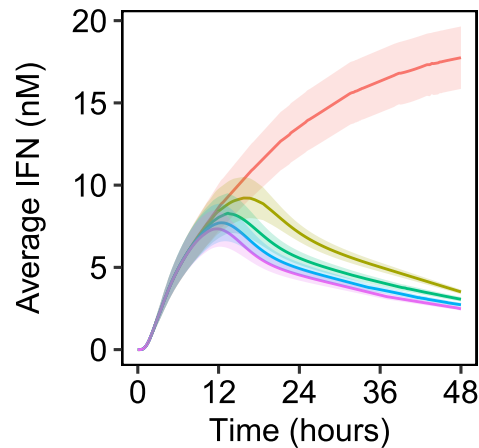
— 50%

— 25%

— 0%

**C**

ABM:  
TREX1 Knockdown

**D**

ABM:  
IRF7 Knockdown

