



Airbnb Analysis Dashboard

New York City, USA



Accommodation

Location

Reviews



Accommodation



Location

Reviews

Construction Year

2003

2022



Boroughs

Todas

Neighbourhood

Todas

Room Type

Todas

Available Beds

Todas

Cancellation Policy

Todas

Properties

81 mil

Total Beds

245 mil

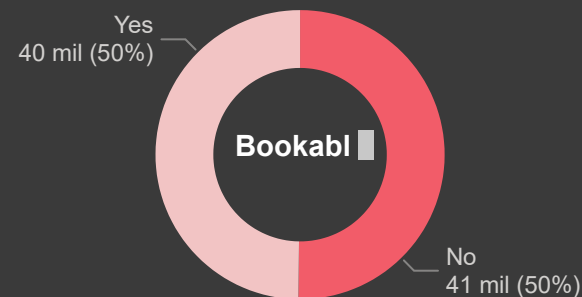
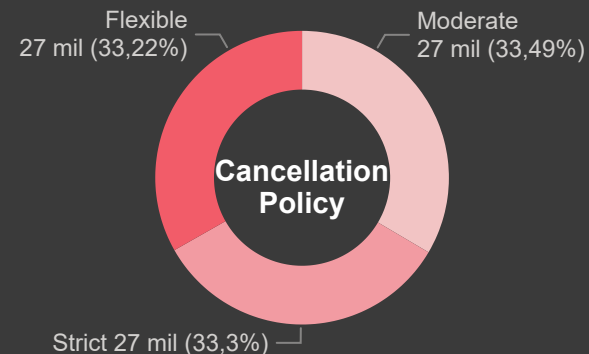

Avg Price (USD)

525

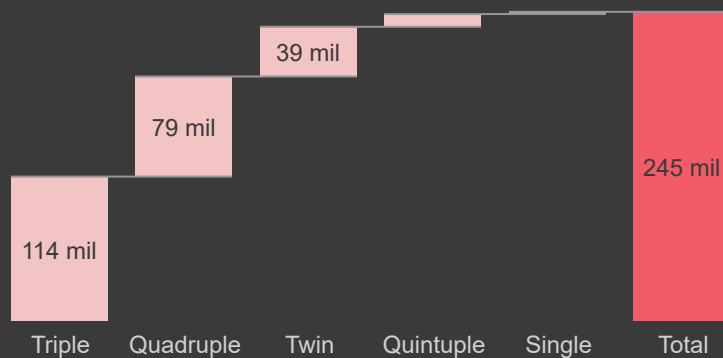
Total Reviews

2207 mil

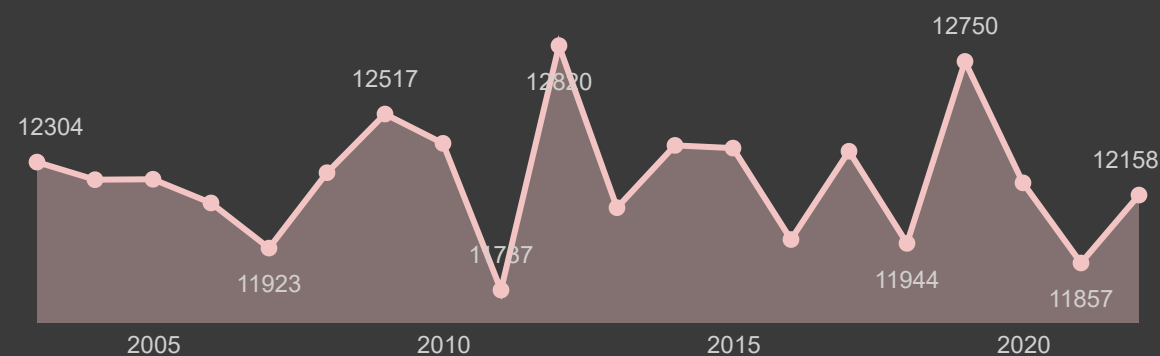
Properties by Room Type



Rooms by Available Beds



Total Beds by Construction Year





Location



Accommodation

Reviews

Construction Year

20032022

Boroughs

Todas

Neighbourhood

Todas

Room Type

Todas

Available Beds

Todas

Cancellation Policy

Todas

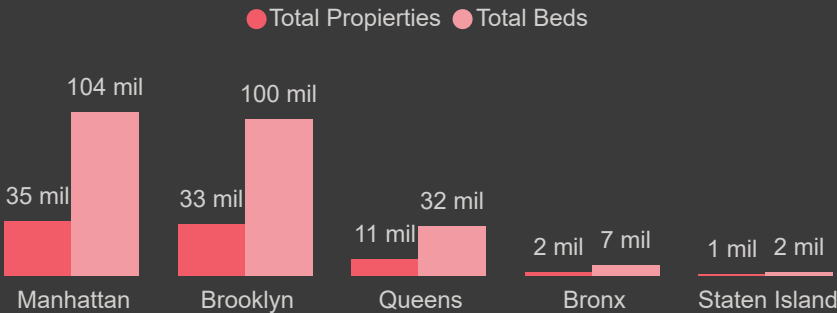
Boroughs

5

Neighbourhood

221

Properties & Beds by Boroughs

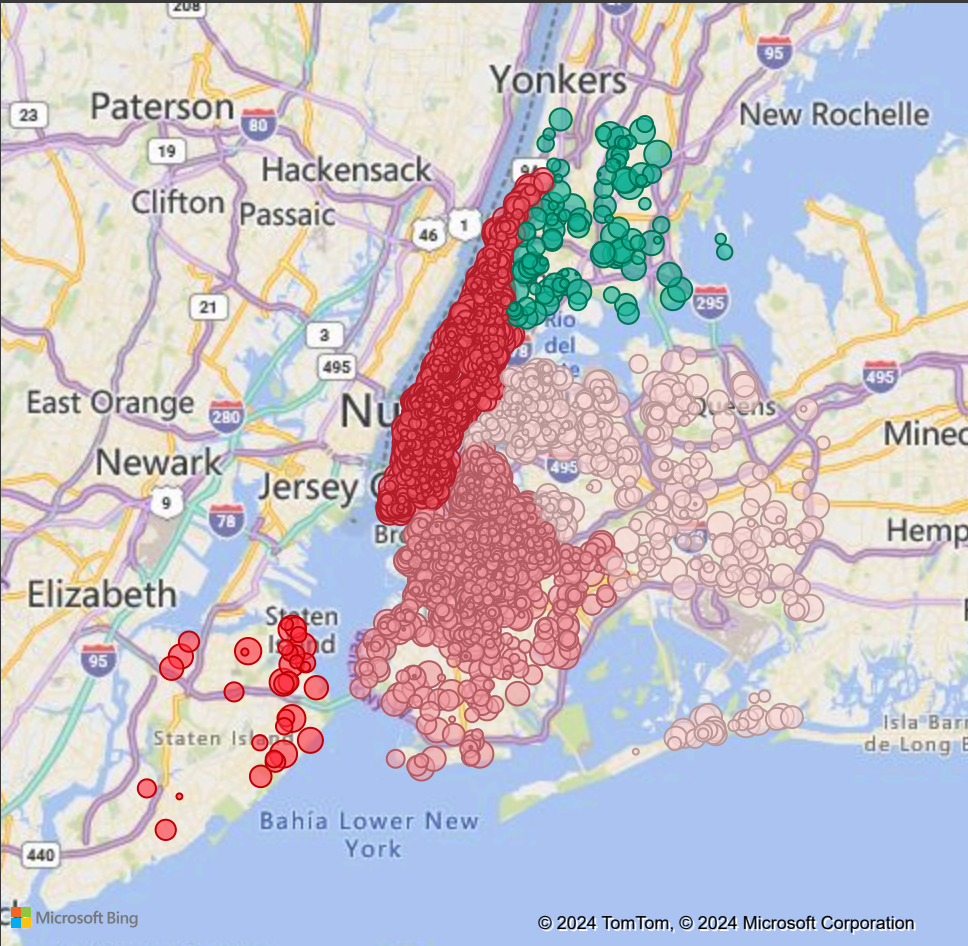


Detail Total Beds by Location

Boroughs	Quadruple	Quintuple	Single	Triple	Twin	Total
⊕ Bronx	2216	290	51	2889	1154	6600
⊕ Brooklyn	32308	4285	692	46671	15928	99884
⊕ Manhattan	33740	4055	781	48615	16826	104017
⊕ Queens	10176	1345	227	14955	5052	31755
⊕ Staten Island	768	90	11	1113	364	2346
Total	79208	10065	1762	114243	39324	244602

Location distribution by Price

Boroughs ● Bronx ● Brooklyn ● Manhattan ● Queens ● Staten Island





Reviews



Accommodation

Location

Construction Year

2003 2022

Boroughs

Todas

Neighbourhood

Todas

Room Type

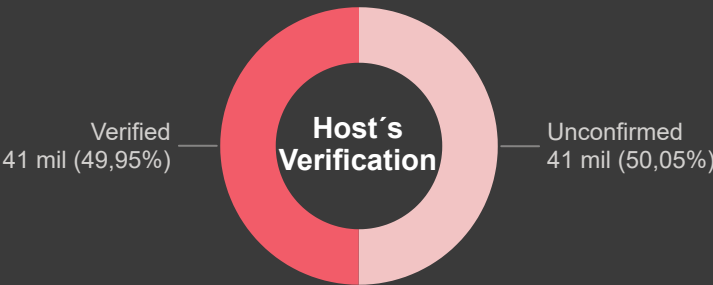
Todas

Available Beds

Todas

Cancellation Policy


Todas



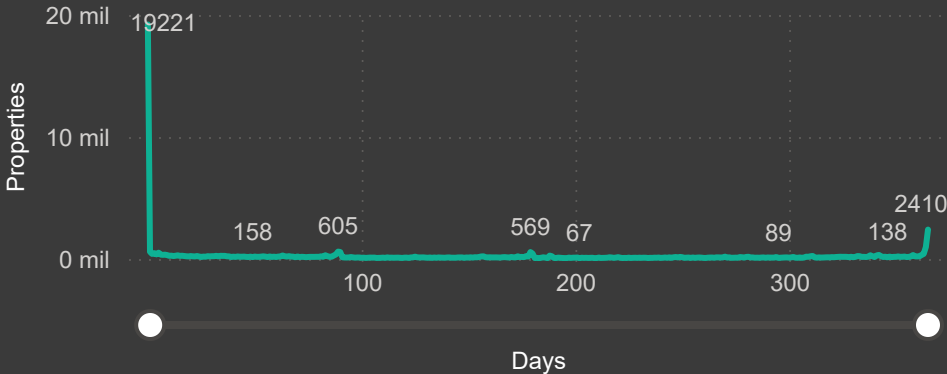
Reviews by Location

Boroughs x
Brooklyn

Neighbourhood x



Availability



Parameter

AVG Price

Average Price/Nights by Room Type

Room Type ● Entire home/apt ● Hotel room ● Private room ● Shared room

