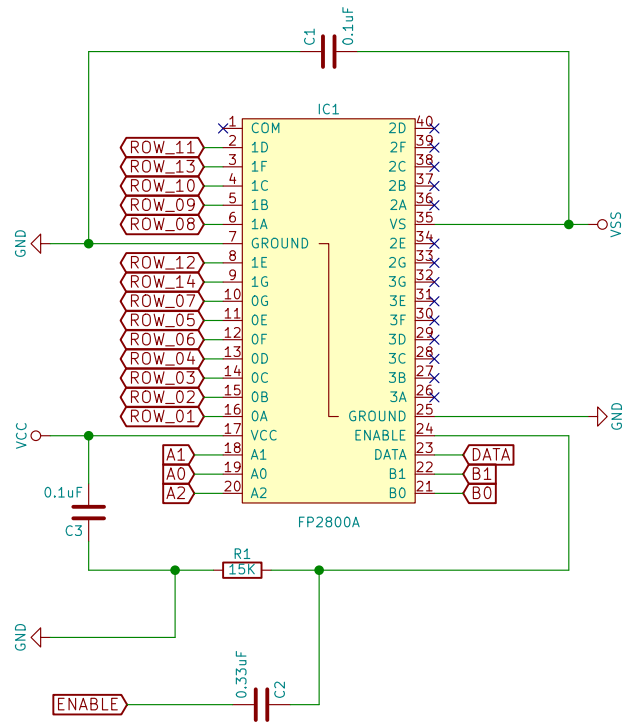
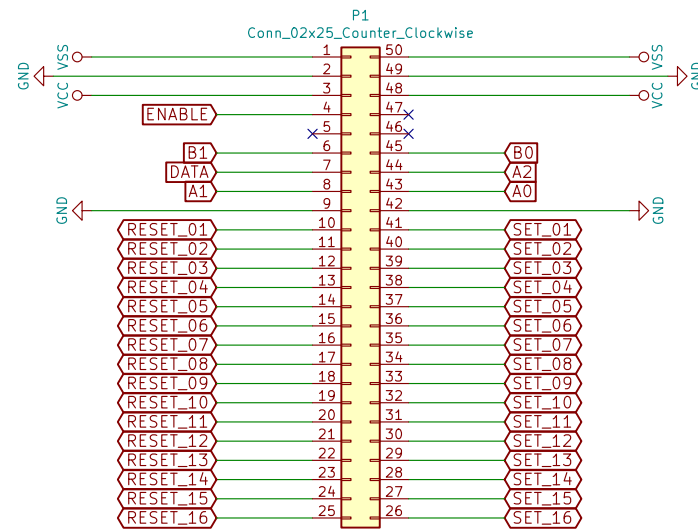


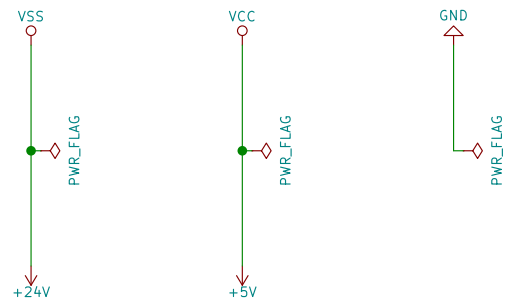
Column Controller



Connector



Power Levels



Robert Römer

Flip-The-Dot

Sheet: /

File: Lawo 14x16 Matrix Components.sch

Title: Lawo 14x16 Matrix Components

Size: A4	Date: 2019-03-13
----------	------------------

Size: 7	Date: 2019-03-1
KiCad E.D.A.	kicad (5.0.0-rc3-dev)

Rev: 0.1

Id: 1/1