



## OWNER'S MANUAL

Operating and Servicing Instructions



Welcome to the exciting world of Plumbus ownership!

A Plumbus will aid many things in life, making life easier. With proper maintenance, handling, storage, and urging, Plumbus will provide you with a lifetime of better living and happiness.



## CONTENTS

Important Safety Instructions.....	2
Parts.....	3
Features.....	4
Usage and Restrictions.....	5
Troubleshooting.....	6
Accessories.....	7
Warranty.....	8

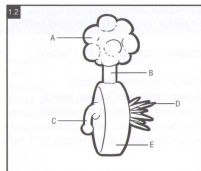

1

## PARTS

### INCLUDED IN BOX:

- A. Plumbus
- B. Brushing Unit
- C. Flood Noops
- D. Re-Hydration Packet
- E. Grumbles (large)
- F. Fleebe
- G. Krimkram Lubricator
- H. Warming Tray

Make sure all parts are located before disposing of packing materials.



### PLUMBUS PARTS:

- A. Floob
- B. Grodus
- C. Dingle Bop
- D. Chumble
- E. Grumbo

If parts damaged or missing, please call: 555-0100

3

## USAGE AND RESTRICTIONS



2.1 Hold Plumbus as shown while cleaning.



2.2 Never fully cover Plumbus while sleeping.



2.3 Plumbus surface is hot when cooking.



2.4 Always face Plumbus east when praying.



2.5 Place carefully in playback dock.



2.6 Always turn the Grodus to desired trim length.

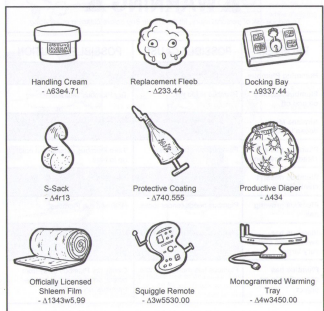
### RESTRICTIONS

- Plumbus is not intended for public use or demonstration.
- Using Plumbus in correlation with Scruplus will result in a \*6,00.32 fine.
- If Plumbus revolves faster than 200 RPM: it must be boiled.
- You can't taste water when using Plumbus.
- Outline of Plumbus shouldn't be traced onto paper.
- Don't muss up the Chumble.

5

## ACCESSORIES

Accessories are available for purchase at authorized Plumbus outlets. Prices are subject to temperature or temporal shift.



7


## URGENT! IMPORTANT SAFETY INSTRUCTIONS DANGER!

READ ALL INSTRUCTIONS BEFORE USING PLUMBUS.

- Plumbus is not alive, but DO talk to Plumbus for CO2.
- Placing Plumbus near reflective surface will result in duplication.
- Do not operate Plumbus within seven seetons of other Plumbuses.
- Regularly grooming Plumbus induces desired behavior.
- Keep Plumbus powder dry.
- **ALWAYS** keep at *ideal* temperature. Plumbus will sweat if too hot or cold.
- If TOO RED, return Plumbus immediately to manufacturer, **NOT TO STORE.**
- Test plumbus on a small area before applying to larger surface.
- Pressing Plumbus against sensory organs will result in sickness or death.
- Exposing Plumbus to atmospheres greater than 8% Branzine not recommended.
- Plumbus may cause emotional disconnect from duties.
- Never stare directly at the parted chumbles. Instead, poke a pinhole in sheet of paper and stare at chumbles through hole.
- If not cleaned regularly, Plumbus will attract Dark Plumbus.
- Plumbus may suddenly expand one size. Take necessary precautions.

2

## FEATURES



•Plumbus now knows!

•Plumbus can get sticky!

•Plumbus is great with kitchens!

•Plumbus will make it up to you!

•Plumbus is squishy and flexible for all crevices!

•Plumbus connects to your broods using GHG connective tissue!

•Plumbus is heavier and spongier than ever before!

•New Plumbus is 30% MORE Plumbus! Check box!

•Plumbus is multi versatile and safe for every room!

•Plumbus is dishwasher safe! Look for the Plumbus-Safe Circle® sticker!

•Plumbus doubles as a Garbhefling in emergency situations!

•Will defend against Dark Plumbus.

4

## TROUBLESHOOTING

When a minor problem occurs, it usually can be solved by reviewing the list below. All other servicing should be done by an authorized representative.

⚠ WARNING ⚠		
To reduce risk of personal injury, lift the Dingle Bop before cleaning or servicing.		
PROBLEM	POSSIBLE CAUSE	POSSIBLE SOLUTION
Humming Plumbus	Plumbus is too dry.	Submerge Plumbus in dairy.
Plumbus flashing on and off	Plumbus is too wet.	Dry Plumbus with shirt.
Airplane Mode doesn't activate	Plumbus doesn't have transmissions.	Crack the spindle until the fluids run clear.
Plumbus has a steady yellow tone	Plumbus may be greasy.	Take Plumbus outside and hold up to heat.
Plumbus doesn't climb stairs	Floob is long.	Trim Floob.
Plumbus growing hair	Plumbus needs tender tones.	Hold and rub Plumbus.
Plumbus has swollen and gotten very large	Plumbus may be full of fluids.	Drain Plumbus in hot sink.
Plumbus has connected to an object	Plumbus has moldy chumble.	Gently pry Plumbus away from object, scrape mold, massage Plumbus' dry spots.

6

## WARRANTY

### ONE YEAR LIMITED WARRANTY

#### WHAT THIS WARRANTY COVERS

Plumbus & Kimble Inc., a subsidiary of Blamf Inc., warrants that for a period of one year from the date of purchase, this Plumbus will be free from defects in material and workmanship. Blamf, at it's option, will repair or replace this product or any component of the product found to be defective during the warranty period.

#### WHAT THIS WARRANTY DOES NOT COVER

We will not cover replacement of the Chumble or the Grodus, as those parts are very delicate and hard to tell if they were tampered with. It's on you if those break. They are not covered.

#### OTHER IMPORTANT TERMS

Warranty voided if Plumbus is taken into the Water Caves™ or if used to cook fusion foods. Warranty voided if Plumbus is inspected and found to have folds in the flaps. Warranty voided if Plumbus squeaks when shaken.

Carbonright 401991 Blamf Inc., and Plumbus & Kimble Inc. All Rights Reserved

#### Galactic Compliance Statement

While the galactic federation recognizes the right to own a well-regulated Plumbus, Plumbus ownership is subject to certain restrictions: Plumbus is not to be used to overthrow government or foster dissent. Elevating Plumbus to religious icon is strictly prohibited. Plumbus is designed to be conflict-resistant and will defend itself accordingly. Owner of Plumbus will be prosecuted to full extent of Blamf law for any harm, theft, or death caused by stolen or misused Plumbus. Plumbus has access to an unlimited and compelling amount of legal representation. Manufacturer is not responsible for debts accrued by prolonged litigation.

Plumbus 22, XZ, CYE, 78, or any double means require no open voiding period.

8