



# Formação Power BI Analyst

Desafio de Projeto da DIO

## Relatório de Vendas

Selecione a Data:

01/09/2013

01/12/2014



118,73 Mi

Total de Vendas

1 Mi

Unidades Vendidas

9,21 Mi

Total de Descontos

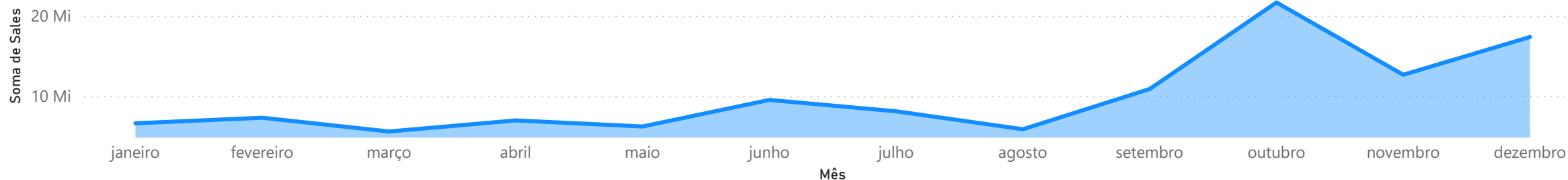
127,93 Mi

Vendas Brutas

101,83 Mi

Custo de Venda(COGS)

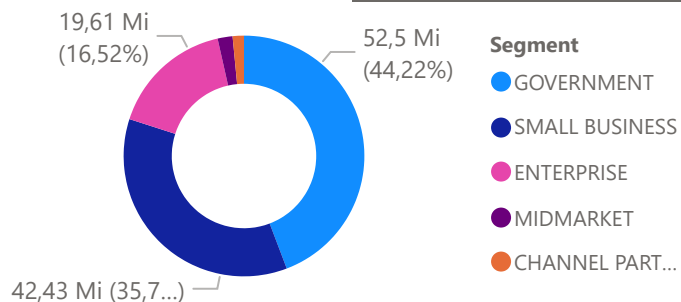
### Total de Vendas Por Mês



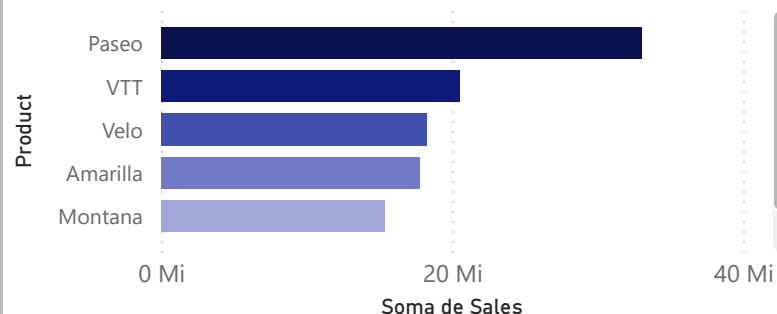
### Vendas x Segmento

Barra

Pizza




### Vendas x Produtos



### Vendas por País

Map

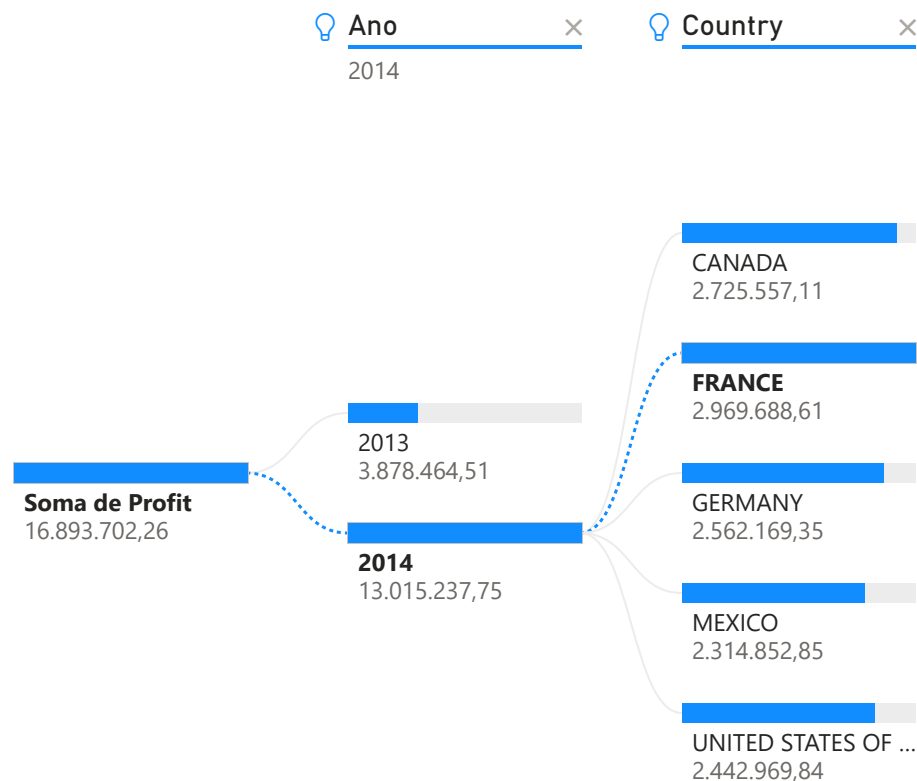
TreeMap



## Relatório de Lucro

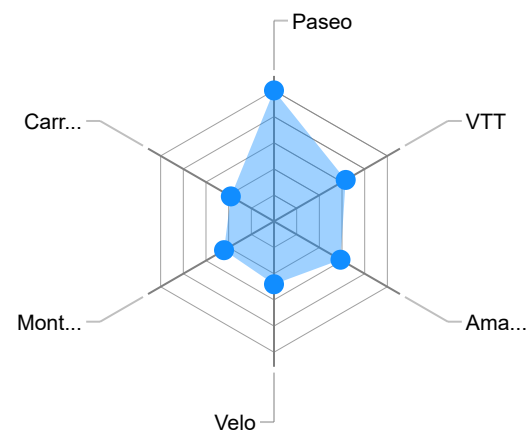
Ano

2013 2014



## Soma de Profit por Product

Axis ● Soma de Profit



## Soma de Profit por Segment

GOVERNMENT

SMALL BUSIN...

CHANN... M...

## Soma de Profit por Trimestre

● Aumentar ● Diminuir ● Total

