

# How to assemble it : Dummy13 X Stormtrooper



TROIS  
CENT  
TRENTÉ  
TROIS

1



2



3



4



5



6



7



8



9



10



Repeat steps 1 to 10, but  
mirror them for left arm

11



12





13



14




15




16



17



18



19



20



21



22



23



24




25


Repeat steps 11 to 24, but  
mirror them for left leg



26




27



28



29



30



31




32




33




34



35



36



37



38



39



40

2,5mm long  
filament piece



You can add glue at this step

41



42





43



44



45



46



47



# Thank you !

TROIS  
CENT  
TRENTE  
TROIS