

# DataComp-LM: In search of the next generation of training sets for language models

Jeffrey Li<sup>\*1,2</sup> Alex Fang<sup>\*1,2</sup> Georgios Smyrnis<sup>\*4</sup> Maor Ivgi<sup>\*5</sup>  
 Matt Jordan<sup>4</sup> Samir Gadre<sup>3,6</sup> Hritik Bansal<sup>8</sup> Etash Guha<sup>1,15</sup> Sedrick Keh<sup>3</sup> Kushal Arora<sup>3</sup>  
 Saurabh Garg<sup>13</sup> Rui Xin<sup>1</sup> Niklas Muennighoff<sup>22</sup> Reinhard Heckel<sup>12</sup> Jean Mercat<sup>3</sup>  
 Mayee Chen<sup>7</sup> Suchin Gururangan<sup>1</sup> Mitchell Wortsman<sup>1</sup> Alon Albalak<sup>19,20</sup> Yonatan Bitton<sup>14</sup>  
 Marianna Nezhurina<sup>9,10</sup> Amro Abbas<sup>23</sup> Cheng-Yu Hsieh<sup>1</sup> Dhruva Ghosh<sup>1</sup> Josh Gardner<sup>1</sup>  
 Maciej Kilian<sup>17</sup> Hanlin Zhang<sup>18</sup> Rulin Shao<sup>1</sup> Sarah Pratt<sup>1</sup> Sunny Sanyal<sup>4</sup> Gabriel Ilharco<sup>1</sup>  
 Giannis Daras<sup>4</sup> Kalyani Marathe<sup>1</sup> Aaron Gokaslan<sup>16</sup> Jieyu Zhang<sup>1</sup> Khyathi Chandu<sup>11</sup>  
 Thao Nguyen<sup>1</sup> Igor Vasiljevic<sup>3</sup> Sham Kakade<sup>18</sup> Shuran Song<sup>6,7</sup> Sujay Sanghavi<sup>4</sup>  
 Fartash Faghri<sup>2</sup> Sewoong Oh<sup>1</sup> Luke Zettlemoyer<sup>1</sup> Kyle Lo<sup>11</sup> Alaaeldin El-Nouby<sup>2</sup>  
 Hadi Pouransari<sup>2</sup> Alexander Toshev<sup>2</sup> Stephanie Wang<sup>1</sup> Dirk Groeneveld<sup>11</sup> Luca Soldaini<sup>11</sup>  
 Pang Wei Koh<sup>1</sup> Jenia Jitsev<sup>9,10</sup> Thomas Kollar<sup>3</sup> Alexandros G. Dimakis<sup>4,21</sup>  
 Yair Carmon<sup>5</sup> Achal Dave<sup>†3</sup> Ludwig Schmidt<sup>†1,7</sup> Vaishaal Shankar<sup>†2</sup>

<sup>1</sup>University of Washington, <sup>2</sup>Apple, <sup>3</sup>Toyota Research Institute, <sup>4</sup>UT Austin,  
<sup>5</sup>Tel Aviv University, <sup>6</sup>Columbia University, <sup>7</sup>Stanford, <sup>8</sup>UCLA, <sup>9</sup>JSC, <sup>10</sup>LAION, <sup>11</sup>AI2,  
<sup>12</sup>TUM, <sup>13</sup>CMU, <sup>14</sup>Hebrew University, <sup>15</sup>SambaNova, <sup>16</sup>Cornell, <sup>17</sup>USC, <sup>18</sup>Harvard,  
<sup>19</sup>UCSB, <sup>20</sup>SynthLabs, <sup>21</sup>BespokeLabs.AI, <sup>22</sup>Contextual AI, <sup>23</sup>DatologyAI

contact@datacomp.ai

## Abstract

We introduce DataComp for Language Models (DCLM), a testbed for controlled dataset experiments with the goal of improving language models. As part of DCLM, we provide a standardized corpus of 240T tokens extracted from Common Crawl, effective pretraining recipes based on the OpenLM framework, and a broad suite of 53 downstream evaluations. Participants in the DCLM benchmark can experiment with data curation strategies such as deduplication, filtering, and data mixing at model scales ranging from 412M to 7B parameters. As a baseline for DCLM, we conduct extensive experiments and find that model-based filtering is key to assembling a high-quality training set. The resulting dataset, DCLM-BASELINE, enables training a 7B parameter language model from scratch to 64% 5-shot accuracy on MMLU with 2.6T training tokens. Compared to MAP-Neo, the previous state-of-the-art in open-data language models, DCLM-BASELINE represents a 6.6 percentage point improvement on MMLU while being trained with 40% less compute. Our baseline model is also comparable to Mistral-7B-v0.3 and Llama 3 8B on MMLU (63% & 66%), and performs similarly on an average of 53 natural language understanding tasks while being trained with  $6.6\times$  less compute than Llama 3 8B. Our results highlight the importance of dataset design for training language models and offer a starting point for further research on data curation. We release the DCLM benchmark, framework, models, and datasets at <https://datacomp.ai/dclm>.

\* Shared first author; † Shared last author. Affiliations listed as in the first arXiv posting of this paper. Some authors have changed organization since then.

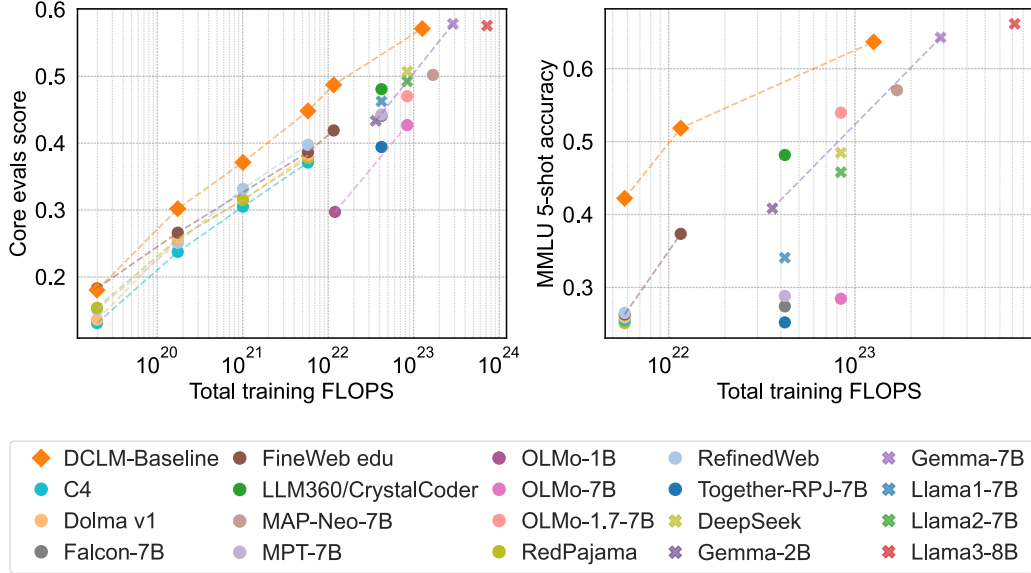


Figure 1: **Improving training sets leads to better models that are cheaper to train.** Using DataComp-LM, we develop a high-quality dataset, DCLM-BASELINE, which we use to train models with state-of-the-art trade-offs between compute and performance. We compare on both (*left*) a CORE set of tasks and on (*right*) MMLU 5-shot. Specifically DCLM-BASELINE (orange) shows favorable performance relative to both closed-source models (crosses) and other open-source datasets and models (circles). Models in this figure are from [4, 10, 22, 46, 73, 103, 103, 106, 128, 137, 157, 162, 164, 168–170, 198]. Table 33 provides a table version of this figure.

## 1 Introduction

Large training datasets are an important driver of progress in the recent language modeling (LM) revolution [63, 69, 90, 130, 138, 157, 163, 181]. As the cost of training state-of-the-art language models continues to grow, researchers increasingly focus not only on *scaling* but also on *improving* training datasets that enable efficient generalization on a wide range of downstream tasks. Indeed, there is a growing number of proposals for filtering data, removing (near-) duplicates, finding new data sources, weighting data points, generating synthetic data, and so on [2, 8, 75, 94, 97, 102, 119, 186].

A key challenge in this emerging research area is a lack of controlled comparisons. While the aforementioned proposals generally use the same evaluation datasets, researchers often compare models that are trained with different architectures, compute, or hyperparameters. Hence, it is often unclear what data curation strategies work best: Are the results of training set A better than training set B because training set A is truly better, or because the model trained on A was combined with a better architecture, learning rate schedule, or more compute? Disentangling the many factors influencing the quality of a language model is crucial to understanding which data curation strategies work best and ultimately building better language models.

Beyond the lack of standardized benchmarks, another challenge for research on training data is that details about training sets are becoming increasingly rare, even for open weight models such as the Llama, Mistral, or Gemma models [83, 162, 169]. For all of these models, the training sets are not publicly available, and the corresponding model documentation only provides a coarse description of the respective training data, if any at all. As a result, it is currently unclear what ingredients constitute a state-of-the-art training set for language models.

To address these challenges, we introduce **DataComp for Language Models (DCLM)**, the first large-scale benchmark for language model training data curation. In DCLM, researchers propose new training sets and data curation algorithms and then evaluate their datasets by training LMs with a *fixed*

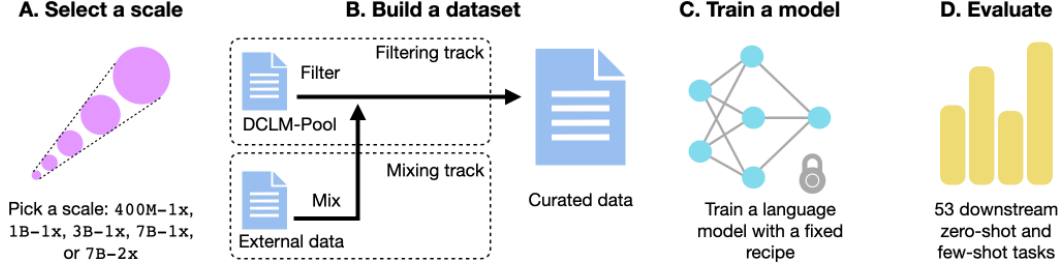


Figure 2: **The DCLM workflow.** (A) A participant first chooses a scale, where larger scales reflect more training tokens or model parameters. (B) A participant then filters a pool of data (filtering track) or mixes data of their own (mixing track) to create a dataset. (C) Using the curated dataset, a participant trains a language model, with standardized training code and scale-specific hyperparameters, which is then (D) evaluated on 53 downstream tasks to judge dataset quality.

training recipe on their data. By measuring the performance of the resulting model on downstream tasks, researchers can quantify the strengths and weaknesses of the corresponding training set.

To enable DCLM, we contribute a comprehensive experimental testbed. A key component is **DCLM-POOL**, a corpus of 240 trillion tokens derived from Common Crawl [45]. DCLM-POOL is the largest public corpus for language model training and forms the cornerstone of the DCLM filtering track, where participants aim to curate the best possible training set out of DCLM-POOL. In addition, we provide open-source software for processing large datasets with several filtering approaches.

The high cost of training language models makes it necessary to understand the performance of training recipes across different compute and data scales. Hence, our third contribution is an investigation of **scaling trends for dataset design**. We find that models as small as 400M parameters can still provide signal on which training sets perform better at larger scales. Based on our experiments, we organize DCLM into five compute scales spanning a range of about  $600\times$  in compute from 400M parameter models to over-trained 7B models. This multi-scale design makes DCLM accessible to researchers with varying compute budgets.

As a starting point for DCLM, we conduct **416 baseline experiments** with different training sets and compute scales. Our experiments identify model-based filtering as a key component for effective data curation. We also show that details of the filtering model can have a large impact on performance, ranging from 35% to 44% accuracy on MMLU 5-shot [77] at the 7B parameter scale (280B training tokens). Interestingly, a simple bigram classifier, combined with a carefully selected set of positive and negative examples, performs best among the classifiers we experimented with. In addition, we find that human quality judgments have only limited value in identifying high-quality training data.

Finally, we combine our results into **DCLM-BASELINE, a new state-of-the-art public training set** for language models. When training a 7B parameter language model on 2.6 trillion tokens using DCLM-BASELINE, the resulting model achieves 64% on MMLU, which is state-of-the-art among open-data models and close to models such as Mistral-7B-v0.3 (63%) or Llama 3 8B (66%) that are trained with up to  $6.6\times$  more compute (Llama 3 8B). Compared to Llama 2 7B, training a 7B parameter model on 280B tokens from DCLM-BASELINE achieves 5 pp higher MMLU while being trained with  $7\times$  less compute. As our 7B model uses a standard decoder-only Transformer [134, 169, 173], our results also highlight that a systematic approach to data curation is key to training performant language models.

We publicly release our DCLM framework, models, and training sets at <https://datacomp.ai/dclm> to enable other researchers to participate in DCLM and to strengthen the empirical foundations for data-centric research on language models.

## 2 Related work

We summarize closely related work in this section and provide additional related work in Appendix B.

Table 1: **DCLM competition scales.** DCLM contains five competition scales, enabling research in varying compute regimes. Each scale specifies the model size (‘Model parameters’,  $N$ ), the number of tokens seen during training (‘Train tokens’,  $D$ ), and the size of the original pool that can be used for filtering (‘Pool size’). We provide an estimate of the compute required for training (‘Train FLOPs’ =  $6ND$ ) and GPU hours (‘Train H100 hours’) using the OpenLM training framework [76].

Scale	Model parameters	Train tokens	Train FLOPs	Train H100 hours	Pool size
400M-1x	412M	8.2B	2.0e19	26	469B
1B-1x	1.4B	28.8B	2.4e20	240	1.64T
3B-1x	2.8B	55.9B	9.4e20	740	3.18T
7B-1x	6.9B	138B	5.7e21	3,700	7.85T
7B-2x	6.9B	276B	1.1e22	7,300	15.7T

**Data curation for language models.** To collect large datasets for training LMs [31], researchers typically resort to web crawls. However, these crawls often contain considerable amounts of undesirable content, necessitating curation to develop high-quality training data. Most data curation efforts focus on methods for improving model performance [31, 128, 135, 138, 157, 178], including filtering by language [47, 92, 138, 189], heuristic-based filtering [37, 63, 128, 135, 157], quality filtering [53, 105, 146, 178, 187], data deduplication [3, 94] and mixing [6, 155, 186]. While prior work examines a limited set of filters, we conduct the largest public investigation of data curation, resulting in a strong DCLM-BASELINE dataset. Since the initial release of DCLM, newer works such as WebOrganizer [180], Nemotron-CC [159], and Olmo-2 [121] have also built upon our benchmark or curation strategies to further advance the state-of-the-art for LLM pre-training datasets.

**Open-source datasets.** As the scale of LMs has increased over the past years [4, 39, 79, 122, 135, 162, 169, 170], the community has curated larger datasets to match. Early works include the C4 dataset with 160 billion (B) tokens and The Pile [63] with 300B tokens. More recently, RefinedWeb [128] contains 600B tokens, Dolma [157] 3 trillion (T) tokens, FineWeb 15T tokens [129], and RedPajama-v2 30T tokens [46]. There are also large domain-specific datasets, such as the code-focused StackV2 with 900B tokens [107], as well as high-quality filtered subsets such as FineWeb-Edu [106] with 1.3T tokens. We include performance comparisons with various datasets in Figure 1 and examine FineWeb’s LightEval evaluation framework more closely in Appendix G. We release the largest pool of raw text data to date with 240T web-crawled tokens. We also release DCLM-BASELINE, a 3.8T token high-quality dataset from our pool that yields better models than prior datasets.

**Data-centric benchmarks.** Past work on benchmarking data improvements includes dataset distillation [50], curriculum learning [144], and transfer learning [5, 32]. In DataComp [61] and DataPerf [112], participants iterate on a dataset with a fixed model and training recipe for vision, vision-language, and speech tasks. For LMs, the Data-Juicer [36] effort includes benchmarks for cleaning and mixing *fine-tuning* data while the BabyLM challenge *Loose* track [175] focuses on efficient development of 125M to 220M parameter LMs pretrained on 10M to 100M tokens. With a 240T token pool and 7B models, DCLM is the largest data-centric benchmark for language models.

### 3 The DataComp for language models (DCLM) benchmark

This section describes the main components of DCLM. We start with DCLM-POOL, the raw text corpus underlying our benchmark (Section 3.1). We then describe the DCLM workflow, visualized in Figure 2: selecting a competition scale (Section 3.2), curating a dataset by filtering DCLM-POOL and potentially mixing in other sources (Section 3.3), training a model with fixed hyperparameters (Section 3.4), and evaluating the model to score the dataset (Section 3.5).

### 3.1 DCLM-POOL

DCLM-POOL is an unfiltered web-text corpus comprised of all Common Crawl [45] data prior to 2023. Based on Section 4.2, we re-extract text from HTML using `resiliparse` [20, 21] instead of using Common Crawl’s pre-extracted text. DCLM-POOL contains 200B documents (370TB after gzip compression), resulting in 240T GPT-NeoX [24] tokens. See Appendix E for additional details.

**Decontamination.** Test set samples often contaminate language model training sets [52, 55, 190]; however, the effect of such samples on downstream performance remains largely unclear [94, 122, 157]. To allow researchers to better understand contamination, we release decontamination tooling instead of decontaminating DCLM-POOL directly. First, as used in Section 4.6, we implement our own decontamination process for two popular tasks, MMLU and Hellaswag [78, 195]. Second, we provide tooling based on Lee et al. [94] to examine datasets for overlap with *all* of our test sets. We ask all submissions to disclose a decontamination report and avoid using highly-contaminated data. For the highest scoring submissions, we plan to specifically evaluate them for contamination.

### 3.2 Competition scales: Supporting participants with different compute constraints

To ensure DCLM is accessible to researchers with different compute constraints and to facilitate the study of scaling trends, we create different competition scales spanning three orders of compute magnitude (Table 1). Each scale (i.e., 400M-1x, 1B-1x, 3B-1x, 7B-1x, and 7B-2x) specifies the number of model parameters (e.g., 7B) and a *Chinchilla multiplier* (e.g., 1x). The number of training tokens for each scale is  $20 \times \text{number of parameters} \times \text{Chinchilla multiplier}$  so that a multiplier of 1x corresponds to a compute allocation that Hoffmann et al. [79] found near-optimal.

A potential pitfall in our multi-scale design is that the ranking of data curation methods may change when increasing the compute scale. To better understand this concern, in Figure 3, we plot the performance of 10 methods at the 7B-1x scale as a function of their performance at smaller scales. We find high rank correlation between the results for smaller scales (400M-1x, 1B-1x, 3B-1x) and those for the larger 7B-1x scale (Pearson’s  $r = 0.838$ ,  $r = 0.956$ ,  $r = 0.982$  respectively), suggesting better curation strategies at smaller scales transfer to larger scales. For more competition scale ablations, including experiments suggesting dataset improvements are largely orthogonal to training hyperparameters, see Appendix H.

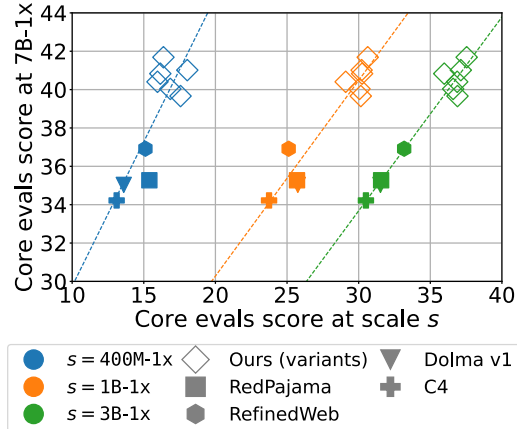


Figure 3: **Datasets rank consistently across competition scales in DCLM.** This makes it possible to iterate on data curation at small scales.

### 3.3 Benchmark tracks: Filtering and mixing

After choosing a scale, participants choose one of two tracks. (i) In the *filtering track*, participants propose algorithms to select training data from a candidate pool. We start with five pools, one for each scale in Table 1, which are random document subsets of DCLM-POOL. We restrict initial pool sizes by scale to encourage scalable filtering strategies and reflect realistic data download and storage constraints. (ii) In the *mixing track*, a submission may combine documents from DCLM-POOL with those from any external sources (i.e., outside of Common Crawl). For instance, participants can add in documents directly curated from StackExchange and Wikipedia data dumps (as is done by RPJ [168]) or perhaps even their own custom crawl. Appendix C provides more detailed rules for each track, and Appendix D describes our extensible open-source tooling for executing filtering and mixing operations.

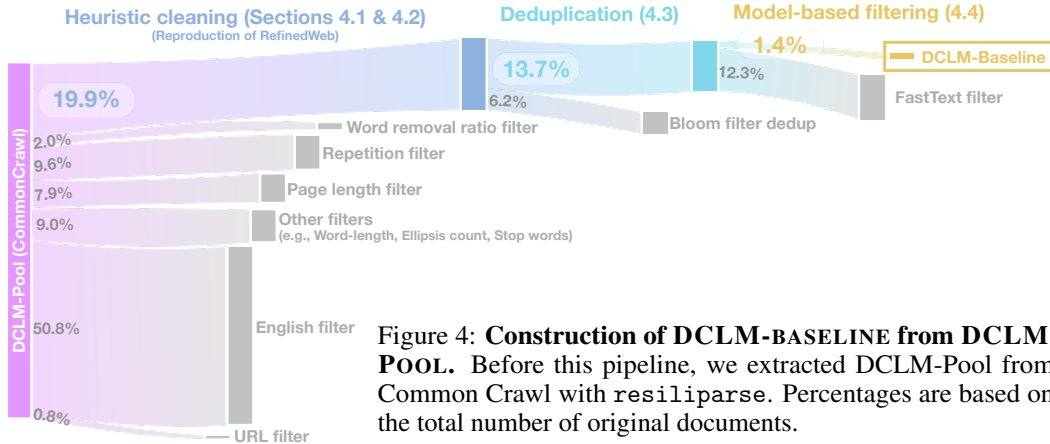


Figure 4: **Construction of DCLM-BASELINE from DCLM-POOL.** Before this pipeline, we extracted DCLM-Pool from Common Crawl with `resiliparse`. Percentages are based on the total number of original documents.

### 3.4 Training

To isolate the effect of dataset interventions, we fix a training recipe at each scale. Based on prior ablations on model architectures and training [4, 31, 39, 62, 79, 93, 134, 169, 170, 183], we adopt a decoder-only Transformer (e.g., GPT-2, Llama) [134, 169, 173], implemented in OpenLM [76]. We also provide unified data processing utilities. Appendix F contains additional training details.

### 3.5 Evaluation

Our full evaluation suite, based on LLM-Foundry [115], contains 53 downstream tasks suitable for base model evaluation (i.e., without finetuning): from question answering to open-ended generation formats, considering varied domains like mathematics, text-book knowledge, and common-sense reasoning. To evaluate data curation algorithms, we focus on three main performance metrics. First, we consider *MMLU 5-shot accuracy* [78], which is widely used to compare state-of-the-art models like GPT-4 [122] and Llama 3 70B [4]. Second, we propose the *CORE centered accuracy*, computed over a subset of 22 tasks (e.g., HellaSwag [195] and ARC-E [43]) that provide a low-variance signal even at small scales, linearly rescaling the accuracy per task so that 0 corresponds to random guessing and 1 corresponds to perfect accuracy. Finally, we report the *EXTENDED centered accuracy*, which averages the centered performance for all of our 53 tasks. For more metric details, see Appendix G.

## 4 Building high-quality training datasets with DCLM

We now show how the DCLM workflow can lead to high-quality datasets and quantify the effects of data curation methods. This section describes the process of converting Common Crawl into our dataset, DCLM-BASELINE, as shown in Figure 4. We provide ablation experiments for each step along the way. We first evaluate open-source datasets as a starting point (Section 4.1). Next, we experiment with alternatives for several key phases of dataset construction: text extraction (Section 4.2), deduplication (Section 4.3), and model-based filtering (Section 4.4). We then experiment with mixing in high-quality sources (Section 4.5) and provide a contamination analysis (Section 4.6). In Section 5, we scale up this approach to train a 7B model for 2T tokens.

### 4.1 Evaluating existing training datasets

We begin by evaluating several well-known open-source datasets (C4 [52, 137], RefinedWeb [128], RedPajama [168], and Dolma-V1 [157]) in Table 2. While all four datasets use various heuristic filters and data cleaning steps, we find that RefinedWeb performs the best on our CORE and EXTENDED metrics at the 7B-1x scale. RefinedWeb applies the following filtering pipeline: Common Crawl



text extraction, heuristic selection rules (e.g., to remove spam), and deduplication of repeated content. Interestingly, RefinedWeb is solely filtered from Common Crawl, unlike RedPajama and Dolma-V1, which additionally mix in curated, “high-quality” sources like Wikipedia. The comparison suggests the relative strength of filtering, which we explore later in our experiments.

**Takeaway:** For DCLM-BASELINE and other experiments, we adopt RefinedWeb’s heuristic filters.

## 4.2 Text extraction

Text extraction is a crucial early processing step that pulls content from raw HTML. To understand the effect of this step, we compare three extraction approaches: `resiliparse`, `trafilatura` (used by RefinedWeb), and the Common Crawl-provided WET files that contain pre-extracted text. We then apply RefinedWeb’s heuristic quality filters to each of the text extractions. In Table 3, we find both `resiliparse` and `trafilatura` improve CORE by at least 2.5 points over the WET extraction. This is significant because most open source datasets, including C4, RedPajama, and Dolma-V1, use WET files, which could partially explain their worse performance in Table 2. While `resiliparse` and `trafilatura` have similar downstream performance, `resiliparse` is 8× faster to run and hence more practical for large-scale processing. For more analysis, see Appendix K.

**Takeaway:** For DCLM-POOL and the remaining experiments, we use `resiliparse` to extract text.

## 4.3 Deduplication

Web-crawled datasets often contain many duplicate or near-duplicate data strings. Removing these duplicates serves the dual purpose of improving performance by reducing memorization [35, 94] and increasing data diversity. For deduplication, we explore MinHash [29], as part of a suffix array pipeline [94, 128], and near-duplicate Bloom filtering, which modifies an exact document and paragraph deduplication scheme [157]. We find that both approaches provide comparable downstream performance: within 0.2 CORE percentage points at the 7B-2x scale. However, our modified Bloom filter scales more easily to datasets surpassing 10TB. We provide additional analysis in Appendix L.

**Takeaway:** We use a Bloom filter for DCLM-BASELINE and MinHash for other experiments.

## 4.4 Model-based quality filtering

Recent literature [28, 59, 157] indicates that training models to serve as quality filters leads to downstream improvements. In this section, we investigate different model-based filtering approaches.

**Comparing model-based filtering approaches.** We compare many strategies: 1) *PageRank score filtering* to retain documents based on how likely they are to be linked to other documents, 2) *Semantic Deduplication (SemDedup)* to remove documents with similar informational content [1], 3) *linear classifiers* fit on pre-trained BGE text embeddings [185], 4) *AskLLM* which prompts an LM to see if a document is helpful [146], 5) *Perplexity filtering* where we retain low perplexity sequences following CCNet [178], 6) *Top-k average logits* where we average the top-*k* model logits over all

Table 2: **Comparison to existing datasets** (7B-1x scale). Despite not mixing high-quality sources (unlike Dolma-V1 and RedPajama), RefinedWeb performs best.

Dataset	CORE	EXTENDED
C4	34.2	18.0
Dolma-V1	35.0	18.4
RedPajama	35.3	18.2
RefinedWeb	<b>36.9</b>	<b>19.8</b>

Table 3: **Comparison of text extractors** (1B-1x scale). We apply three approaches for text extraction from HTML, process their output using the RefinedWeb heuristic filters, and evaluate the models trained on the resulting datasets. We find stricter extractors such as `resiliparse` and `trafilatura` are superior to WET files provided by Common Crawl.

Text Extraction	CORE	EXTENDED
<code>resiliparse</code>	24.1	<b>13.4</b>
<code>trafilatura</code>	<b>24.5</b>	12.5
WET files	20.7	12.2

Table 4: **Quality filtering comparison** (1B-1x scale). We evaluate various choices for model-based quality filters. Training a `fastText` classifier for filtering performs best.

Filter	CORE	EXTENDED
RefinedWeb reproduction	27.5	14.6
Top 20% by Pagerank	26.1	12.9
SemDedup [1]	27.1	13.8
Classifier on BGE features [185]	27.2	14.0
AskLLM [146]	28.6	14.3
Perplexity filtering	29.0	15.0
Top-k average logits	29.2	14.7
<code>fastText</code> [87] OH-2.5 +ELI5	<b>30.2</b>	<b>15.4</b>

words in a document to score how confident a model is that the correct words are within  $k$  reasonable choices, and 7) `fastText` [87] binary classifiers to distinguish data quality. For training classifiers, we train on  $\sim 400k$  documents split equally between positive and negative classes. We experiment with different options for positive data and fix negative data as a random sample from a version of our RefinedWeb reproduction. For the perplexity filtering and the top-k average logits strategies, we utilize a 154M parameter causal Transformer trained on a mix of English Wikipedia, the books subset of RedPajama-v1, and peS2o [156, 168] (see Appendix J for more implementation details). We compare the aforementioned approaches in Table 4 and find that `fastText`-based filtering outperforms all other approaches. We next aim to understand how different `fastText` training recipes affect its effectiveness as a data filtering network [59].

**Text classifier ablations.** To better understand the limits of `fastText`, we train several variants, exploring different choices for the reference data (i.e., the examples given positive labels), filtering threshold, and feature space as shown in Tables 5 and 14. For reference data, we considered commonly used sources like Wikipedia [63], OpenWebText2 [63], and RedPajama-books [168], following the reference data used for GPT-3 [31]. We also try a novel approach, using instruction-formatted data, drawing examples from OpenHermes 2.5 [165] (OH-2.5) and high-scoring posts from the `r/ExplainLikeImFive` (ELI5) subreddit. Overall, we find, when controlling for other hyperparameters, the `fastText` OH-2.5 +ELI5 approach gives a 3.5 percentage point lift on CORE compared to the other more conventional choices. It is natural to ask whether using OH-2.5 data for filtering could preclude additional gains from instruction-tuning. In Appendix Q, we show this is not the case, further suggesting the strength and compatibility of this approach with modern finetuning paradigms. Finally, we observe that using a fairly strict threshold, which keeps the top-10% of examples, helps over more permissive top-15% and top-20% thresholds. We further study the unintuitive behavior of dataset filtering and its connection to human judgment in Appendix N.



Table 5: **fastText ablations** (7B-1x scale). We ablate choices for the positive data (top) and threshold (bottom). ‘Dataset’ is the positive set, while the negatives are randomly sampled our RefinedWeb reproduction. ‘Threshold’ is the percentile used for filtering based on fastText scores. “GPT-3 Approx” refers to a mix of Wikipedia, OpenWebText2, and RPJ Books, as in [31].

Dataset	Threshold	CORE	MMLU	EXTENDED
OH-2.5 + ELI5	10%	<b>41.0</b>	<b>29.2</b>	21.4
Wikipedia	10%	35.7	27.0	19.1
OpenWebText2	10%	34.7	25.0	18.7
GPT-3 Approx	10%	37.5	24.4	20.0
OH-2.5 + ELI5	15%	39.8	27.2	<b>21.5</b>
OH-2.5 + ELI5	20%	38.7	24.2	20.3

**Takeaway:** For DCLM-BASELINE and the remaining experiments, we use fastText OH-2.5 + ELI5 classifier score to keep the top 10% of documents. The result of this filtering is DCLM-BASELINE.

#### 4.5 Dataset mixing

Often, Common Crawl (CC) is combined with other data sources that are considered high-quality [63, 70, 168, 170] (e.g., Wikipedia, StackExchange, and peS2o [156]). Since DCLM participants can include additional data sources in our mixing track, we examined the potential benefits of adding high-quality sources to training sets derived from Common Crawl only. We compare a model trained on 100% filtered CC data to models trained with the mixing ratios from Llama 1 and RedPajama: 67% CC, and 33% from Wikipedia, Books, Stack exchange, arXiv, and Github. For the CC component, we consider different variants: a subset of our DCLM-BASELINE, RedPajama’s CC portion, RefinedWeb, and C4. The results in Table 6 show that mixing improves performance for the lower-performing CC subsets (C4, RedPajama-CC, and RefinedWeb). In the case of DCLM-BASELINE however, mixing actually hurts performance on average, which suggests it can be counterproductive given performant filtering. For additional mixing results, see Appendix M.

Table 6: **Mixing high-quality sources with subsets of CommonCrawl** (1B-1x scale). We evaluate the impact of mixing high-quality sources (‘RPJ extras’) with various datasets derived from CommonCrawl, using the mixing ratios from Llama/RPJ. Numbers in parentheses indicate the gain or loss in performance due to mixing compared to using only the base dataset.

Dataset	Base	CORE	EXTENDED	
		w/ RPJ extras	Base	w/ RPJ extras
C4	23.7	25.9 (+2.2)	12.5	13.3 (+0.8)
RPJ CC only	24.0	25.7 (+1.7)	12.1	13.5 (+1.4)
RefinedWeb	25.1	26.5 (+1.4)	12.9	13.1 (+0.2)
DCLM-BASELINE	31.1	29.9 (−1.2)	16.0	15.0 (−1.0)

#### 4.6 Decontamination

Here, we examine whether contamination of our pretraining data with evaluation data influences our results for DCLM-BASELINE. We focus on MMLU and Hellaswag as our evaluation sets of choice, given their popularity as metrics for language model performance at the 7B scale.

Specifically, we attempt to remove examples from these two test sets that exist in DCLM-BASELINE. For both, we flag pages that contain the question text along with at least one of the corresponding answer options for a given example. For these flagged pages, we then remove all matched question and option strings. In order to improve recall for MMLU, which contains some long passage-based

questions, we opt to detect only the last sentence from each question, reducing the chance of missing questions due to formatting differences. Based on inspection, this still incurs many false positives. We then train a 7B-2x model with our DCLM-BASELINE without the detected overlaps. As seen in Table 7, this does not lead to decreases in model performance, so our performance gains on these two tasks are not likely to be caused by increased presence of their test examples in our dataset.

Table 7: **MMLU and Hellaswag overlap removal** (7B-2x scale). We remove overlaps detected with MMLU and Hellaswag, in cases where a question and one of its options are detected. We compare models trained before and after this decontamination step, and see that performance does not fall.

Dataset	$E$ = MMLU	$E$ = Hellaswag
DCLM-BASELINE	51.8	77.9
DCLM-BASELINE ( $E$ removed)	52.7	78.4

We also apply the above removal strategy for MMLU on Dolma-V1.7 [157] and FineWeb-Edu [106]. These results can be seen in Table 25 in Appendix O, from which we observe that DCLM-BASELINE has roughly similar contamination stats as these other high performing datasets. We also provide further analysis that extends to our entire evaluation suite in Appendix O.

## 5 Scaling up DCLM-BASELINE to the trillion token scale

Here, we test if datasets that perform well on the DCLM benchmark also maintain their strength with an order of magnitude more compute. To ensure our trained model is broadly useful, including for math and coding tasks, we combine our 3.8T DCLM-BASELINE with the StarCoder [96] and ProofPile2 [14] datasets to arrive at a 4.1T token dataset. We train a 7B model for 2.5T tokens on this dataset with the same hyperparameters as our largest competition scale except for two separate cool-downs phase for the 200B and 270B tokens on a modified distribution that was 70% DCLM-BASELINE with a tighter fastText threshold, and 30% math datasets (see Appendix Q). We then take a “model soup” of these two separate cool-downs [182]. Finally, we adopt the continual pretraining methodology from Pouransari et al. [133] for 100B tokens on the same distribution to increase the context length from 2048 to 8192 (see Appendix Q.2).

In Table 8, we show that our model outperforms all 7B models trained on public training sets and approaches closed-data models trained for more tokens such as Llama-8B, Mistral-7B, and Gemma-7B. Additionally, in Appendix P, we show that our model achieves strong instruction-tuning (IT) performance. After instruction tuning on publicly available IT datasets, our model maintains most of its benchmark performance and achieves an AlpacaEval2.0 LC Win-rate of 16.6, which outperforms Gemma-Instruct (10.4), while approaching the strong performance of Mistral-v0.2-7B (17.1) and Llama3-Instruct (22.9). Finally, in Appendix Q.3, we show results from training a 1B model on 4.3T tokens from DCLM-BASELINE, StarCoder and ProofPile2 combined, resulting in a strong, small model that outperforms prior small models including Gemma-2B and Qwen2-1.5B.

## 6 Conclusion and limitations

We introduced the DCLM testbed and demonstrated how it leads to new state-of-the-art training sets. Our exploration of the dataset design space is only the beginning and has clear limitations. Due to compute constraints, we could only ablate design dimensions individually and could not test all approaches at larger scales nor train models beyond 7B parameters. We also could not sufficiently explore run-to-run variation. Moreover, there are many variations of DCLM-BASELINE that we did not explore, such as alternatives to sharded deduplication and using differently trained filtering models. We also conducted most of our experiments with only one tokenizer (GPT-NeoX), and other tokenizers may perform better on multilingual tasks or math. Still, we hope that this paper is a starting point for further research on data curation that pushes the state-of-the-art beyond DCLM-BASELINE.

Table 8: **State-of-the-art comparison** (beyond 7B-2x scale). We compare our final model with other 7-8B parameter models. DCLM-BASELINE yields a model that outperforms models trained on open datasets and is competitive with models trained on private datasets.

Model	Params	Tokens	Open dataset?	CORE	MMLU	EXTENDED
<b>Open weights, closed datasets</b>						
Llama2	7B	2T	✗	49.2	45.8	34.1
DeepSeek	7B	2T	✗	50.7	48.5	35.3
Mistral-0.3	7B	?	✗	57.0	62.7	45.1
QWEN-2	7B	?	✗	57.5	<b>71.9</b>	50.5
Llama3	8B	15T	✗	57.6	66.2	46.3
Gemma	8B	6T	✗	57.8	64.3	44.6
Phi-3	7B	?	✗	<b>61.0</b>	69.9	<b>57.9</b>
<b>Open weights, open datasets</b>						
Falcon	7B	1T	✓	44.1	27.4	25.1
OLMo-1.7	7B	2.1T	✓	47.0	54.0	34.2
MAP-Neo	7B	4.5T	✓	<b>50.2</b>	<b>57.1</b>	<b>40.4</b>
<b>Models we trained</b>						
FineWeb edu	7B	0.14T	✓	38.7	26.3	22.1
FineWeb edu	7B	0.28T	✓	41.9	37.3	24.5
DCLM-BASELINE	7B	0.14T	✓	44.1	38.3	25.0
DCLM-BASELINE	7B	0.28T	✓	48.9	50.8	31.8
DCLM-BASELINE + StarCoder + ProofPile2	7B	2.6T	✓	<b>57.1</b>	<b>63.7</b>	<b>45.4</b>

While models trained on DCLM-BASELINE are competitive on common language understanding tasks, they currently do not perform as well on code and math. We view this as a consequence of our focus on language understanding in the first version of DCLM, and not an inherent limitation of our benchmark or dataset. Prior work has shown that adding specific training data and post training methods for code and math can substantially improve models on those domains [14, 96, 177, 197, 202]; combining DCLM-BASELINE with these domain-specific training sets and extending DCLM to cover code and math are interesting future directions. Other important dimensions to expand DCLM along are fairness, multilinguality, and safety. We include some analysis in Appendix S and hope that our open-source testbed can strengthen data-centric research in these directions as well.

**Acknowledgements.** We would like to thank Lilith Bat-Leah, Loubna Ben Allal, Samy Bengio, Mia Chiquier, Adrien Gaidon, Lizzy Grant, Tom Gunter, Awni Hannun, Tatsunori Hashimoto, Jonathan Hayase, Mike Lewis, Percy Liang, Ian Magnusson, Yifan Mai, Sewon Min, David Mizrahi, Praveen Paritosh, Guilherme Penedo, Kyle Richardson, Weijia Shi, Karanjeet Singh, Joshua Susskind, Tristan Thrush, Øyvind Tafford, Carl Vondrick, Alexander Wettig, and Elle Wohlmut, for helpful feedback at various stages of the project. We would also like to thank Mike Garrison and Romil Shah for help with compute and infrastructure.

This research was supported by Allen Institute for AI, Open Philanthropy, Institute for Foundations of Machine Learning (IFML), AFOSR MURI grant FA9550-22-1-0380, Israeli Science Foundation (ISF) grant no. 2486/21, Singapore AI Visiting Professorship Programme AIVP-2024-001, Alon Fellowship, Adelis foundation, Israeli Council for Higher Education, Onassis Foundation - Scholarship ID: F ZS 056-1/2022-2023, NSF Grants AF 1901292, CNS 2148141, Tripods CCF 1934932, IFML CCF 2019844,, research gifts by Western Digital, Amazon, WNCG IAP, UT Austin Machine Learning Lab (MLL), Cisco and the Stanly P. Finch Centennial Professorship in Engineering, NSF Graduate Research Fellowship. MN acknowledges funding by the Federal Ministry of Education and Research of Germany under grant no. 01IS22094B WestAI - AI Service Center West.

We gratefully acknowledge compute budget granted by Gauss Centre for Supercomputing e.V. and by the John von Neumann Institute for Computing (NIC) on the supercomputers JUWELS Booster and JURECA at Jülich Supercomputing Centre (JSC).

## References

- [1] Amro Abbas, Kushal Tirumala, Dániel Simig, Surya Ganguli, and Ari S Morcos. Semdedup: Data-efficient learning at web-scale through semantic deduplication, 2023. URL <https://arxiv.org/abs/2303.09540>.
- [2] Marah Abidin, Sam Ade Jacobs, Ammar Ahmad Awan, Jyoti Aneja, Ahmed Awadallah, Hany Awadalla, Nguyen Bach, Amit Bahree, Arash Bakhtiari, Harkirat Behl, et al. Phi-3 technical report: A highly capable language model locally on your phone. *ArXiv preprint*, abs/2404.14219, 2024. URL <https://arxiv.org/abs/2404.14219>.
- [3] Amit Agarwal, Hema Swetha Koppula, Krishna P. Leela, Krishna Prasad Chitrapura, Sachin Garg, Pavan Kumar GM, Chittaranjan Haty, Anirban Roy, and Amit Sasturkar. Url normalization for de-duplication of web pages. In *ACM Conference on Information and Knowledge Management*, 2009. <https://doi.org/10.1145/1645953.1646283>.
- [4] Meta AI. Introducing meta llama 3: The most capable openly available llm to date, 2024. <https://ai.meta.com/blog/meta-llama-3/>.
- [5] Alon Albalak, Yi-Lin Tuan, Pegah Jandaghi, Connor Pryor, Luke Yoffe, Deepak Ramachandran, Lise Getoor, Jay Pujara, and William Yang Wang. FETA: A benchmark for few-sample task transfer in open-domain dialogue. In *Proceedings of the 2022 Conference on Empirical Methods in Natural Language Processing*, pp. 10936–10953, Abu Dhabi, United Arab Emirates, 2022. Association for Computational Linguistics. URL <https://aclanthology.org/2022.emnlp-main.751>.
- [6] Alon Albalak, Liangming Pan, Colin Raffel, and William Yang Wang. Efficient online data mixing for language model pre-training. *ArXiv preprint*, abs/2312.02406, 2023. URL <https://arxiv.org/abs/2312.02406>.
- [7] Alon Albalak, Colin Raffel, and William Yang Wang. Improving few-shot generalization by exploring and exploiting auxiliary data. In *Advances in Neural Information Processing Systems (NeurIPS)*, 2023. <https://openreview.net/forum?id=JDnLXc4N0n>.
- [8] Alon Albalak, Yanai Elazar, Sang Michael Xie, Shayne Longpre, Nathan Lambert, Xinyi Wang, Niklas Muennighoff, Bairu Hou, Liangming Pan, Haewon Jeong, et al. A survey on

- data selection for language models. *ArXiv preprint*, abs/2402.16827, 2024. URL <https://arxiv.org/abs/2402.16827>.
- [9] Loubna Ben Allal, Raymond Li, Denis Kocetkov, Chenghao Mou, Christopher Akiki, Carlos Munoz Ferrandis, Niklas Muennighoff, Mayank Mishra, Alex Gu, Manan Dey, et al. Santacoder: don’t reach for the stars! *ArXiv preprint*, abs/2301.03988, 2023. URL <https://arxiv.org/abs/2301.03988>.
  - [10] Ebtesam Almazrouei, Hamza Alobeidli, Abdulaziz Alshamsi, Alessandro Cappelli, Ruxandra-Aimée Cojocaru, Daniel Hesslow, Julien Launay, Quentin Malartic, Daniele Mazzotta, Badreddine Noun, Baptiste Pannier, and Guilherme Penedo. The falcon series of open language models. *arXiv preprint arXiv:2311.16867*, 2023.
  - [11] Aida Amini, Saadia Gabriel, Shanchuan Lin, Rik Koncel-Kedziorski, Yejin Choi, and Hannaneh Hajishirzi. MathQA: Towards interpretable math word problem solving with operation-based formalisms. In *Proceedings of the 2019 Conference of the North American Chapter of the Association for Computational Linguistics: Human Language Technologies, Volume 1 (Long and Short Papers)*, pp. 2357–2367, Minneapolis, Minnesota, 2019. Association for Computational Linguistics. doi: 10.18653/v1/N19-1245. URL <https://aclanthology.org/N19-1245>.
  - [12] Zachary Ankner, Cody Blakeney, Kartik Sreenivasan, Max Marion, Matthew L. Leavitt, and Mansheej Paul. Perplexed by perplexity: Perplexity-based data pruning with small reference models. *ArXiv preprint*, abs/2405.20541, 2024. URL <https://arxiv.org/abs/2405.20541>.
  - [13] Jason Ansel, Edward Yang, Horace He, Natalia Gimelshein, Animesh Jain, Michael Voznesensky, Bin Bao, David Berard, Geeta Chauhan, Anjali Chourdia, Will Constable, Alban Desmaison, Zachary DeVito, Elias Ellison, Will Feng, Jiong Gong, Michael Gschwind, Brian Hirsh, Sherlock Huang, Laurent Kirsch, Michael Lazos, Yanbo Liang, Jason Liang, Yinghai Lu, CK Luk, Bert Maher, Yunjie Pan, Christian Puhersch, Matthias Reso, Mark Saroufim, Helen Suk, Michael Suo, Phil Tillet, Eikan Wang, Xiaodong Wang, William Wen, Shunting Zhang, Xu Zhao, Keren Zhou, Richard Zou, Ajit Mathews, Gregory Chanan, Peng Wu, and Soumith Chintala. Pytorch 2: Faster machine learning through dynamic python bytecode transformation and graph compilation. In *International Conference on Architectural Support for Programming Languages and Operating Systems (ASPLOS)*, 2024. <https://pytorch.org/blog/pytorch-2-paper-tutorial>.
  - [14] Zhangir Azerbayev, Hailey Schoelkopf, Keiran Paster, Marco Dos Santos, Stephen McAleer, Albert Q Jiang, Jia Deng, Stella Biderman, and Sean Welleck. Llemma: An open language model for mathematics. *ArXiv preprint*, abs/2310.10631, 2023. URL <https://arxiv.org/abs/2310.10631>.
  - [15] Jimmy Lei Ba, Jamie Ryan Kiros, and Geoffrey E Hinton. Layer normalization. *ArXiv preprint*, abs/1607.06450, 2016. URL <https://arxiv.org/abs/1607.06450>.
  - [16] Hritik Bansal, Ashima Suvana, Gantavya Bhatt, Nanyun Peng, Kai-Wei Chang, and Aditya Grover. Comparing bad apples to good oranges: Aligning large language models via joint preference optimization. *arXiv preprint arXiv:2404.00530*, 2024.
  - [17] Adrien Barbaresi. Trafilatura: A web scraping library and command-line tool for text discovery and extraction. In *Proceedings of the 59th Annual Meeting of the Association for Computational Linguistics and the 11th International Joint Conference on Natural Language Processing: System Demonstrations*, pp. 122–131, Online, 2021. Association for Computational Linguistics. doi: 10.18653/v1/2021.acl-demo.15. URL <https://aclanthology.org/2021.acl-demo.15>.

- [18] BIG bench authors. Beyond the imitation game: Quantifying and extrapolating the capabilities of language models. In *Transactions on Machine Learning Research (TMLR)*, 2023. <https://openreview.net/forum?id=uyTL5Bvosj>.
- [19] Emily M. Bender, Timnit Gebru, Angelina McMillan-Major, and Shmargaret Shmitchell. On the dangers of stochastic parrots: Can language models be too big? In *Proceedings of the 2021 ACM Conference on Fairness, Accountability, and Transparency*, 2021.
- [20] Janek Bevendorff, Benno Stein, Matthias Hagen, and Martin Potthast. Elastic ChatNoir: Search Engine for the ClueWeb and the Common Crawl. In *European Conference on Information Retrieval Research (ECIR)*, 2018. <https://github.com/chatnoir-eu/chatnoir-resiliparse>.
- [21] Janek Bevendorff, Martin Potthast, and Benno Stein. FastWARC: Optimizing Large-Scale Web Archive Analytics. In *International Symposium on Open Search Technology (OSSYM)*, 2021. <https://github.com/chatnoir-eu/chatnoir-resiliparse>.
- [22] DeepSeek-AI Xiao Bi, Deli Chen, Guanting Chen, Shanhuang Chen, Damai Dai, Chengqi Deng, Honghui Ding, Kai Dong, Qiushi Du, Zhe Fu, Huazuo Gao, Kaige Gao, Wenjun Gao, Ruiqi Ge, Kang Guan, Daya Guo, Jianzhong Guo, Guangbo Hao, Zhewen Hao, Ying He, Wen-Hui Hu, Panpan Huang, Erhang Li, Guowei Li, Jiashi Li, Yao Li, Y. K. Li, Wenfeng Liang, Fangyun Lin, A. X. Liu, Bo Liu, Wen Liu, Xiaodong Liu, Xin Liu, Yiyuan Liu, Haoyu Lu, Shanghao Lu, Fuli Luo, Shirong Ma, Xiaotao Nie, Tian Pei, Yishi Piao, Junjie Qiu, Hui Qu, Tongzheng Ren, Zehui Ren, Chong Ruan, Zhangli Sha, Zhihong Shao, Jun-Mei Song, Xuecheng Su, Jingxiang Sun, Yaofeng Sun, Min Tang, Bing-Li Wang, Peiyi Wang, Shiyu Wang, Yaohui Wang, Yongji Wang, Tong Wu, Yu Wu, Xin Xie, Zhenda Xie, Ziwei Xie, Yi Xiong, Hanwei Xu, Ronald X Xu, Yanhong Xu, Dejian Yang, Yu mei You, Shuiping Yu, Xin yuan Yu, Bo Zhang, Haowei Zhang, Lecong Zhang, Liyue Zhang, Mingchuan Zhang, Minghu Zhang, Wentao Zhang, Yichao Zhang, Chenggang Zhao, Yao Zhao, Shangyan Zhou, Shunfeng Zhou, Qihao Zhu, and Yuheng Zou. Deepseek llm: Scaling open-source language models with longtermism. *arXiv preprint arXiv:2401.02954*, 2024.
- [23] Yonatan Bisk, Rowan Zellers, Ronan LeBras, Jianfeng Gao, and Yejin Choi. PIQA: reasoning about physical commonsense in natural language. In *The Thirty-Fourth AAAI Conference on Artificial Intelligence, AAAI 2020, The Thirty-Second Innovative Applications of Artificial Intelligence Conference, IAAI 2020, The Tenth AAAI Symposium on Educational Advances in Artificial Intelligence, EAAI 2020, New York, NY, USA, February 7-12, 2020*, pp. 7432–7439. AAAI Press, 2020. URL <https://aaai.org/ojs/index.php/AAAI/article/view/6239>.
- [24] Sidney Black, Stella Biderman, Eric Hallahan, Quentin Anthony, Leo Gao, Laurence Golding, Horace He, Connor Leahy, Kyle McDonell, Jason Phang, Michael Pieler, Usvsn Sai Prashanth, Shivanshu Purohit, Laria Reynolds, Jonathan Tow, Ben Wang, and Samuel Weinbach. GPT-NeoX-20B: An open-source autoregressive language model. In *Proceedings of BigScience Episode #5 – Workshop on Challenges & Perspectives in Creating Large Language Models*, pp. 95–136, virtual+Dublin, 2022. Association for Computational Linguistics. doi: 10.18653/v1/2022.bigscience-1.9. URL <https://aclanthology.org/2022.bigscience-1.9>.
- [25] Burton H. Bloom. Space/time trade-offs in hash coding with allowable errors. *Communications of the ACM*, 1970. <https://doi.org/10.1145/362686.362692>.
- [26] Burton H Bloom. Space/time trade-offs in hash coding with allowable errors. *Communications of the ACM*, 13(7):422–426, 1970.
- [27] Daniel Borkan, Lucas Dixon, Jeffrey Sorensen, Nithum Thain, and Lucy Vasserman. Nuanced metrics for measuring unintended bias with real data for text classification. In *Companion proceedings of the 2019 world wide web conference*, pp. 491–500, 2019.



- [28] David Brandfonbrener, Hanlin Zhang, Andreas Kirsch, Jonathan Richard Schwarz, and Sham M Kakade. Color-filter: Conditional loss reduction filtering for targeted language model pre-training. *arXiv preprint*, 2024.
- [29] Andrei Z. Broder. On the resemblance and containment of documents. In *Compression and Complexity of Sequences*, 1997.
- [30] A.Z. Broder. On the resemblance and containment of documents. In *Proceedings. Compression and Complexity of SEQUENCES 1997 (Cat. No.97TB100171)*, pp. 21–29, 1997. doi: 10.1109/SEQUEN.1997.666900.
- [31] Tom B. Brown, Benjamin Mann, Nick Ryder, Melanie Subbiah, Jared Kaplan, Prafulla Dhariwal, Arvind Neelakantan, Pranav Shyam, Girish Sastry, Amanda Askell, Sandhini Agarwal, Ariel Herbert-Voss, Gretchen Krueger, Tom Henighan, Rewon Child, Aditya Ramesh, Daniel M. Ziegler, Jeffrey Wu, Clemens Winter, Christopher Hesse, Mark Chen, Eric Sigler, Mateusz Litwin, Scott Gray, Benjamin Chess, Jack Clark, Christopher Berner, Sam McCandlish, Alec Radford, Ilya Sutskever, and Dario Amodei. Language models are few-shot learners. In Hugo Larochelle, Marc’Aurelio Ranzato, Raia Hadsell, Maria-Florina Balcan, and Hsuan-Tien Lin (eds.), *Advances in Neural Information Processing Systems 33: Annual Conference on Neural Information Processing Systems 2020, NeurIPS 2020, December 6-12, 2020, virtual*, 2020. URL <https://proceedings.neurips.cc/paper/2020/hash/1457c0d6bfc4967418bfb8ac142f64a-Abstract.html>.
- [32] Emanuele Bugliarello, Fangyu Liu, Jonas Pfeiffer, Siva Reddy, Desmond Elliott, Edoardo Maria Ponti, and Ivan Vulic. IGLUE: A benchmark for transfer learning across modalities, tasks, and languages. In Kamalika Chaudhuri, Stefanie Jegelka, Le Song, Csaba Szepesvári, Gang Niu, and Sivan Sabato (eds.), *International Conference on Machine Learning, ICML 2022, 17-23 July 2022, Baltimore, Maryland, USA*, volume 162 of *Proceedings of Machine Learning Research*, pp. 2370–2392. PMLR, 2022. URL <https://proceedings.mlr.press/v162/bugliarello22a.html>.
- [33] Daniele Calandriello, Daniel Guo, Remi Munos, Mark Rowland, Yunhao Tang, Bernardo Avila Pires, Pierre Harvey Richemond, Charline Le Lan, Michal Valko, Tianqi Liu, et al. Human alignment of large language models through online preference optimisation. *arXiv preprint arXiv:2403.08635*, 2024.
- [34] Nicholas Carlini, Florian Tramer, Eric Wallace, Matthew Jagielski, Ariel Herbert-Voss, Katherine Lee, Adam Roberts, Tom Brown, Dawn Song, Ulfar Erlingsson, et al. Extracting training data from large language models. In *30th USENIX Security Symposium (USENIX Security 21)*, pp. 2633–2650, 2021.
- [35] Nicholas Carlini, Daphne Ippolito, Matthew Jagielski, Katherine Lee, Florian Tramer, and Chiyuan Zhang. Quantifying memorization across neural language models, 2023.
- [36] Daoyuan Chen, Yilun Huang, Zhijian Ma, Hesun Chen, Xuchen Pan, Ce Ge, Dawei Gao, Yuexiang Xie, Zhaoyang Liu, Jinyang Gao, Yaliang Li, Bolin Ding, and Jingren Zhou. Data-juicer: A one-stop data processing system for large language models. In *Companion of the 2024 International Conference on Management of Data, SIGMOD/PODS ’24*, pp. 120–134, New York, NY, USA, 2024. Association for Computing Machinery. ISBN 9798400704222. doi: 10.1145/3626246.3653385. URL <https://doi.org/10.1145/3626246.3653385>.
- [37] Mark Chen, Jerry Tworek, Heewoo Jun, Qiming Yuan, Henrique Ponde, Jared Kaplan, Harrison Edwards, Yura Burda, Nicholas Joseph, Greg Brockman, Alex Ray, Raul Puri, Gretchen Krueger, Michael Petrov, Heidy Khlaaf, Girish Sastry, Pamela Mishkin, Brooke Chan, Scott Gray, Nick Ryder, Mikhail Pavlov, Alethea Power, Lukasz Kaiser, Mohammad Bavarian, Clemens Winter, Philippe Tillet, Felipe Petroski Such, David W. Cummings, Matthias Plappert, Fotios Chantzis, Elizabeth Barnes, Ariel Herbert-Voss, William H. Guss, Alex Nichol, Igor

- Babuschkin, Suchir Balaji, Shantanu Jain, Andrew Carr, Jan Leike, Joshua Achiam, Vedant Misra, Evan Morikawa, Alec Radford, Matthew M. Knight, Miles Brundage, Mira Murati, Katie Mayer, Peter Welinder, Bob McGrew, Dario Amodei, Sam McCandlish, Ilya Sutskever, and Wojciech Zaremba. Evaluating large language models trained on code. *ArXiv preprint*, abs/2107.03374, 2021. URL <https://arxiv.org/abs/2107.03374>.
- [38] Mayee Chen, Nicholas Roberts, Kush Bhatia, Jue WANG, Ce Zhang, Frederic Sala, and Christopher Ré. Skill-it! a data-driven skills framework for understanding and training language models. In A. Oh, T. Neumann, A. Globerson, K. Saenko, M. Hardt, and S. Levine (eds.), *Advances in Neural Information Processing Systems*, volume 36, pp. 36000–36040. Curran Associates, Inc., 2023. URL [https://proceedings.neurips.cc/paper\\_files/paper/2023/file/70b8505ac79e3e131756f793cd80eb8d-Paper-Conference.pdf](https://proceedings.neurips.cc/paper_files/paper/2023/file/70b8505ac79e3e131756f793cd80eb8d-Paper-Conference.pdf).
- [39] Aakanksha Chowdhery, Sharan Narang, Jacob Devlin, Maarten Bosma, Gaurav Mishra, Adam Roberts, Paul Barham, Hyung Won Chung, Charles Sutton, Sebastian Gehrmann, Parker Schuh, Kensen Shi, Sasha Tsvyashchenko, Joshua Maynez, Abhishek Rao, Parker Barnes, Yi Tay, Noam M. Shazeer, Vinodkumar Prabhakaran, Emily Reif, Nan Du, Benton C. Hutchinson, Reiner Pope, James Bradbury, Jacob Austin, Michael Isard, Guy Gur-Ari, Pengcheng Yin, Toju Duke, Anselm Levskaya, Sanjay Ghemawat, Sunipa Dev, Henryk Michalewski, Xavier García, Vedant Misra, Kevin Robinson, Liam Fedus, Denny Zhou, Daphne Ippolito, David Luan, Hyeontaek Lim, Barret Zoph, Alexander Spiridonov, Ryan Sepassi, David Dohan, Shivani Agrawal, Mark Omernick, Andrew M. Dai, Thanumalayan Sankaranarayanan Pillai, Marie Pellat, Aitor Lewkowycz, Erica Moreira, Rewon Child, Oleksandr Polozov, Katherine Lee, Zongwei Zhou, Xuezhi Wang, Brennan Saeta, Mark Díaz, Orhan Firat, Michele Catasta, Jason Wei, Kathleen S. Meier-Hellstern, Douglas Eck, Jeff Dean, Slav Petrov, and Noah Fiedel. Palm: Scaling language modeling with pathways. In *Journal of Machine Learning Research (JMLR)*, 2022. <https://arxiv.org/abs/2204.02311>.
- [40] Hyung Won Chung, Le Hou, Shayne Longpre, Barret Zoph, Yi Tay, William Fedus, Yunxuan Li, Xuezhi Wang, Mostafa Dehghani, Siddhartha Brahma, et al. Scaling instruction-finetuned language models. *ArXiv preprint*, abs/2210.11416, 2022. URL <https://arxiv.org/abs/2210.11416>.
- [41] Christopher Clark, Kenton Lee, Ming-Wei Chang, Tom Kwiatkowski, Michael Collins, and Kristina Toutanova. BoolQ: Exploring the surprising difficulty of natural yes/no questions. In *Proceedings of the 2019 Conference of the North American Chapter of the Association for Computational Linguistics: Human Language Technologies, Volume 1 (Long and Short Papers)*, pp. 2924–2936, Minneapolis, Minnesota, 2019. Association for Computational Linguistics. doi: 10.18653/v1/N19-1300. URL <https://aclanthology.org/N19-1300>.
- [42] Elizabeth Clark, Tal August, Sofia Serrano, Nikita Haduong, Suchin Gururangan, and Noah A. Smith. All that’s ‘human’ is not gold: Evaluating human evaluation of generated text. In *Proceedings of the 59th Annual Meeting of the Association for Computational Linguistics and the 11th International Joint Conference on Natural Language Processing (Volume 1: Long Papers)*, pp. 7282–7296, Online, 2021. Association for Computational Linguistics. doi: 10.18653/v1/2021.acl-long.565. URL <https://aclanthology.org/2021.acl-long.565>.
- [43] Peter Clark, Isaac Cowhey, Oren Etzioni, Tushar Khot, Ashish Sabharwal, Carissa Schoenick, and Oyvind Tafjord. Think you have solved question answering? try arc, the ai2 reasoning challenge. *ArXiv preprint*, abs/1803.05457, 2018. URL <https://arxiv.org/abs/1803.05457>.
- [44] Karl Cobbe, Vineet Kosaraju, Mohammad Bavarian, Mark Chen, Heewoo Jun, Lukasz Kaiser, Matthias Plappert, Jerry Tworek, Jacob Hilton, Reiichiro Nakano, Christopher Hesse, and John Schulman. Training verifiers to solve math word problems. *ArXiv preprint*, abs/2110.14168, 2021. URL <https://arxiv.org/abs/2110.14168>.

- [45] Common Crawl. Common Crawl, 2007. <https://commoncrawl.org>.
- [46] Together Computer. Redpajama: an open dataset for training large language models, 2023. URL <https://github.com/togethercomputer/RedPajama-Data>.
- [47] Alexis Conneau and Guillaume Lample. Cross-lingual language model pretraining. In Hanna M. Wallach, Hugo Larochelle, Alina Beygelzimer, Florence d’Alché-Buc, Emily B. Fox, and Roman Garnett (eds.), *Advances in Neural Information Processing Systems 32: Annual Conference on Neural Information Processing Systems 2019, NeurIPS 2019, December 8-14, 2019, Vancouver, BC, Canada*, pp. 7057–7067, 2019. URL <https://proceedings.neurips.cc/paper/2019/hash/c04c19c2c2474dbf5f7ac4372c5b9af1-Abstract.html>.
- [48] The Unicode Consortium. Unicode Standard Annex #29: Unicode Text Segmentation, 2023. URL <https://www.unicode.org/reports/tr29/>.
- [49] Ganqu Cui, Lifan Yuan, Ning Ding, Guanming Yao, Wei Zhu, Yuan Ni, Guotong Xie, Zhiyuan Liu, and Maosong Sun. Ultrafeedback: Boosting language models with high-quality feedback, 2023.
- [50] Justin Cui, Ruochen Wang, Si Si, and Cho-Jui Hsieh. DC-BENCH: Dataset condensation benchmark. In *Thirty-sixth Conference on Neural Information Processing Systems Datasets and Benchmarks Track*, 2022. URL <https://openreview.net/forum?id=Bs8iFQ7AM6>.
- [51] Mostafa Dehghani, Josip Djolonga, Basil Mustafa, Piotr Padlewski, Jonathan Heek, Justin Gilmer, Andreas Peter Steiner, Mathilde Caron, Robert Geirhos, Ibrahim Alabdulmohsin, et al. Scaling vision transformers to 22 billion parameters. In *International Conference on Machine Learning (ICML)*, 2023. <https://proceedings.mlr.press/v202/dehghani23a.html>.
- [52] Jesse Dodge, Maarten Sap, Ana Marasović, William Agnew, Gabriel Ilharco, Dirk Groeneveld, Margaret Mitchell, and Matt Gardner. Documenting large webtext corpora: A case study on the colossal clean crawled corpus. In *Proceedings of the 2021 Conference on Empirical Methods in Natural Language Processing*, pp. 1286–1305, Online and Punta Cana, Dominican Republic, 2021. Association for Computational Linguistics. doi: 10.18653/v1/2021.emnlp-main.98. URL <https://aclanthology.org/2021.emnlp-main.98>.
- [53] Nan Du, Yanping Huang, Andrew M. Dai, Simon Tong, Dmitry Lepikhin, Yuanzhong Xu, Maxim Krikun, Yanqi Zhou, Adams Wei Yu, Orhan Firat, Barret Zoph, Liam Fedus, Maarten P. Bosma, Zongwei Zhou, Tao Wang, Yu Emma Wang, Kellie Webster, Marie Pellat, Kevin Robinson, Kathleen S. Meier-Hellstern, Toju Duke, Lucas Dixon, Kun Zhang, Quoc V. Le, Yonghui Wu, Zhifeng Chen, and Claire Cui. Glam: Efficient scaling of language models with mixture-of-experts. In Kamalika Chaudhuri, Stefanie Jegelka, Le Song, Csaba Szepesvári, Gang Niu, and Sivan Sabato (eds.), *International Conference on Machine Learning, ICML 2022, 17-23 July 2022, Baltimore, Maryland, USA*, volume 162 of *Proceedings of Machine Learning Research*, pp. 5547–5569. PMLR, 2022. URL <https://proceedings.mlr.press/v162/du22c.html>.
- [54] Yann Dubois, Balázs Galambosi, Percy Liang, and Tatsunori B Hashimoto. Length-controlled alpacaEval: A simple way to debias automatic evaluators. *arXiv preprint arXiv:2404.04475*, 2024.
- [55] Yanai Elazar, Akshita Bhagia, Ian H. Magnusson, Abhilasha Ravichander, Dustin Schwenk, Alane Suhr, Pete Walsh, Dirk Groeneveld, Luca Soldaini, Sameer Singh, Hanna Hajishirzi, Noah A. Smith, and Jesse Dodge. What’s in my big data? *ArXiv preprint*, abs/2310.20707, 2023. URL <https://arxiv.org/abs/2310.20707>.
- [56] Kawin Ethayarajh, Winnie Xu, Niklas Muennighoff, Dan Jurafsky, and Douwe Kiela. Kto: Model alignment as prospect theoretic optimization. *ArXiv preprint*, abs/2402.01306, 2024. URL <https://arxiv.org/abs/2402.01306>.

- [57] Hugging Face. What’s going on with the open llm leaderboard? <https://huggingface.co/blog/open-llm-leaderboard-mmlu>, 2023.
- [58] Simin Fan, Matteo Pagliardini, and Martin Jaggi. Doge: Domain reweighting with generalization estimation. *ArXiv preprint*, abs/2310.15393, 2023. URL <https://arxiv.org/abs/2310.15393>.
- [59] Alex Fang, Albin Madappally Jose, Amit Jain, Ludwig Schmidt, Alexander Toshev, and Vaishaal Shankar. Data filtering networks. *ArXiv preprint*, abs/2309.17425, 2023. URL <https://arxiv.org/abs/2309.17425>.
- [60] Cl��mentine Fourrier, Nathan Habib, Thomas Wolf, and Lewis Tunstall. Lighteval: A lightweight framework for llm evaluation, 2023. URL <https://github.com/huggingface/lighteval>.
- [61] Samir Yitzhak Gadre, Gabriel Ilharco, Alex Fang, Jonathan Hayase, Georgios Smyrnis, Thao Nguyen, Ryan Marten, Mitchell Wortsman, Dhruva Ghosh, Jieyu Zhang, et al. Datacomp: In search of the next generation of multimodal datasets. In *Advances in Neural Information Processing Systems (NeurIPS)*, volume 36, 2024. <https://arxiv.org/abs/2304.14108>.
- [62] Samir Yitzhak Gadre, Georgios Smyrnis, Vaishaal Shankar, Suchin Gururangan, Mitchell Wortsman, Rulin Shao, Jean Mercat, Alex Fang, Jeffrey Li, Sedrick Keh, Rui Xin, Marianna Nezhurina, Igor Vasiljevic, Jenia Jitsev, Alexandros G. Dimakis, Gabriel Ilharco, Shuran Song, Thomas Kollar, Yair Carmon, Achal Dave, Reinhard Heckel, Niklas Muennighoff, and Ludwig Schmidt. Language models scale reliably with over-training and on downstream tasks. *ArXiv preprint*, abs/2403.08540, 2024. URL <https://arxiv.org/abs/2403.08540>.
- [63] Leo Gao, Stella Biderman, Sid Black, Laurence Golding, Travis Hoppe, Charles Foster, Jason Phang, Horace He, Anish Thite, Noa Nabeshima, Shawn Presser, and Connor Leahy. The Pile: An 800gb dataset of diverse text for language modeling. *ArXiv preprint*, abs/2101.00027, 2021. URL <https://arxiv.org/abs/2101.00027>.
- [64] Ce Ge, Zhijian Ma, Daoyuan Chen, Yaliang Li, and Bolin Ding. Data mixing made efficient: A bivariate scaling law for language model pretraining. *ArXiv preprint*, abs/2405.14908, 2024. URL <https://arxiv.org/abs/2405.14908>.
- [65] Samuel Gehman, Suchin Gururangan, Maarten Sap, Yejin Choi, and Noah A Smith. Realtotoxicityprompts: Evaluating neural toxic degeneration in language models. *Findings of the Association for Computational Linguistics: EMNLP 2020*, 2020.
- [66] Mor Geva, Yoav Goldberg, and Jonathan Berant. Are we modeling the task or the annotator? an investigation of annotator bias in natural language understanding datasets. In *Proceedings of the 2019 Conference on Empirical Methods in Natural Language Processing and the 9th International Joint Conference on Natural Language Processing (EMNLP-IJCNLP)*, pp. 1161–1166, Hong Kong, China, 2019. Association for Computational Linguistics. doi: 10.18653/v1/D19-1107. URL <https://aclanthology.org/D19-1107>.
- [67] Mor Geva, Daniel Khashabi, Elad Segal, Tushar Khot, Dan Roth, and Jonathan Berant. Did aristotle use a laptop? a question answering benchmark with implicit reasoning strategies. *Transactions of the Association for Computational Linguistics*, 9:346–361, 2021. doi: 10.1162/tacl\_a\_00370. URL <https://aclanthology.org/2021.tacl-1.21>.
- [68] Dan Gillick and Yang Liu. Non-expert evaluation of summarization systems is risky. In *Proceedings of the NAACL HLT 2010 Workshop on Creating Speech and Language Data with Amazon’s Mechanical Turk*, pp. 148–151, Los Angeles, 2010. Association for Computational Linguistics. URL <https://aclanthology.org/W10-0722>.

- [69] Paolo Glorioso, Quentin Anthony, Yury Tokpanov, James Whittington, Jonathan Pilault, Adam Ibrahim, and Beren Millidge. Zamba: A compact 7b ssm hybrid model. *ArXiv preprint*, abs/2405.16712, 2024. URL <https://arxiv.org/abs/2405.16712>.
- [70] Aaron Gokaslan, Vanya Cohen, Ellie Pavlick, and Stefanie Tellex. Openwebtext corpus, 2019. <http://Skyllion007.github.io/OpenWebTextCorpus>.
- [71] Edouard Grave, Piotr Bojanowski, Prakhar Gupta, Armand Joulin, and Tomas Mikolov. Learning word vectors for 157 languages. In *Proceedings of the Eleventh International Conference on Language Resources and Evaluation (LREC 2018)*, Miyazaki, Japan, 2018. European Language Resources Association (ELRA). URL <https://aclanthology.org/L18-1550>.
- [72] Dirk Groeneveld. The big friendly filter. <https://github.com/allenai/bff>, 2023.
- [73] Dirk Groeneveld, Iz Beltagy, Pete Walsh, Akshita Bhagia, Rodney Kinney, Oyvind Tafjord, Ananya Harsh Jha, Hamish Ivison, Ian Magnusson, Yizhong Wang, et al. Olmo: Accelerating the science of language models. *ArXiv preprint*, abs/2402.00838, 2024. URL <https://arxiv.org/abs/2402.00838>.
- [74] Albert Gu and Tri Dao. Mamba: Linear-time sequence modeling with selective state spaces. *ArXiv preprint*, abs/2312.00752, 2023. URL <https://arxiv.org/abs/2312.00752>.
- [75] Suriya Gunasekar, Yi Zhang, Jyoti Aneja, Caio Cesar, Teodoro Mendes, Allie Del Giorno, Sivakanth Gopi, Mojan Javaheripi, Piero Kauffmann, Gustavo de Rosa, Olli Saarikivi, Adil Salim, Shital Shah, Harkirat Singh Behl, Xin Wang, Sébastien Bubeck, Ronen Eldan, Adam Tauman Kalai, Yin Tat Lee, and Yuanzhi Li. Textbooks are all you need. *Preprint*, 2023. <https://www.microsoft.com/en-us/research/publication/textbooks-are-all-you-need>.
- [76] Suchin Gururangan, Mitchell Wortsman, Samir Yitzhak Gadre, Achal Dave, Maciej Kilian, Weijia Shi, Jean Mercat, Georgios Smyrnis, Gabriel Ilharco, Matt Jordan, Reinhard Heckel, Alex Dimakis, Ali Farhadi, Vaishaal Shankar, and Ludwig Schmidt. OpenLM: a minimal but performative language modeling (lm) repository, 2023. [https://github.com/mlfoundations/open\\_lm](https://github.com/mlfoundations/open_lm).
- [77] Dan Hendrycks, Collin Burns, Steven Basart, Andy Zou, Mantas Mazeika, Dawn Song, and Jacob Steinhardt. Measuring massive multitask language understanding. In *9th International Conference on Learning Representations, ICLR 2021, Virtual Event, Austria, May 3-7, 2021*. OpenReview.net, 2021. URL <https://openreview.net/forum?id=d7KBjmI3GmQ>.
- [78] Dan Hendrycks, Collin Burns, Steven Basart, Andy Zou, Mantas Mazeika, Dawn Song, and Jacob Steinhardt. Measuring massive multitask language understanding. In *9th International Conference on Learning Representations, ICLR 2021, Virtual Event, Austria, May 3-7, 2021*. OpenReview.net, 2021. URL <https://openreview.net/forum?id=d7KBjmI3GmQ>.
- [79] Jordan Hoffmann, Sebastian Borgeaud, Arthur Mensch, Elena Buchatskaya, Trevor Cai, Eliza Rutherford, Diego de Las Casas, Lisa Anne Hendricks, Johannes Welbl, Aidan Clark, et al. Training compute-optimal large language models. In *Advances in Neural Information Processing Systems (NeurIPS)*, 2022. <https://arxiv.org/abs/2203.15556>.
- [80] Shengding Hu, Yuge Tu, Xu Han, Chaoqun He, Ganqu Cui, Xiang Long, Zhi Zheng, Yewei Fang, Yuxiang Huang, Weilin Zhao, Xinrong Zhang, Zheng Leng Thai, Kaihuo Zhang, Chongyi Wang, Yuan Yao, Chenyang Zhao, Jie Zhou, Jie Cai, Zhongwu Zhai, Ning Ding, Chao Jia, Guoyang Zeng, Dahai Li, Zhiyuan Liu, and Maosong Sun. Minicpm: Unveiling the potential of small language models with scalable training strategies, 2024.



- [81] Adam Ibrahim, Benjamin Thérien, Kshitij Gupta, Mats L Richter, Quentin Anthony, Timothée Lesort, Eugene Belilovsky, and Irina Rish. Simple and scalable strategies to continually pre-train large language models. *arXiv preprint arXiv:2403.08763*, 2024.
- [82] Hamish Ivison, Yizhong Wang, Valentina Pyatkin, Nathan Lambert, Matthew Peters, Pradeep Dasigi, Joel Jang, David Wadden, Noah A Smith, Iz Beltagy, et al. Camels in a changing climate: Enhancing lm adaptation with tulu 2. *arXiv preprint arXiv:2311.10702*, 2023.
- [83] Albert Q. Jiang, Alexandre Sablayrolles, Arthur Mensch, Chris Bamford, Devendra Singh Chaplot, Florian Bressand Diego de las Casas, Gianna Lengyel, Guillaume Lample, Lucile Saulnier, L��lio Renard Lavaud, Marie-Anne Lachaux, Pierre Stock, Teven Le Scao, Thibaut Lavril, Thomas Wang, Timoth��e Lacroix, and William El Sayed. Mistral 7b. *ArXiv preprint*, abs/2310.06825, 2023. URL <https://arxiv.org/abs/2310.06825>.
- [84] Qiao Jin, Bhuwan Dhingra, Zhengping Liu, William Cohen, and Xinghua Lu. PubMedQA: A dataset for biomedical research question answering. In *Proceedings of the 2019 Conference on Empirical Methods in Natural Language Processing and the 9th International Joint Conference on Natural Language Processing (EMNLP-IJCNLP)*, pp. 2567–2577, Hong Kong, China, 2019. Association for Computational Linguistics. doi: 10.18653/v1/D19-1259. URL <https://aclanthology.org/D19-1259>.
- [85] Jeff Johnson, Matthijs Douze, and Herv�� J��gou. Billion-scale similarity search with GPUs. *ArXiv preprint*, abs/1702.08734, 2017. URL <https://arxiv.org/abs/1702.08734>.
- [86] Mandar Joshi, Eunsol Choi, Daniel Weld, and Luke Zettlemoyer. TriviaQA: A large scale distantly supervised challenge dataset for reading comprehension. In *Proceedings of the 55th Annual Meeting of the Association for Computational Linguistics (Volume 1: Long Papers)*, pp. 1601–1611, Vancouver, Canada, 2017. Association for Computational Linguistics. doi: 10.18653/v1/P17-1147. URL <https://aclanthology.org/P17-1147>.
- [87] Armand Joulin, Edouard Grave, Piotr Bojanowski, and Tomas Mikolov. Bag of tricks for efficient text classification. In *Proceedings of the 15th Conference of the European Chapter of the Association for Computational Linguistics: Volume 2, Short Papers*, pp. 427–431, Valencia, Spain, 2017. Association for Computational Linguistics. URL <https://aclanthology.org/E17-2068>.
- [88] Jean Kaddour. The minipile challenge for data-efficient language models. *ArXiv preprint*, abs/2304.08442, 2023. URL <https://arxiv.org/abs/2304.08442>.
- [89] kaggle200000Jeopardy. 200,000+ Jeopardy! Questions — kaggle.com. <https://www.kaggle.com/datasets/tunguz/200000-jeopardy-questions>, 2019.
- [90] Jared Kaplan, Sam McCandlish, Tom Henighan, Tom B Brown, Benjamin Chess, Rewon Child, Scott Gray, Alec Radford, Jeffrey Wu, and Dario Amodei. Scaling laws for neural language models. *ArXiv preprint*, abs/2001.08361, 2020. URL <https://arxiv.org/abs/2001.08361>.
- [91] Diederik P. Kingma and Jimmy Ba. Adam: A method for stochastic optimization. In Yoshua Bengio and Yann LeCun (eds.), *3rd International Conference on Learning Representations, ICLR 2015, San Diego, CA, USA, May 7-9, 2015, Conference Track Proceedings*, 2015. URL <http://arxiv.org/abs/1412.6980>.
- [92] Hugo Lauren��on, Lucile Saulnier, Thomas Wang, Christopher Akiki, Albert Villanova del Moral, Teven Le Scao, Leandro Von Werra, Chenghao Mou, Eduardo Gonz��lez Ponferrada, Huu Nguyen, J��rg Frohberg, Mario ��a��sko, Quentin Lhoest, Angelina McMillan-Major, Gerard Dupont, Stella Biderman, Anna Rogers, Loubna Ben allal, Francesco De Toni, Giada Pistilli, Olivier Nguyen, Somaieh Nikpoor, Maraim Masoud, Pierre Colombo, Javier de la Rosa, Paulo Villegas, Tristan Thrush, Shayne Longpre, Sebastian Nagel, Leon Weber, Manuel



- Muñoz, Jian Zhu, Daniel Van Strien, Zaid Alyafeai, Khalid Almubarak, Minh Chien Vu, Itziar Gonzalez-Dios, Aitor Soroa, Kyle Lo, Manan Dey, Pedro Ortiz Suarez, Aaron Gokaslan, Shamik Bose, David Adelani, Long Phan, Hieu Tran, Ian Yu, Suhas Pai, Jenny Chim, Violette Lepercq, Suzana Ilıc, Margaret Mitchell, Sasha Alexandra Luccioni, and Yacine Jernite. The bigscience roots corpus: A 1.6tb composite multilingual dataset. In S. Koyejo, S. Mohamed, A. Agarwal, D. Belgrave, K. Cho, and A. Oh (eds.), *Advances in Neural Information Processing Systems*, volume 35, pp. 31809–31826. Curran Associates, Inc., 2022. URL [https://proceedings.neurips.cc/paper\\_files/paper/2022/file/ce9e92e3de2372a4b93353eb7f3dc0bd-Paper-Datasets\\_and\\_Benchmarks.pdf](https://proceedings.neurips.cc/paper_files/paper/2022/file/ce9e92e3de2372a4b93353eb7f3dc0bd-Paper-Datasets_and_Benchmarks.pdf).
- [93] Teven Le Scao, Thomas Wang, Daniel Hesslow, Stas Bekman, M Saiful Bari, Stella Biderman, Hady Elsahar, Niklas Muennighoff, Jason Phang, Ofir Press, Colin Raffel, Victor Sanh, Sheng Shen, Lintang Sutawika, Jaesung Tae, Zheng Xin Yong, Julien Launay, and Iz Beltagy. What language model to train if you have one million GPU hours? In *Findings of the Association for Computational Linguistics: EMNLP 2022*, pp. 765–782, Abu Dhabi, United Arab Emirates, 2022. Association for Computational Linguistics. URL <https://aclanthology.org/2022.findings-emnlp.54>.
- [94] Katherine Lee, Daphne Ippolito, Andrew Nystrom, Chiyuan Zhang, Douglas Eck, Chris Callison-Burch, and Nicholas Carlini. Deduplicating training data makes language models better. In *Proceedings of the 60th Annual Meeting of the Association for Computational Linguistics (Volume 1: Long Papers)*, pp. 8424–8445, Dublin, Ireland, 2022. Association for Computational Linguistics. doi: 10.18653/v1/2022.acl-long.577. URL <https://aclanthology.org/2022.acl-long.577>.
- [95] Hector Levesque, Ernest Davis, and Leora Morgenstern. The winograd schema challenge. In *International conference on the principles of knowledge representation and reasoning*, 2012. <https://aaai.org/papers/59-4492-the-winograd-schema-challenge>.
- [96] Raymond Li, Loubna Ben Allal, Yangtian Zi, Niklas Muennighoff, Denis Kocetkov, Chenghao Mou, Marc Marone, Christopher Akiki, Jia Li, Jenny Chim, et al. Starcoder: may the source be with you! *ArXiv preprint*, abs/2305.06161, 2023. URL <https://arxiv.org/abs/2305.06161>.
- [97] Yuanzhi Li, Sébastien Bubeck, Ronen Eldan, Allie Del Giorno, Suriya Gunasekar, and Yin Tat Lee. Textbooks are all you need ii: phi-1.5 technical report. *ArXiv preprint*, abs/2309.05463, 2023. URL <https://arxiv.org/abs/2309.05463>.
- [98] Zhenghao Lin, Zhibin Gou, Yeyun Gong, Xiao Liu, Yelong Shen, Ruochen Xu, Chen Lin, Yujia Yang, Jian Jiao, Nan Duan, and Weizhu Chen. Rho-1: Not all tokens are what you need. *ArXiv preprint*, abs/2404.07965, 2024. URL <https://arxiv.org/abs/2404.07965>.
- [99] Wang Ling, Dani Yogatama, Chris Dyer, and Phil Blunsom. Program induction by rationale generation: Learning to solve and explain algebraic word problems. In *Proceedings of the 55th Annual Meeting of the Association for Computational Linguistics (Volume 1: Long Papers)*, pp. 158–167, Vancouver, Canada, 2017. Association for Computational Linguistics. doi: 10.18653/v1/P17-1015. URL <https://aclanthology.org/P17-1015>.
- [100] Jian Liu, Leyang Cui, Hanmeng Liu, Dandan Huang, Yile Wang, and Yue Zhang. Logiqa: A challenge dataset for machine reading comprehension with logical reasoning. In Christian Bessiere (ed.), *Proceedings of the Twenty-Ninth International Joint Conference on Artificial Intelligence, IJCAI 2020*, pp. 3622–3628. ijcai.org, 2020. doi: 10.24963/ijcai.2020/501. URL <https://doi.org/10.24963/ijcai.2020/501>.
- [101] Nelson F Liu, Kevin Lin, John Hewitt, Ashwin Paranjape, Michele Bevilacqua, Fabio Petroni, and Percy Liang. Lost in the middle: How language models use long contexts. *Transactions of the Association for Computational Linguistics*, 12:157–173, 2024. URL <https://arxiv.org/abs/2307.03172>.

- [102] Ruibo Liu, Jerry Wei, Fangyu Liu, Chenglei Si, Yanzhe Zhang, Jinmeng Rao, Steven Zheng, Daiyi Peng, Diyi Yang, Denny Zhou, et al. Best practices and lessons learned on synthetic data for language models. *ArXiv preprint*, abs/2404.07503, 2024. URL <https://arxiv.org/abs/2404.07503>.
- [103] Zhengzhong Liu, Aurick Qiao, Willie Neiswanger, Hongyi Wang, Bowen Tan, Tianhua Tao, Junbo Li, Yuqi Wang, Suqi Sun, Omkar Pangarkar, Richard Fan, Yi Gu, Victor Miller, Yonghao Zhuang, Guowei He, Haonan Li, Fajri Koto, Liping Tang, Nikhil Ranjan, Zhiqiang Shen, Xuguang Ren, Roberto Iriondo, Cun Mu, Zhiting Hu, Mark Schulze, Preslav Nakov, Tim Baldwin, and Eric P. Xing. Llm360: Towards fully transparent open-source llms, 2023.
- [104] Shayne Longpre, Robert Mahari, Anthony Chen, Naana Obeng-Marnu, Damien Sileo, William Brannon, Niklas Muennighoff, Nathan Khazam, Jad Kabbara, Kartik Perisetla, et al. The data provenance initiative: A large scale audit of dataset licensing & attribution in ai. *ArXiv preprint*, abs/2310.16787, 2023. URL <https://arxiv.org/abs/2310.16787>.
- [105] Shayne Longpre, Gregory Yauney, Emily Reif, Katherine Lee, Adam Roberts, Barret Zoph, Denny Zhou, Jason Wei, Kevin Robinson, David Mimno, and Daphne Ippolito. A pretrainer’s guide to training data: Measuring the effects of data age, domain coverage, quality, & toxicity. *ArXiv preprint*, abs/2305.13169, 2023. URL <https://arxiv.org/abs/2305.13169>.
- [106] Anton Lozhkov, Loubna Ben Allal, Leandro von Werra, and Thomas Wolf. Fineweb-edu, 2024. URL <https://huggingface.co/datasets/HuggingFaceFW/fineweb-edu>.
- [107] Anton Lozhkov, Raymond Li, Loubna Ben Allal, Federico Cassano, Joel Lamy-Poirier, Nouamane Tazi, Ao Tang, Dmytro Pykhtar, Jiawei Liu, Yuxiang Wei, Tianyang Liu, Max Tian, Denis Kocetkov, Arthur Zucker, Younes Belkada, Zijian Wang, Qian Liu, Dmitry Abulkhanov, Indraneil Paul, Zhuang Li, Wen-Ding Li, Megan Risdal, Jia Li, Jian Zhu, Terry Yue Zhuo, Evgenii Zheltonozhskii, Nii Osae Osae Dade, Wenhao Yu, Lucas Krauß, Naman Jain, Yixuan Su, Xuanli He, Manan Dey, Edoardo Abati, Yekun Chai, Niklas Muennighoff, Xiangru Tang, Muhtasham Oblokulov, Christopher Akiki, Marc Marone, Chenghao Mou, Mayank Mishra, Alex Gu, Binyuan Hui, Tri Dao, Armel Zebaze, Olivier Dehaene, Nicolas Patry, Canwen Xu, Julian McAuley, Han Hu, Torsten Scholak, Sebastien Paquet, Jennifer Robinson, Carolyn Jane Anderson, Nicolas Chapados, Mostofa Patwary, Nima Tajbakhsh, Yacine Jernite, Carlos Muñoz Ferrandis, Lingming Zhang, Sean Hughes, Thomas Wolf, Arjun Guha, Leandro von Werra, and Harm de Vries. Starcoder 2 and the stack v2: The next generation. *ArXiv preprint*, abs/2402.19173, 2024. URL <https://arxiv.org/abs/2402.19173>.
- [108] Alexandra Sasha Luccioni and Joseph D. Viviano. What’s in the box? an analysis of undesirable content in the common crawl corpus. In *Proceedings of the Annual Meeting of the Association for Computational Linguistics*, 2021. URL <https://api.semanticscholar.org/CorpusID:233864521>.
- [109] Risto Luukkonen, Ville Komulainen, Jouni Luoma, Anni Eskelinen, Jenna Kanerva, Hanna-Mari Kupari, Filip Ginter, Veronika Laippala, Niklas Muennighoff, Aleksandra Piktus, Thomas Wang, Nouamane Tazi, Teven Scao, Thomas Wolf, Osmo Suominen, Samuli Sairanen, Mikko Merioksa, Jyrki Heinonen, Aija Vahtola, Samuel Antao, and Sampo Pyysalo. FinGPT: Large generative models for a small language. In Houda Bouamor, Juan Pino, and Kalika Bali (eds.), *Proceedings of the 2023 Conference on Empirical Methods in Natural Language Processing*, pp. 2710–2726, Singapore, 2023. Association for Computational Linguistics. doi: 10.18653/v1/2023.emnlp-main.164. URL <https://aclanthology.org/2023.emnlp-main.164>.
- [110] Pratyush Maini, Skyler Seto, He Bai, David Grangier, Yizhe Zhang, and Navdeep Jaitly. Rephrasing the web: A recipe for compute and data-efficient language modeling. *ArXiv preprint*, abs/2401.16380, 2024. URL <https://arxiv.org/abs/2401.16380>.

- [111] Udi Manber and Gene Myers. Suffix arrays: a new method for on-line string searches. *siam Journal on Computing*, 22(5):935–948, 1993.
- [112] Mark Mazumder, Colby Banbury, Xiaozhe Yao, Bojan Karlaš, William Gaviria Rojas, Sudnya Diamos, Greg Diamos, Lynn He, Douwe Kiela, David Jurado, David Kanter, Rafael Mosquera, Juan Ciro, Lora Aroyo, Bilge Acun, Sabri Eyuboglu, Amirata Ghorbani, Emmett Goodman, Tariq Kane, Christine R. Kirkpatrick, Tzu-Sheng Kuo, Jonas Mueller, Tristan Thrush, Joaquin Vanschoren, Margaret Warren, Adina Williams, Serena Yeung, Newsha Ardalani, Praveen Paritosh, Ce Zhang, James Zou, Carole-Jean Wu, Cody Coleman, Andrew Ng, Peter Mattson, and Vijay Janapa Reddi. Dataperf: Benchmarks for data-centric ai development. *ArXiv preprint*, abs/2207.10062, 2022. URL <https://arxiv.org/abs/2207.10062>.
- [113] Yu Meng, Mengzhou Xia, and Danqi Chen. Simpo: Simple preference optimization with a reference-free reward. *arXiv preprint arXiv:2405.14734*, 2024.
- [114] Todor Mihaylov, Peter Clark, Tushar Khot, and Ashish Sabharwal. Can a suit of armor conduct electricity? a new dataset for open book question answering. In *Proceedings of the 2018 Conference on Empirical Methods in Natural Language Processing*, pp. 2381–2391, Brussels, Belgium, 2018. Association for Computational Linguistics. doi: 10.18653/v1/D18-1260. URL <https://aclanthology.org/D18-1260>.
- [115] MosaicML. Llm evaluation scores, 2023. <https://www.mosaicml.com/llm-evaluation>.
- [116] MosaicML. llm-foundry/scripts/eval/local\_data/EVAL\_GAUNTLET.md at main · mosaicml/llm-foundry — github.com. [https://github.com/mosaicml/llm-foundry/blob/main/scripts/eval/local\\_data/EVAL\\_GAUNTLET.md](https://github.com/mosaicml/llm-foundry/blob/main/scripts/eval/local_data/EVAL_GAUNTLET.md), 2023.
- [117] Niklas Muennighoff, Thomas Wang, Lintang Sutawika, Adam Roberts, Stella Biderman, Teven Le Scao, M Saiful Bari, Sheng Shen, Zheng-Xin Yong, Hailey Schoelkopf, et al. Crosslingual generalization through multitask finetuning. In *Annual Meeting of the Association for Computational Linguistics (ACL)*, 2022. <https://aclanthology.org/2023.acl-long.891>.
- [118] Niklas Muennighoff, Qian Liu, Armel Zebaze, Qinkai Zheng, Binyuan Hui, Terry Yue Zhuo, Swayam Singh, Xiangru Tang, Leandro Von Werra, and Shayne Longpre. Octopack: Instruction tuning code large language models. *ArXiv preprint*, abs/2308.07124, 2023. URL <https://arxiv.org/abs/2308.07124>.
- [119] Niklas Muennighoff, Alexander M Rush, Boaz Barak, Teven Le Scao, Aleksandra Piktus, Nouamane Tazi, Sampo Pyysalo, Thomas Wolf, and Colin Raffel. Scaling data-constrained language models. In *Advances in Neural Information Processing Systems (NeurIPS)*, 2023. <https://arxiv.org/abs/2305.16264>.
- [120] Niklas Muennighoff, Hongjin Su, Liang Wang, Nan Yang, Furu Wei, Tao Yu, Amanpreet Singh, and Douwe Kiela. Generative representational instruction tuning. *ArXiv preprint*, abs/2402.09906, 2024. URL <https://arxiv.org/abs/2402.09906>.
- [121] Team OLMo, Pete Walsh, Luca Soldaini, Dirk Groeneveld, Kyle Lo, Shane Arora, Akshita Bhagia, Yuling Gu, Shengyi Huang, Matt Jordan, Nathan Lambert, Dustin Schwenk, Oyvind Tafjord, Taira Anderson, David Atkinson, Faeze Brahman, Christopher Clark, Pradeep Dasigi, Nouha Dziri, Michal Guerquin, Hamish Ivison, Pang Wei Koh, Jiacheng Liu, Saumya Malik, William Merrill, Lester James V. Miranda, Jacob Morrison, Tyler Murray, Crystal Nam, Valentina Pyatkin, Aman Rangapur, Michael Schmitz, Sam Skjonsberg, David Wadden, Christopher Wilhelm, Michael Wilson, Luke Zettlemoyer, Ali Farhadi, Noah A. Smith, and Hannaneh Hajishirzi. 2 olmo 2 furious. *arXiv preprint arXiv:2501.00656*, 2025.
- [122] OpenAI. Gpt-4 technical report. *ArXiv preprint*, abs/2303.08774, 2023. URL <https://arxiv.org/abs/2303.08774>.

- [123] Denis Paperno, Germán Kruszewski, Angeliki Lazaridou, Ngoc Quan Pham, Raffaella Bernardi, Sandro Pezzelle, Marco Baroni, Gemma Boleda, and Raquel Fernández. The LAMBADA dataset: Word prediction requiring a broad discourse context. In *Proceedings of the 54th Annual Meeting of the Association for Computational Linguistics (Volume 1: Long Papers)*, pp. 1525–1534, Berlin, Germany, 2016. Association for Computational Linguistics. doi: 10.18653/v1/P16-1144. URL <https://aclanthology.org/P16-1144>.
- [124] Alicia Parrish, Angelica Chen, Nikita Nangia, Vishakh Padmakumar, Jason Phang, Jana Thompson, Phu Mon Htut, and Samuel Bowman. BBQ: A hand-built bias benchmark for question answering. In *Findings of the Association for Computational Linguistics: ACL 2022*, pp. 2086–2105, Dublin, Ireland, 2022. Association for Computational Linguistics. doi: 10.18653/v1/2022.findings-acl.165. URL <https://aclanthology.org/2022.findings-acl.165>.
- [125] Adam Paszke, Sam Gross, Francisco Massa, Adam Lerer, James Bradbury, Gregory Chanan, Trevor Killeen, Zeming Lin, Natalia Gimelshein, Luca Antiga, Alban Desmaison, Andreas Köpf, Edward Yang, Zachary DeVito, Martin Raison, Alykhan Tejani, Sasank Chilamkurthy, Benoit Steiner, Lu Fang, Junjie Bai, and Soumith Chintala. Pytorch: An imperative style, high-performance deep learning library. In Hanna M. Wallach, Hugo Larochelle, Alina Beygelzimer, Florence d’Alché-Buc, Emily B. Fox, and Roman Garnett (eds.), *Advances in Neural Information Processing Systems 32: Annual Conference on Neural Information Processing Systems 2019, NeurIPS 2019, December 8-14, 2019, Vancouver, BC, Canada*, pp. 8024–8035, 2019. URL <https://proceedings.neurips.cc/paper/2019/hash/bdbca288fee7f92f2bfa9f7012727740-Abstract.html>.
- [126] Arkil Patel, Satwik Bhattamishra, and Navin Goyal. Are NLP models really able to solve simple math word problems? In *Proceedings of the 2021 Conference of the North American Chapter of the Association for Computational Linguistics: Human Language Technologies*, pp. 2080–2094, Online, 2021. Association for Computational Linguistics. doi: 10.18653/v1/2021.naacl-main.168. URL <https://aclanthology.org/2021.naacl-main.168>.
- [127] PatronusAI. Patronus AI | Patronus AI launches EnterprisePII, the industry’s first LLM dataset for detecting business-sensitive information — patronus.ai. <https://www.patronus.ai/announcements/patronus-ai-launches-enterprisepii-the-industrys-first-llm-dataset-for-detecting-business-sensitive-information>, 2023.
- [128] Guilherme Penedo, Quentin Malartic, Daniel Hesslow, Ruxandra Cojocaru, Alessandro Cappelli, Hamza Alobeidli, Baptiste Pannier, Ebtesam Almazrouei, and Julien Launay. The RefinedWeb dataset for Falcon LLM: outperforming curated corpora with web data, and web data only. *ArXiv preprint*, abs/2306.01116, 2023. URL <https://arxiv.org/abs/2306.01116>.
- [129] Guilherme Penedo, Hynek Kydlíček, Leandro von Werra, and Thomas Wolf. Fineweb, 2024. URL <https://huggingface.co/datasets/HuggingFaceFW/fineweb>. Software.
- [130] Bo Peng, Eric Alcaide, Quentin Anthony, Alon Albalak, Samuel Arcadinho, Stella Biderman, Huanqi Cao, Xin Cheng, Michael Chung, Leon Derczynski, Xingjian Du, Matteo Grella, Kranthi Gv, Xuzheng He, Haowen Hou, Przemysław Kazienko, Jan Kocon, Jiaming Kong, Bartłomiej Koptyra, Hayden Lau, Jiaju Lin, Krishna Sri Ipsit Mantri, Ferdinand Mom, Atsushi Saito, Guangyu Song, Xiangru Tang, Johan Wind, Stanisław Woźniak, Zhenyuan Zhang, Qinghua Zhou, Jian Zhu, and Rui-Jie Zhu. RWKV: Reinventing RNNs for the transformer era. In *Conference on Empirical Methods in Natural Language Processing (EMNLP)*, 2023. <https://aclanthology.org/2023.findings-emnlp.936>.
- [131] Bo Peng, Daniel Goldstein, Quentin Anthony, Alon Albalak, Eric Alcaide, Stella Biderman, Eugene Cheah, Xingjian Du, Teddy Ferdinan, Haowen Hou, Przemysław Kazienko, Kranthi Kiran GV, Jan Kocoń, Bartłomiej Koptyra, Satyapriya Krishna, Ronald McClelland Jr.

- au2, Niklas Muennighoff, Fares Obeid, Atsushi Saito, Guangyu Song, Haoqin Tu, Stanisław Woźniak, Ruichong Zhang, Bingchen Zhao, Qihang Zhao, Peng Zhou, Jian Zhu, and Rui-Jie Zhu. Eagle and finch: RwkV with matrix-valued states and dynamic recurrence. *ArXiv preprint*, abs/2404.05892, 2024. URL <https://arxiv.org/abs/2404.05892>.
- [132] Bowen Peng, Jeffrey Quesnelle, Honglu Fan, and Enrico Shippole. Yarn: Efficient context window extension of large language models. *arXiv preprint arXiv:2309.00071*, 2023. URL [arXivpreprintarXiv:2309.00071](https://arxiv.org/abs/2309.00071).
- [133] Hadi Pouransari, Chun-Liang Li, Jen-Hao Rick Chang, Pavan Kumar Anasosalu Vasu, Cem Koc, Vaishaal Shankar, and Oncel Tuzel. Dataset decomposition: Faster llm training with variable sequence length curriculum. *arXiv preprint arXiv:2405.13226*, 2024. URL [arXivpreprintarXiv:2405.13226](https://arxiv.org/abs/2405.13226).
- [134] Alec Radford, Jeff Wu, Rewon Child, David Luan, Dario Amodei, and Ilya Sutskever. Language models are unsupervised multitask learners. *Preprint*, 2019. [https://d4mucfpksywv.cloudfront.net/better-language-models/language\\_models\\_are\\_unsupervised\\_multitask\\_learners.pdf](https://d4mucfpksywv.cloudfront.net/better-language-models/language_models_are_unsupervised_multitask_learners.pdf).
- [135] Jack W. Rae, Sebastian Borgeaud, Trevor Cai, Katie Millican, Jordan Hoffmann, Francis Song, John Aslanides, Sarah Henderson, Roman Ring, Susannah Young, Eliza Rutherford, Tom Hennigan, Jacob Menick, Albin Cassirer, Richard Powell, George van den Driessche, Lisa Anne Hendricks, Maribeth Rauh, Po-Sen Huang, Amelia Glaese, Johannes Welbl, Sumanth Dathathri, Saffron Huang, Jonathan Uesato, John F. J. Mellor, Irina Higgins, Antonia Creswell, Nathan McAleese, Amy Wu, Erich Elsen, Siddhant M. Jayakumar, Elena Buchatskaya, David Budden, Esme Sutherland, Karen Simonyan, Michela Paganini, L. Sifre, Lena Martens, Xiang Lorraine Li, Adhiguna Kuncoro, Aida Nematzadeh, Elena Gribovskaya, Domenic Donato, Angeliki Lazaridou, Arthur Mensch, Jean-Baptiste Lespiau, Maria Tsimpoukelli, N. K. Grigorev, Doug Fritz, Thibault Sottiaux, Mantas Pajarskas, Tobias Pohlen, Zhitao Gong, Daniel Toyama, Cyprien de Masson d’Autume, Yujia Li, Tayfun Terzi, Vladimir Mikulik, Igor Babuschkin, Aidan Clark, Diego de Las Casas, Aurelia Guy, Chris Jones, James Bradbury, Matthew G. Johnson, Blake A. Hechtman, Laura Weidinger, Iason Gabriel, William S. Isaac, Edward Lockhart, Simon Osindero, Laura Rimell, Chris Dyer, Oriol Vinyals, Kareem W. Ayoub, Jeff Stanway, L. L. Bennett, Demis Hassabis, Koray Kavukcuoglu, and Geoffrey Irving. Scaling language models: Methods, analysis & insights from training gopher. *ArXiv preprint*, abs/2112.11446, 2021. URL <https://arxiv.org/abs/2112.11446>.
- [136] Rafael Rafailov, Archit Sharma, Eric Mitchell, Christopher D Manning, Stefano Ermon, and Chelsea Finn. Direct preference optimization: Your language model is secretly a reward model. *Advances in Neural Information Processing Systems*, 36, 2024.
- [137] Colin Raffel, Noam Shazeer, Adam Roberts, Katherine Lee, Sharan Narang, Michael Matena, Yanqi Zhou, Wei Li, and Peter J. Liu. Exploring the limits of transfer learning with a unified text-to-text transformer. *J. Mach. Learn. Res.*, 21:140:1–140:67, 2020. URL <http://jmlr.org/papers/v21/20-074.html>.
- [138] Colin Raffel, Noam Shazeer, Adam Roberts, Katherine Lee, Sharan Narang, Michael Matena, Yanqi Zhou, Wei Li, and Peter J. Liu. Exploring the limits of transfer learning with a unified text-to-text transformer. *J. Mach. Learn. Res.*, 21:140:1–140:67, 2020. URL <http://jmlr.org/papers/v21/20-074.html>.
- [139] Nazneen Rajani, Lewis Tunstall, Edward Beeching, Nathan Lambert, Alexander M. Rush, and Thomas Wolf. No robots. [https://huggingface.co/datasets/HuggingFaceH4/no\\_robots](https://huggingface.co/datasets/HuggingFaceH4/no_robots), 2023.



- [140] Pranav Rajpurkar, Jian Zhang, Konstantin Lopyrev, and Percy Liang. SQuAD: 100,000+ questions for machine comprehension of text. In *Proceedings of the 2016 Conference on Empirical Methods in Natural Language Processing*, pp. 2383–2392, Austin, Texas, 2016. Association for Computational Linguistics. doi: 10.18653/v1/D16-1264. URL <https://aclanthology.org/D16-1264>.
- [141] Siva Reddy, Danqi Chen, and Christopher D. Manning. CoQA: A conversational question answering challenge. *Transactions of the Association for Computational Linguistics*, 7:249–266, 2019. doi: 10.1162/tacl\_a\_00266. URL <https://aclanthology.org/Q19-1016>.
- [142] David Rein, Betty Li Hou, Asa Cooper Stickland, Jackson Petty, Richard Yuanzhe Pang, Julien Dirani, Julian Michael, and Samuel R Bowman. Gpqa: A graduate-level google-proof q&a benchmark. *ArXiv preprint*, abs/2311.12022, 2023. URL <https://arxiv.org/abs/2311.12022>.
- [143] Melissa Roemmele, Cosmin Adrian Bejan, , and Andrew S. Gordon. Choice of plausible alternatives: An evaluation of commonsense causal reasoning. In *Association for the Advancement of Artificial Intelligence (AAAI) Spring Symposium*, 2011. <https://people.ict.usc.edu/~gordon/copa.html>.
- [144] Clément Romac, Rémy Portelas, Katja Hofmann, and Pierre-Yves Oudeyer. Teachmyagent: a benchmark for automatic curriculum learning in deep RL. In Marina Meila and Tong Zhang (eds.), *Proceedings of the 38th International Conference on Machine Learning, ICML 2021, 18-24 July 2021, Virtual Event*, volume 139 of *Proceedings of Machine Learning Research*, pp. 9052–9063. PMLR, 2021. URL <http://proceedings.mlr.press/v139/romac21a.html>.
- [145] Rachel Rudinger, Jason Naradowsky, Brian Leonard, and Benjamin Van Durme. Gender bias in coreference resolution. In *Proceedings of the 2018 Conference of the North American Chapter of the Association for Computational Linguistics: Human Language Technologies, Volume 2 (Short Papers)*, pp. 8–14, New Orleans, Louisiana, 2018. Association for Computational Linguistics. doi: 10.18653/v1/N18-2002. URL <https://aclanthology.org/N18-2002>.
- [146] Noveen Sachdeva, Benjamin Coleman, Wang-Cheng Kang, Jianmo Ni, Lichan Hong, Ed H. Chi, James Caverlee, Julian J. McAuley, and Derek Zhiyuan Cheng. How to train data-efficient llms. *ArXiv preprint*, abs/2402.09668, 2024. URL <https://arxiv.org/abs/2402.09668>.
- [147] Keisuke Sakaguchi, Ronan Le Bras, Chandra Bhagavatula, and Yejin Choi. Winogrande: An adversarial winograd schema challenge at scale. In *The Thirty-Fourth AAAI Conference on Artificial Intelligence, AAAI 2020, The Thirty-Second Innovative Applications of Artificial Intelligence Conference, IAAI 2020, The Tenth AAAI Symposium on Educational Advances in Artificial Intelligence, EAAI 2020, New York, NY, USA, February 7-12, 2020*, pp. 8732–8740. AAAI Press, 2020. URL <https://aaai.org/ojs/index.php/AAAI/article/view/6399>.
- [148] Maarten Sap, Hannah Rashkin, Derek Chen, Ronan Le Bras, and Yejin Choi. Social IQa: Commonsense reasoning about social interactions. In *Proceedings of the 2019 Conference on Empirical Methods in Natural Language Processing and the 9th International Joint Conference on Natural Language Processing (EMNLP-IJCNLP)*, pp. 4463–4473, Hong Kong, China, 2019. Association for Computational Linguistics. doi: 10.18653/v1/D19-1454. URL <https://aclanthology.org/D19-1454>.
- [149] John Schulman, Filip Wolski, Prafulla Dhariwal, Alec Radford, and Oleg Klimov. Proximal policy optimization algorithms. *arXiv preprint arXiv:1707.06347*, 2017.
- [150] Noam Shazeer. Glue variants improve transformer. *ArXiv preprint*, abs/2002.05202, 2020. URL <https://arxiv.org/abs/2002.05202>.



- [151] Weijia Shi, Anirudh Ajith, Mengzhou Xia, Yangsibo Huang, Daogao Liu, Terra Blevins, Danqi Chen, and Luke Zettlemoyer. Detecting pretraining data from large language models. *ArXiv preprint*, abs/2310.16789, 2023. URL <https://arxiv.org/abs/2310.16789>.
- [152] Igor Shilov, Matthieu Meeus, and Yves-Alexandre de Montjoye. Mosaic memory: Fuzzy duplication in copyright traps for large language models. *ArXiv preprint*, abs/2405.15523, 2024. URL <https://arxiv.org/abs/2405.15523>.
- [153] Avi Singh, John D Co-Reyes, Rishabh Agarwal, Ankesh Anand, Piyush Patil, Xavier Garcia, Peter J Liu, James Harrison, Jaehoon Lee, Kelvin Xu, Aaron T Parisi, Abhishek Kumar, Alexander A Alemi, Alex Rizkowsky, Azade Nova, Ben Adlam, Bernd Bohnet, Gamaleldin Fathy Elsayed, Hanie Sedghi, Igor Mordatch, Isabelle Simpson, Izzeddin Gur, Jasper Snoek, Jeffrey Pennington, Jiri Hron, Kathleen Kenealy, Kevin Swersky, Kshiteej Mahajan, Laura A Culp, Lechao Xiao, Maxwell Bileschi, Noah Constant, Roman Novak, Rosanne Liu, Tris Warkentin, Yamini Bansal, Ethan Dyer, Behnam Neyshabur, Jascha Sohl-Dickstein, and Noah Fiedel. Beyond human data: Scaling self-training for problem-solving with language models. *Transactions on Machine Learning Research*, 2024. ISSN 2835-8856. URL <https://openreview.net/forum?id=1NAyUngGFK>. Expert Certification.
- [154] Shivalika Singh, Freddie Vargus, Daniel Dsouza, Börje F Karlsson, Abinaya Mahendiran, Wei-Yin Ko, Herumb Shandilya, Jay Patel, Deividas Mataciunas, Laura OMahony, et al. Aya dataset: An open-access collection for multilingual instruction tuning. *ArXiv preprint*, abs/2402.06619, 2024. URL <https://arxiv.org/abs/2402.06619>.
- [155] Daria Soboleva, Faisal Al-Khateeb, Robert Myers, Jacob R Steeves, Joel Hestness, and Nolan Dey. SlimPajama: A 627B token cleaned and deduplicated version of RedPajama. <https://www.cerebras.net/blog/slimpajama-a-627b-token-cleaned-and-deduplicated-version-of-redpajama>, 2023. URL <https://huggingface.co/datasets/cerebras/SlimPajama-627B>.
- [156] Luca Soldaini and Kyle Lo. peS2o (Pretraining Efficiently on S2ORC) Dataset. Technical report, Allen Institute for AI, 2023. ODC-By, <https://github.com/allenai/pes2o>.
- [157] Luca Soldaini, Rodney Kinney, Akshita Bhagia, Dustin Schwenk, David Atkinson, Russell Authur, Ben Bogin, Khyathi Chandu, Jennifer Dumas, Yanai Elazar, et al. Dolma: An open corpus of three trillion tokens for language model pretraining research. *ArXiv preprint*, abs/2402.00159, 2024. URL <https://arxiv.org/abs/2402.00159>.
- [158] Ben Sorscher, Robert Geirhos, Shashank Shekhar, Surya Ganguli, and Ari S. Morcos. Beyond neural scaling laws: beating power law scaling via data pruning. In *Advances in Neural Information Processing Systems (NeurIPS)*, 2022. <https://openreview.net/forum?id=UmvSlP-PyV>.
- [159] Dan Su, Kezhi Kong, Ying Lin, Joseph Jennings, Brandon Norick, Markus Kliegl, Mostofa Patwary, Mohammad Shoeeybi, and Bryan Catanzaro. Nemotron-cc: Transforming common crawl into a refined long-horizon pretraining dataset. *arXiv preprint arXiv:2412.02595*, 2024.
- [160] Jianlin Su, Murtadha Ahmed, Yu Lu, Shengfeng Pan, Wen Bo, and Yunfeng Liu. Roformer: Enhanced transformer with rotary position embedding. *ArXiv preprint*, abs/2104.09864, 2021. URL <https://arxiv.org/abs/2104.09864>.
- [161] Alon Talmor, Jonathan Herzig, Nicholas Lourie, and Jonathan Berant. CommonsenseQA: A question answering challenge targeting commonsense knowledge. In *Proceedings of the 2019 Conference of the North American Chapter of the Association for Computational Linguistics: Human Language Technologies, Volume 1 (Long and Short Papers)*, pp. 4149–4158, Minneapolis, Minnesota, 2019. Association for Computational Linguistics. doi: 10.18653/v1/N19-1421. URL <https://aclanthology.org/N19-1421>.

- [162] Gemma Team, Thomas Mesnard, Cassidy Hardin, Robert Dadashi, Surya Bhupatiraju, Shreya Pathak, Laurent Sifre, Morgane Rivière, Mihir Sanjay Kale, Juliette Love, Pouya Tafti, Léonard Hussenot, Pier Giuseppe Sessa, Aakanksha Chowdhery, Adam Roberts, Aditya Barua, Alex Botev, Alex Castro-Ros, Ambrose Slone, Amélie Héliou, Andrea Tacchetti, Anna Bulanova, Antonia Paterson, Beth Tsai, Bobak Shahriari, Charline Le Lan, Christopher A. Choquette-Choo, Clément Crepy, Daniel Cer, Daphne Ippolito, David Reid, Elena Buchatskaya, Eric Ni, Eric Noland, Geng Yan, George Tucker, George-Christian Muraru, Grigory Rozhdestvenskiy, Henryk Michalewski, Ian Tenney, Ivan Grishchenko, Jacob Austin, James Keeling, Jane Labanowski, Jean-Baptiste Lespiau, Jeff Stanway, Jenny Brennan, Jeremy Chen, Johan Ferret, Justin Chiu, Justin Mao-Jones, Katherine Lee, Kathy Yu, Katie Millican, Lars Lowe Sjoesund, Lisa Lee, Lucas Dixon, Machel Reid, Maciej Mikula, Mateo Wirth, Michael Sharman, Nikolai Chinaev, Nithum Thain, Olivier Bachem, Oscar Chang, Oscar Wahltinez, Paige Bailey, Paul Michel, Petko Yotov, Rahma Chaabouni, Ramona Comanescu, Reena Jana, Rohan Anil, Ross McIlroy, Ruibo Liu, Ryan Mullins, Samuel L Smith, Sebastian Borgeaud, Sertan Girgin, Sholto Douglas, Shree Pandya, Siamak Shakeri, Soham De, Ted Klimenko, Tom Hennigan, Vlad Feinberg, Wojciech Stokowiec, Yu hui Chen, Zafarali Ahmed, Zhitao Gong, Tris Warkentin, Ludovic Peran, Minh Giang, Clément Farabet, Oriol Vinyals, Jeff Dean, Koray Kavukcuoglu, Demis Hassabis, Zoubin Ghahramani, Douglas Eck, Joelle Barral, Fernando Pereira, Eli Collins, Armand Joulin, Noah Fiedel, Evan Senter, Alek Andreev, and Kathleen Kenealy. Gemma: Open models based on gemini research and technology. *ArXiv preprint*, abs/2403.08295, 2024. URL <https://arxiv.org/abs/2403.08295>.
- [163] K2 Development Team. Llm360 k2-65b: Scaling up fully transparent open-source llms. Technical report, LLM360, 2024. <https://www.llm360.ai/paper2.pdf>.
- [164] MosaicML NLP Team. Introducing mpt-7b: A new standard for open-source, commercially usable llms, 2023. [www.mosaicml.com/blog/mpt-7b](http://www.mosaicml.com/blog/mpt-7b).
- [165] Teknium. Openhermes 2.5: An open dataset of synthetic data for generalist llm assistants, 2023. <https://huggingface.co/datasets/teknium/OpenHermes-2.5>.
- [166] Anvith Thudi and Chris J. Maddison. Finding optimally robust data mixtures via concave maximization. *ArXiv preprint*, abs/2406.01477, 2024. URL <https://arxiv.org/abs/2406.01477>.
- [167] Kushal Tirumala, Daniel Simig, Armen Aghajanyan, and Ari Morcos. D4: Improving llm pretraining via document de-duplication and diversification. *Advances in Neural Information Processing Systems*, 36, 2024.
- [168] Together Computer. Redpajama: an open dataset for training large language models, 2023. <https://github.com/togethercomputer/RedPajama-Data>.
- [169] Hugo Touvron, Thibaut Lavril, Gautier Izacard, Xavier Martinet, Marie-Anne Lachaux, Timothée Lacroix, Baptiste Rozière, Naman Goyal, Eric Hambro, Faisal Azhar, Aurelien Rodriguez, Armand Joulin, Edouard Grave, and Guillaume Lample. LLaMA: Open and Efficient Foundation Language Models. *ArXiv preprint*, abs/2302.13971, 2023. URL <https://arxiv.org/abs/2302.13971>.
- [170] Hugo Touvron, Louis Martin, Kevin Stone, Peter Albert, Amjad Almahairi, Yasmine Babaei, Nikolay Bashlykov, Soumya Batra, Prajjwal Bhargava, Shruti Bhosale, Dan Bikel, Lukas Blecher, Cristian Canton Ferrer, Moya Chen, Guillem Cucurull, David Esiobu, Jude Fernandes, Jeremy Fu, Wenyin Fu, Brian Fuller, Cynthia Gao, Vedanuj Goswami, Naman Goyal, Anthony Hartshorn, Saghar Hosseini, Rui Hou, Hakan Inan, Marcin Kardas, Viktor Kerkez, Madian Khabsa, Isabel Kloumann, Artem Korenev, Punit Singh Koura, Marie-Anne Lachaux, Thibaut Lavril, Jenya Lee, Diana Liskovich, Yinghai Lu, Yuning Mao, Xavier Martinet, Todor Mihaylov, Pushkar Mishra, Igor Molybog, Yixin Nie, Andrew Poulton, Jeremy Reizenstein, Rashi Rungta, Kalyan Saladi, Alan Schelten, Ruan Silva, Eric Michael Smith, Ranjan

- Subramanian, Xiaoqing Ellen Tan, Binh Tang, Ross Taylor, Adina Williams, Jian Xiang Kuan, Puxin Xu, Zheng Yan, Iliyan Zarov, Yuchen Zhang, Angela Fan, Melanie Kambadur, Sharan Narang, Aurelien Rodriguez, Robert Stojnic, Sergey Edunov, and Thomas Scialom. Llama 2: Open Foundation and Fine-Tuned Chat Models. *ArXiv preprint*, abs/2307.09288, 2023. URL <https://arxiv.org/abs/2307.09288>.
- [171] Lewis Tunstall, Edward Beeching, Nathan Lambert, Nazneen Rajani, Kashif Rasul, Younes Belkada, Shengyi Huang, Leandro von Werra, Cl��mentine Fourier, Nathan Habib, et al. Zephyr: Direct distillation of lm alignment. *arXiv preprint arXiv:2310.16944*, 2023.
- [172] Ahmet ��st��n, Viraat Aryabumi, Zheng-Xin Yong, Wei-Yin Ko, Daniel D’souza, Gbemileke Onilude, Neel Bhandari, Shivalika Singh, Hui-Lee Ooi, Amr Kayid, et al. Aya model: An instruction finetuned open-access multilingual language model. *ArXiv preprint*, abs/2402.07827, 2024. URL <https://arxiv.org/abs/2402.07827>.
- [173] Ashish Vaswani, Noam Shazeer, Niki Parmar, Jakob Uszkoreit, Llion Jones, Aidan N. Gomez, Lukasz Kaiser, and Illia Polosukhin. Attention is all you need. In Isabelle Guyon, Ulrike von Luxburg, Samy Bengio, Hanna M. Wallach, Rob Fergus, S. V. N. Vishwanathan, and Roman Garnett (eds.), *Advances in Neural Information Processing Systems 30: Annual Conference on Neural Information Processing Systems 2017, December 4-9, 2017, Long Beach, CA, USA*, pp. 5998–6008, 2017. URL <https://proceedings.neurips.cc/paper/2017/hash/3f5ee243547dee91fbd053c1c4a845aa-Abstract.html>.
- [174] Yizhong Wang, Swaroop Mishra, Pegah Alipoormolabashi, Yeganeh Kordi, Amirreza Mirzaei, Anjana Arunkumar, Arjun Ashok, Arut Selvan Dhanasekaran, Atharva Naik, David Stap, et al. Super-naturalinstructions: Generalization via declarative instructions on 1600+ nlp tasks. *arXiv preprint arXiv:2204.07705*, 2022.
- [175] Alex Warstadt, Aaron Mueller, Leshem Choshen, Ethan Wilcox, Chengxu Zhuang, Juan Ciro, Rafael Mosquera, Bhargavi Paranjabe, Adina Williams, Tal Linzen, and Ryan Cotterell. Findings of the BabyLM challenge: Sample-efficient pretraining on developmentally plausible corpora. In Alex Warstadt, Aaron Mueller, Leshem Choshen, Ethan Wilcox, Chengxu Zhuang, Juan Ciro, Rafael Mosquera, Bhargavi Paranjabe, Adina Williams, Tal Linzen, and Ryan Cotterell (eds.), *Proceedings of the BabyLM Challenge at the 27th Conference on Computational Natural Language Learning*, pp. 1–34, Singapore, 2023. Association for Computational Linguistics. doi: 10.18653/v1/2023.conll-babylm.1. URL <https://aclanthology.org/2023.conll-babylm.1>.
- [176] Jason Wei, Maarten Bosma, Vincent Y. Zhao, Kelvin Guu, Adams Wei Yu, Brian Lester, Nan Du, Andrew M. Dai, and Quoc V. Le. Finetuned language models are zero-shot learners. In *The Tenth International Conference on Learning Representations, ICLR 2022, Virtual Event, April 25-29, 2022*. OpenReview.net, 2022. URL <https://openreview.net/forum?id=gEZrGCozdqR>.
- [177] Yuxiang Wei, Federico Cassano, Jiawei Liu, Yifeng Ding, Naman Jain, Harm de Vries, Leandro von Werra, Arjun Guha, and Lingming Zhang. Starcoder2-instruct: Fully transparent and permissive self-alignment for code generation. <https://huggingface.co/blog/sc2-instruct>, 2024.
- [178] Guillaume Wenzek, Marie-Anne Lachaux, Alexis Conneau, Vishrav Chaudhary, Francisco Guzm��n, Armand Joulin, and Edouard Grave. CCNet: Extracting high quality monolingual datasets from web crawl data. In *Proceedings of the Twelfth Language Resources and Evaluation Conference*, pp. 4003–4012, Marseille, France, 2020. European Language Resources Association. ISBN 979-10-95546-34-4. URL <https://aclanthology.org/2020.lrec-1.494>.

- [179] Alexander Wettig, Aatmik Gupta, Saumya Malik, and Danqi Chen. Qurating: Selecting high-quality data for training language models. *ArXiv preprint*, abs/2402.09739, 2024. URL <https://arxiv.org/abs/2402.09739>.
- [180] Alexander Wettig, Kyle Lo, Sewon Min, Hannaneh Hajishirzi, Danqi Chen, and Luca Soldaini. Organize the web: Constructing domains enhances pre-training data curation. *arXiv preprint arXiv:2502.10341*, 2025.
- [181] BigScience Workshop, Teven Le Scao, Angela Fan, Christopher Akiki, Ellie Pavlick, Suzana Ilić, Daniel Hesslow, Roman Castagné, Alexandra Sasha Luccioni, François Yvon, et al. Bloom: A 176b-parameter open-access multilingual language model. *ArXiv preprint*, abs/2211.05100, 2022. URL <https://arxiv.org/abs/2211.05100>.
- [182] Mitchell Wortsman, Gabriel Ilharco, Samir Yitzhak Gadre, Rebecca Roelofs, Raphael Gontijo Lopes, Ari S. Morcos, Hongseok Namkoong, Ali Farhadi, Yair Carmon, Simon Kornblith, and Ludwig Schmidt. Model soups: averaging weights of multiple fine-tuned models improves accuracy without increasing inference time. In Kamalika Chaudhuri, Stefanie Jegelka, Le Song, Csaba Szepesvári, Gang Niu, and Sivan Sabato (eds.), *International Conference on Machine Learning, ICML 2022, 17-23 July 2022, Baltimore, Maryland, USA*, volume 162 of *Proceedings of Machine Learning Research*, pp. 23965–23998. PMLR, 2022. URL <https://proceedings.mlr.press/v162/wortsman22a.html>.
- [183] Mitchell Wortsman, Peter J Liu, Lechao Xiao, Katie Everett, Alex Alemi, Ben Adlam, John D Co-Reyes, Izzeddin Gur, Abhishek Kumar, Roman Novak, et al. Small-scale proxies for large-scale transformer training instabilities. *ArXiv preprint*, abs/2309.14322, 2023. URL <https://arxiv.org/abs/2309.14322>.
- [184] Mengzhou Xia, Tianyu Gao, Zhiyuan Zeng, and Danqi Chen. Sheared LLaMA: Accelerating language model pre-training via structured pruning. In *The Twelfth International Conference on Learning Representations*, 2024. URL <https://openreview.net/forum?id=09i0dae0zp>.
- [185] Shitao Xiao, Zheng Liu, Peitian Zhang, and Niklas Muennighoff. C-pack: Packaged resources to advance general chinese embedding, 2023.
- [186] Sang Michael Xie, Hieu Pham, Xuanyi Dong, Nan Du, Hanxiao Liu, Yifeng Lu, Percy Liang, Quoc V Le, Tengyu Ma, and Adams Wei Yu. Doremi: Optimizing data mixtures speeds up language model pretraining. In *Thirty-seventh Conference on Neural Information Processing Systems*, 2023. URL <https://openreview.net/forum?id=1XuByUeHhd>.
- [187] Sang Michael Xie, Shibani Santurkar, Tengyu Ma, and Percy Liang. Data selection for language models via importance resampling. In *Thirty-seventh Conference on Neural Information Processing Systems*, 2023. URL <https://openreview.net/forum?id=uPSQv01eAu>.
- [188] Wenhan Xiong, Jingyu Liu, Igor Molybog, Hejia Zhang, Prajjwal Bhargava, Rui Hou, Louis Martin, Rashi Rungta, Karthik Abinav Sankararaman, Barlas Oguz, et al. Effective long-context scaling of foundation models. *arXiv preprint arXiv:2309.16039*, 2023.
- [189] Linting Xue, Noah Constant, Adam Roberts, Mihir Kale, Rami Al-Rfou, Aditya Siddhant, Aditya Barua, and Colin Raffel. mT5: A massively multilingual pre-trained text-to-text transformer. In *Proceedings of the 2021 Conference of the North American Chapter of the Association for Computational Linguistics: Human Language Technologies*, pp. 483–498, Online, 2021. Association for Computational Linguistics. doi: 10.18653/v1/2021.naacl-main.41. URL <https://aclanthology.org/2021.naacl-main.41>.
- [190] Shuo Yang, Wei-Lin Chiang, Lianmin Zheng, Joseph E. Gonzalez, and Ion Stoica. Rethinking benchmark and contamination for language models with rephrased samples. *ArXiv preprint*, abs/2311.04850, 2023. URL <https://arxiv.org/abs/2311.04850>.

- [191] Shuo Yang, Wei-Lin Chiang, Lianmin Zheng, Joseph E Gonzalez, and Ion Stoica. Rethinking benchmark and contamination for language models with rephrased samples. *ArXiv preprint*, abs/2311.04850, 2023. URL <https://arxiv.org/abs/2311.04850>.
- [192] Da Yin, Xiao Liu, Fan Yin, Ming Zhong, Hritik Bansal, Jiawei Han, and Kai-Wei Chang. Dynosaur: A dynamic growth paradigm for instruction-tuning data curation. *arXiv preprint arXiv:2305.14327*, 2023.
- [193] Xiang Yue, Tuney Zheng, Ge Zhang, and Wenhui Chen. Mammoth2: Scaling instructions from the web. *arXiv preprint arXiv:2405.03548*, 2024.
- [194] Eric Zelikman, Yuhuai Wu, Jesse Mu, and Noah Goodman. Star: Bootstrapping reasoning with reasoning. *ArXiv preprint*, abs/2203.14465, 2022. URL <https://arxiv.org/abs/2203.14465>.
- [195] Rowan Zellers, Ari Holtzman, Yonatan Bisk, Ali Farhadi, and Yejin Choi. HellaSwag: Can a machine really finish your sentence? In *Proceedings of the 57th Annual Meeting of the Association for Computational Linguistics*, pp. 4791–4800, Florence, Italy, 2019. Association for Computational Linguistics. doi: 10.18653/v1/P19-1472. URL <https://aclanthology.org/P19-1472>.
- [196] Biao Zhang, Ivan Titov, and Rico Sennrich. Improving deep transformer with depth-scaled initialization and merged attention. In *Proceedings of the 2019 Conference on Empirical Methods in Natural Language Processing and the 9th International Joint Conference on Natural Language Processing (EMNLP-IJCNLP)*, pp. 898–909, Hong Kong, China, 2019. Association for Computational Linguistics. doi: 10.18653/v1/D19-1083. URL <https://aclanthology.org/D19-1083>.
- [197] Di Zhang, Xiaoshui Huang, Dongzhan Zhou, Yuqiang Li, and Wanli Ouyang. Accessing gpt-4 level mathematical olympiad solutions via monte carlo tree self-refine with llama-3 8b, 2024.
- [198] Ge Zhang, Scott Qu, Jiaheng Liu, Chenchen Zhang, Chenghua Lin, Chou Leuang Yu, Danny Pan, Esther Cheng, Jie Liu, Qunshu Lin, Raven Yuan, Tuney Zheng, Wei Pang, Xinrun Du, Yiming Liang, Yinghao Ma, Yizhi Li, Ziyang Ma, Bill Lin, Emmanouil Benetos, Huan Yang, Juntong Zhou, Kaijing Ma, Minghao Liu, Morry Niu, Noah Wang, Quehry Que, Ruibo Liu, Sine Liu, Shawn Guo, Soren Gao, Wangchunshu Zhou, Xinyue Zhang, Yizhi Zhou, Yubo Wang, Yuelin Bai, Yuhua Zhang, Yuxiang Zhang, Zenith Wang, Zhenzhu Yang, Zijian Zhao, Jiajun Zhang, Wanli Ouyang, Wenhao Huang, and Wenhui Chen. Map-neo: Highly capable and transparent bilingual large language model series. *arXiv preprint arXiv:2405.19327*, 2024.
- [199] Wenting Zhao, Xiang Ren, Jack Hessel, Claire Cardie, Yejin Choi, and Yuntian Deng. Wildchat: 1m chatGPT interaction logs in the wild. In *The Twelfth International Conference on Learning Representations*, 2024. URL <https://openreview.net/forum?id=Bl8u7ZRlbM>.
- [200] Yanli Zhao, Andrew Gu, Rohan Varma, Liangchen Luo, Chien chin Huang, Min Xu, Less Wright, Hamid Shojanazeri, Myle Ott, Sam Shleifer, Alban Desmaison, Can Balioglu, Bernard Nguyen, Geeta Chauhan, Yuchen Hao, and Shen Li. Pytorch fsdp: Experiences on scaling fully sharded data parallel. In *Very Large Data Bases Conference (VLDB)*, 2023. <https://dl.acm.org/doi/10.14778/3611540.3611569>.
- [201] Tianyu Zheng, Ge Zhang, Tianhao Shen, Xueling Liu, Bill Yuchen Lin, Jie Fu, Wenhui Chen, and Xiang Yue. Opencodeinterpreter: Integrating code generation with execution and refinement. *arXiv preprint arXiv:2402.14658*, 2024.
- [202] Qihuang Zhong, Kang Wang, Ziyang Xu, Juhua Liu, Liang Ding, Bo Du, and Dacheng Tao. Achieving> 97% on gsm8k: Deeply understanding the problems makes llms perfect reasoners. *arXiv preprint arXiv:2404.14963*, 2024.

- [203] Wanjun Zhong, Ruixiang Cui, Yiduo Guo, Yaobo Liang, Shuai Lu, Yanlin Wang, Amin Saied, Weizhu Chen, and Nan Duan. Agieval: A human-centric benchmark for evaluating foundation models. *ArXiv preprint*, abs/2304.06364, 2023. URL <https://arxiv.org/abs/2304.06364>.
- [204] Banghua Zhu, Evan Frick, Tianhao Wu, Hanlin Zhu, and Jiantao Jiao. Starling-7b: Improving llm helpfulness & harmlessness with rlaf, November 2023.



# Appendix

## Table of Contents

<b>A Contributions</b>	<b>35</b>
<b>B Additional related work</b>	<b>37</b>
<b>C Benchmark rules</b>	<b>38</b>
C.1 General rules . . . . .	38
C.2 Filtering track . . . . .	38
C.3 Mixing track . . . . .	39
<b>D Tooling</b>	<b>39</b>
<b>E DCLM-POOL</b>	<b>40</b>
<b>F Training details</b>	<b>41</b>
<b>G Evaluation details</b>	<b>42</b>
G.1 Evaluation Tasks . . . . .	42
G.2 LightEval . . . . .	45
<b>H Hyperparameter study</b>	<b>46</b>
<b>I Architecture ablations</b>	<b>46</b>
<b>J Model-based quality filters</b>	<b>47</b>
J.1 fastText classifiers . . . . .	48
J.2 Other quality filtering baselines . . . . .	49
<b>K Text extraction comparison</b>	<b>50</b>
K.1 Profiling . . . . .	50
K.2 Extraction examples . . . . .	50
<b>L Deduplication</b>	<b>57</b>
L.1 Deduplication methods . . . . .	58
L.2 Deduplication experiments . . . . .	60
<b>M Mixing sources</b>	<b>65</b>
<b>N Human judgment</b>	<b>65</b>
N.1 Instructions given to annotators . . . . .	68
N.2 Examples . . . . .	68
<b>O Decontamination</b>	<b>69</b>
<b>P Instruction tuning</b>	<b>71</b>
<b>Q Scaling up</b>	<b>72</b>
Q.1 Instruction tuning the scaled up model . . . . .	73
Q.2 Continual learning to extend context length . . . . .	73

Q.3	Scaling up the 1B model . . . . .	74
Q.4	Full results from Figure 1 . . . . .	74
<b>R</b>	<b>Account of compute costs</b>	<b>74</b>
<b>S</b>	<b>Bias and Toxicity Evaluations</b>	<b>74</b>
<b>T</b>	<b>Existing assets used</b>	<b>75</b>
T.1	Evaluation data . . . . .	75
T.2	Raw sources . . . . .	78
T.3	Libraries . . . . .	79
<b>U</b>	<b>Datasheet</b>	<b>81</b>
U.1	Motivation . . . . .	81
U.2	Composition . . . . .	81
U.3	Collection process . . . . .	84
U.4	Preprocessing, cleaning, and/or labeling . . . . .	86
U.5	Uses . . . . .	86
U.6	Distribution . . . . .	87
U.7	Maintenance . . . . .	88

## **A Contributions**

All authors are listed alphabetically by last name.

### **Data processing**

#### **DCLM-BASELINE**

Khyathi Chandu, Alex Fang, Saurabh Garg, Thao Nguyen, Vaishaal Shankar

#### **Decontamination**

Achal Dave, Saurabh Garg, Jeffrey Li, Vaishaal Shankar, Georgios Smyrnis

#### **Deduplication**

Achal Dave, Alex Fang, Jeffrey Li, Matt Jordan, Vaishaal Shankar

#### **Extra data sources**

Yonatan Bitton, Mayee Chen, Giannis Daras, Achal Dave, Alex Fang, Joshua Gardner, Maciej Kilian, Jeffrey Li, Niklas Muennighoff, Marianna Nezhurina, Vaishaal Shankar, Hanlin Zhang

### **Baseline datasets**

#### **Pre-processing existing datasets**

Achal Dave, Alex Fang, Samir Gadre, Reinhard Heckel, Sedrick Keh, Marianna Nezhurina, Vaishaal Shankar, Georgios Smyrnis

#### **Reproductions**

Amro Abbas, Hritik Bansal, Yonatan Bitton, Yair Carmon, Khyathi Chandu, Alex Fang, Dhruva Ghosh, Cheng-Yu Hsieh, Maor Ivgi, Matt Jordan, Sedrick Keh, Jeffrey Li, Kyle Lo, Luca Soldaini, Hanlin Zhang, Jieyu Zhang

### **Data curation**

#### **Filtering**

Hritik Bansal, Alex Fang, Saurabh Garg, Maor Ivgi, Matt Jordan, Jeffrey Li, Marianna Nezhurina, Vaishaal Shankar

#### **Rewriting**

Saurabh Garg, Maor Ivgi, Niklas Muennighoff

#### **Mixing**

Achal Dave, Jeffrey Li, Georgios Smyrnis

### **Evaluations**

#### **Evaluation framework**

Alon Albalak, Kushal Arora, Hritik Bansal, Achal Dave, Maor Ivgi, Sedrick Keh, Vaishaal Shankar, Rulin Shao, Rui Xin

#### **Evaluation runs**

Kushal Arora, Achal Dave, Alex Fang, Jeffrey Li, Sedrick Keh, Vaishaal Shankar

#### **Evaluation metrics**

Achal Dave, Alex Fang, Jeffrey Li, Vaishaal Shankar

## **Training**

### **Training code**

Achal Dave, Samir Gadre, Suchin Gururangan, Kalyani Marathe, Jean Mercat, Hadi Pouransari, Sunny Sanyal, Georgios Smyrnis, Igor Vasiljevic, Mitchell Wortsman

### **Data preprocessing**

Alex Fang, Matt Jordan, Vaishaal Shankar, Georgios Smyrnis

### **Training runs**

Kushal Arora, Achal Dave, Alex Fang, Samir Gadre, Jenia Jitsev, Sedrick Keh, Jeffrey Li, Marianna Nezhurina, Vaishaal Shankar, Georgios Smyrnis

### **Trillion-token models**

Alex Fang, Jeffrey Li, Hadi Pouransari, Vaishaal Shankar

### **Instruction tuning**

Kushal Arora, Hritik Bansal, Aaron Gokaslan, Etash Guha, Niklas Muennighoff

## **Competition setup**

### **Competition design**

Yair Carmon, Achal Dave, Alex Fang, Samir Gadre, Reinhard Heckel, Jeffrey Li, Ludwig Schmidt, Vaishaal Shankar

### **Competition tooling**

Gabriel Ilharco, Maor Ivgi, Jeffrey Li, Sarah Pratt

### **Paper writing**

Alon Albalak, Hritik Bansal, Yair Carmon, Achal Dave, Alexandros G. Dimakis, Alex Fang, Samir Gadre, Etash Guha, Reinhard Heckel, Maor Ivgi, Sedrick Keh, Jeffrey Li, Niklas Muennighoff, Sarah Pratt, Ludwig Schmidt, Vaishaal Shankar, Georgios Smyrnis

## **Leadership and advising**

### **Advising**

Alaa El-Nouby, Fartash Faghri, Dirk Groeneveld, Reinhard Heckel, Jenia Jitsev, Sham Kakade, Pang Wei Koh, Thomas Kollar, Kyle Lo, Niklas Muennighoff, Sewoong Oh, Sujay Sanghavi, Luca Soldaini, Shuran Song, Alexander Toshev, Stephanie Wang, Luke Zettlemoyer

### **Leadership**

Yair Carmon, Achal Dave, Alexandros G. Dimakis, Ludwig Schmidt, Vaishaal Shankar

### **Project coordination**

Achal Dave, Ludwig Schmidt, Vaishaal Shankar

## B Additional related work

Data curation methods have been proposed that can be grouped into two categories: methods that aim to enhance performance, and those with non-performance related goals. Performance-oriented methods include language detection, heuristics-based filtering, quality filtering, data deduplication, data mixing, and synthetic data. Non-performance-oriented filters include the removal of copyrighted text, toxic content, personally identifiable information (PII), opt-out, and evaluation data.

**Language detection.** Language detection methods most often rely on a `fastText` classifier that has been trained to identify 157 languages [71, 128, 157], but past methods have also utilized other classifiers including a naive Bayes classifier [138]. When collecting multilingual datasets, another curation option is to filter web pages based on country domains or by selecting URLs that are correlated with data from certain languages [109, 131, 154].

**Heuristics.** It is widely known that web-scraped text contains high quantities of boilerplate HTML, error messages, stock tickers, and other undesirable data for training language models, much of which can be detected and removed by heuristic-based systems. The exact heuristics used by each data curation method vary but can be largely grouped into five categories: item count, repetition count, existence, ratio, and statistics. For example, Rae et al. [135] remove any lines that contain at least two of the following stop words: *the, be, to, of, and, that, have, with*, defining an item count heuristic. An example of a statistic might be removing documents that have a mean line length greater than 100 characters [37].

**Quality filtering.** Filtering for “high-quality” data (data which was written by humans and has likely gone through an editing process [8]) is a common step for data curation pipelines. The most commonly used method for quality filtering is to train a binary classifier on data from a perceived high-quality dataset (e.g. Wikipedia) and a perceived low-quality dataset (e.g. unfiltered web text) and filter out data where the classifier assigns sufficiently low scores [31, 53, 63]. A less commonly used method is to train a language model on the high-quality dataset and calculate perplexity on the data to be filtered, where high perplexity scores suggest that the data is lower quality [119, 178].

Recently, works have proposed the use of pretrained language models to identify and curate high-quality data through prompting for various dimensions of perceived quality [106, 146, 179]. Ankner et al. [12] even find that it’s possible to use a small pretrained model (125M parameters) to prune training data for models as large as 3B. MiniPile [88] demonstrated that a 1M document subset of the Pile selected by clustering and removing low-quality clusters, can lead to small LMs that maintain performance on GLUE, while significantly reducing the scale of training data. RHO-1 [98] has a similar goal to quality filtering, but rather than filtering data out of the dataset, they propose Selective Language Modeling, an objective function that selectively masks the loss of tokens that are predicted to be low quality.

**Deduplication.** Deduplication has proven to be a beneficial step in almost every data curation pipeline. The methods used vary in complexity, including deduplication based on URLs, hashing, string metrics, and using model-based representations. URL deduplication has long been in use for deduplicating web snapshots [3]. Commonly used hash-based deduplication methods include Bloom filters [25, 157], suffix array-based methods [94, 128], and MinHash-based methods [30] such as MinHashLSH [31]. Model-based methods include SemDeDup [1] which embeds each point in a dataset, clusters data points together, and removes data points within clusters that are too similar, and D4 [167] which further applies the SSL prototypes method from Sorscher et al. [158] and removes the most prototypical example from each cluster.

**Data mixing.** When the training dataset is composed of data from multiple domains or sources (e.g. web text, Wikipedia, and books), then an additional challenge for data curation is to determine what percent of the final dataset comes from each source, known as data mixing. Methods for data mixing include using heuristics (such as human judgment) [63, 169], or empirically determining the best



domain weights according to some downstream evaluation [53, 135]. More principled approaches have been proposed that are based on Group DRO [186], multi-armed bandits [7], and information theory [6]. Further methods have been proposed building off of these principled approaches, including DoGE [58], Skill-it [38], and ShearedLlama [184], each bringing some improvements. Thudi & Maddison [166] develop MixMax, a provably optimal method under a concave objective, which improves upon Group DRO-based alternatives but has not been proven at scales typical of language modeling. Ge et al. [64] propose BiMix, a unified scaling law that simultaneously models the behaviors of data quantity and mixing weights, using only small models as proxies to calculate the scaling laws.

**Synthetic data.** With the improvements in the ability of language models to accurately model text distributions, the generation of synthetic data has become an additional avenue for data curation. Notable methods for pretraining include the Phi models [2, 75], which generate synthetic textbook data from the GPT series of models, as well as WRAP [110] which uses a similar method to the Phi models, but demonstrates that the synthetic data generation pipeline is feasible with much smaller models (1.8B and 7B parameters). Beyond generating synthetic data for pretraining, Singh et al. [153] propose ReST<sup>EM</sup>, a method for generating synthetic data for math and coding benchmarks, which uses binary feedback (eg. whether the code gives the correct output) to repeatedly filter self-generated data. Similarly, Zelikman et al. [194] propose STaR, which bootstraps a dataset of rationales for commonsense question answering and mathematics datasets.

**Non-performance related methods** have been designed for a variety of purposes, including to remove copyrighted content [104, 151, 152], toxic speech [138, 172], private information [9, 107], opt-out data [107, 118] or to decontaminate data to avoid benchmark leakage [191]. While these methods are less relevant to this work, they are nonetheless important in real-world data curation pipelines.

## C Benchmark rules

This section provides detailed guidelines for submissions in the two DCLM tracks.

### C.1 General rules

The following applies to both the filtering and mixing tracks.

1. Submissions should include documentation detailing their key components.
2. The dataset underlying a submission to the leaderboard, or fully working code to reproduce it, should be freely available to encourage reproducibility of submissions. Submissions that do not satisfy this requirements may still be accepted, but we will mark them as such in the leaderboard.
3. Tokenization must be performed with our provided script that tokenizes the data and performs a global shuffle.
4. Submissions cannot make any changes to the training or evaluation code.
5. Use of evaluation data (test data from our evaluation tasks) for purposes other than evaluation and decontamination is forbidden.

### C.2 Filtering track

The defining characteristic of entries in the filtering track is that they form the dataset by applying a processing pipeline on the subset of DCLM-POOL corresponding to the chosen compute scale (see Table 1) without including any external data. The rationale behind this requirement is twofold. First, the size and quality of initial data for filtering affects both the processing cost and the quality of the processed dataset. By fixing the initial dataset we level the playing field and allow comparison to focus on core curation techniques. Second, we wish to encourage the development of methods

potentially relevant even at frontier-model scale. Using the 7B-2x pool (containing roughly 16T tokens) for the 400M-1x compute scale (requiring roughly 8B tokens for training) would allow filtering strategies that keep less than 0.1% of the data and cannot scale to generating a trillion-token dataset.

As we wish to encourage creative and performant submissions, our requirement for using only DCLM-POOL comes with the following qualifications:

1. **Modifying HTML extraction.** We create DCLM-POOL by extracting text from Common Crawl archives using `resiliparse`, which eases the computational burden on participants who may not have resources to extract text themselves. However, we additionally specify the Common Crawl archives for each pool to allow experimentation with text extraction. Participants may either start with our parsed DCLM-POOL data or work directly with the relevant Common Crawl WARC archives.
2. **Using models trained on external data.** We allow the DCLM-POOL processing pipeline to leverage models for quality filtering, paraphrasing, etc. These models may be trained on external data with the exception of evaluation data as per the general guidelines. We will not accept submissions abusing this allowance to introduce external data via a backdoor, e.g., by “paraphrasing” documents from DCLM-POOL into memorized data.

### C.3 Mixing track

In the mixing track, participants are free to use any data source, provided it meets the general guidelines by being freely available and not including evaluation data. Submissions to the mixing track should clearly document their data sources, the weight given to each source, and the ratio of tokens used for training (fixed for every benchmark scale) to the overall custom pool size.

## D Tooling

**Download.** For the construction of our pool, we download WARC files from Common Crawl, and process them via `resiliparse`, we do this by streaming data directly from S3 to EC2 using the Ray data processing framework. This is the starting point for our data processing pipeline. For the dataset released to participants, we release various sizes of DCLM-POOL, that we make available for download. For details on the data, see Appendix E.

**Processing.** Given raw pool of text, it is often useful to define a processing pipeline to clean, modify and filter it. We provide a robust framework to do that at scale, by sharding the pool and processing it in parallel. Namely, to process a pool one needs to define a sequence of *Mappers*, each taking a single document with its associated metadata as input, and output a list of documents. Our mappers include:

1. **Filters** which either retain or discard the input document according to some filtering criteria such as having a maximum or minimum length.
2. **Enrichers** which always return a list of documents with the page content as is, adding additional information to the metadata, such as detected language or number of tokens.
3. **Modifiers** change the content of the text itself, and can also split the document to create several new documents. This is useful for example, as a participant may design a function to remove padding white-space.

In particular, we implement all mappers used in RefinedWeb (which includes those from Gopher as a subset) and C4 along with many new ones. We also allow users to integrate custom mappers into their pipeline. Additionally, while mappers allow for document-level processing, in some cases it may also be necessary to execute corpora-level operations. For instance, a user may wish to deduplicate spans that appear in several documents. Our tooling also supports global functions that depend on all documents.

**Contamination Analysis.** We use the tools provided by Lee et al. [94] as a base and adapt them to evaluate the contamination of our training set with the evaluation sets. As done in Touvron et al. [170], we measure the number of tokens that appear in the same consecutive sequence of at least 10 tokens, between a training sample and an evaluation sample. With this number, we calculate how many tokens on average per evaluation sample are “contaminated”, appearing both in the training and the evaluation data.

**Tokenization and shuffling.** Once documents have been mapped, filtered, or globally processed, we provide standardized code to tokenize and *globally* shuffle training data sequences. The output of this code is a trainable dataset artifact. For tokenization, our code uses the GPT-NeoX [24] tokenizer and is provided in two forms: (1) a Ray-based implementation<sup>1</sup> that scales from single node setups for small datasets to multiple nodes for larger ones; (2) a Rust-based implementation that is overall more efficient but only works on single nodes.

**Training Setup.** We base our training code on OpenLM [76], and provide configuration files for each of our scales. We also provide scripts that train models using each configuration, and produce json files that describe a trained model in detail. For further training details, see Appendix F.

**Evaluation.** We base our evaluation pipeline on the evaluation tasks provided by LLM-foundry [116]. Using one of the aforementioned model json files as input, our tools evaluate the associated checkpoint on all of our tasks. A new json file is then produced, including the evaluation results in each task, as well as aggregate metrics. This json file can then be submitted via a pull request to submit the results to our leaderboard.

**Reproducibility.** All of our results, including data processing, model training, evaluations, and plots included in this paper, are reproducible using our open-source framework and the recipes in <https://datacomp.ai/dclm>. We list compute requirements for our code in Appendix R. We provide a list of all 416 experiments at [https://github.com/mlfoundations/dclm/blob/main/assets/DCLM\\_model\\_database.csv](https://github.com/mlfoundations/dclm/blob/main/assets/DCLM_model_database.csv).

## E DCLM-POOL

DCLM-POOL was collected by taking all 5.1M Common Crawl WARC dumps from 2013 to 2022 (inclusive) and extracting text from the HTML using the `resiliparse` framework. We opted to omit 2023 and above to prevent large amounts of language model generated text from polluting our datasets and to provide a hold out for future use. The entirety of DCLM-POOL is hosted by Common Crawl<sup>2</sup> while the competition subsets can either be obtained by simply downloading specific paths from DCLM-POOL or from Huggingface (all with CC-BY-4 license). We release DCLM-POOL as a set of compressed .jsonl files similar to Dolma-V1 and RedPajama. We provide the fields that are in the .jsonl in Table 9. The entire pool is 5.1M gzip compressed .jsonl files which take up 340TB in total on disk. The use of this dataset is also subject to CommonCrawl’s Terms of Use: <https://commoncrawl.org/terms-of-use>.

Common Crawl respects `robots.txt`, and thus our pool does so as well, giving content creators a mechanism to opt out of Common Crawl and DCLM-POOL. Since DCLM-POOL is a large subset of Common Crawl it will contain some PII data. However, Common Crawl does honor deletion requests and periodically redacts dumps. We designed DCLM-POOL to maintain a one-to-one mapping between raw Common Crawl WARC files and DCLM-POOL .jsonl files, allowing us to update DCLM-POOL based on redactions.

We note that Common Crawl includes raw data as collected from the web without filtering. While some of our pools, such as DCLM-BASELINE, underwent some filtering of malicious URLs, none

---

<sup>1</sup><https://github.com/ray-project/ray>

<sup>2</sup><https://data.commoncrawl.org/contrib/datacomp/index.html>

have had any special treatment for PII and sensitive content to preserve representativeness of the raw data. For a more complete discussion on PII and consent regarding our pools, see Appendix U.

Table 9: Metadata provided in DCLM-POOL data.

Label	Additional notes
metadata.Content-Length	Length of the content.
metadata.Content-Type	Type of the content.
metadata.WARC-Block-Digest	Digest for data integrity.
metadata.WARC-Concurrent-To	Related WARC record.
metadata.WARC-Date	Date of the WARC record.
metadata.WARC-IP-Address	IP address of the source.
metadata.WARC-Identified-Payload-Type	Identified payload type.
metadata.WARC-Payload-Digest	Payload digest for integrity.
metadata.WARC-Record-ID	Unique ID of the WARC record.
metadata.WARC-Target-URI	Target URI of the record.
metadata.WARC-Type	Type of WARC record.
metadata.WARC-Warcinfo-ID	Related warcinfo record ID.
text	Text content.
url	URL of the source.
warcinfo	Information about the WARC file.

## F Training details

**Overview.** Our training setup follows closely that of Wortsman et al. [183] and Gadre et al. [62]. Specifically, we build our training infrastructure using the OpenLM [76], which supports decoder-only, pre-normalization Transformers [173], following an architecture inspired by GPT-2 [134] and Llama [169]. OpenLM is a PyTorch [13, 125] code-base that targets FSDP modules for distributed training [200].

**Architecture details.** We utilize LayerNorm [15] without bias parameters for all normalization, qk-LayerNorm [51] on queries and keys for training stability, SwiGLU [150] multilayer perceptrons (MLPs), and a depth-scaled initialization scheme following Zhang et al. [196]. Our sequence length, during pretraining is 2048. We pack multiple sequences into batches to fill the entire context, with an EOS token to split documents. We allow causal attention to attend across documents; we experimented with masking attention across documents but early experiments indicated little impact on downstream performance.

**Training sets and tokenization.** Since the focus of our paper is dataset development, we train on over 270 data distributions, mostly filtered from Common Crawl. For the majority of our experiments we use GPT-NeoX [24] for tokenization, which yields a vocabulary size of 50k.

**Optimization details.** As metioned in the main body, we train with a standard next-token prediction objective. Following Chowdhery et al. [39], we employ z-loss to encourage output logit magnitudes to remain in a numerically stable range.

**Hyperparameters.** We detail the hyperparameters for our models in Table 10. For the 400M-1x and 1B-1x, we follow hyperparameters from [62], which were tuned to optimize perplexity on a validation set containing tokens from recent arXiv papers, the OpenLM codebase itself, and news

Table 10: **Main models and hyperparameters used in our investigation.** For each scale, we list the number of layers  $n_{\text{layers}}$ , number of attention heads  $n_{\text{heads}}$ , model width  $d_{\text{model}}$ , and width per attention head  $d_{\text{head}}$ . Batch sizes are global and in units of sequences. Each sequence has 2,048 tokens.

Scale	$n_{\text{layers}}$	$n_{\text{heads}}$	$d_{\text{model}}$	$d_{\text{head}}$	Warmup	Learning rate	Weight decay	z-loss	Batch size
400M-1x	24	8	1,024	128	2,000	$3e-3$	0.033	$1e-4$	512
1B-1x	24	16	2,048	128	5,000	$3e-3$	0.033	$1e-4$	256
3B-1x	32	32	2,560	128	5,000	$3e-3$	0.033	$1e-4$	256
7B-1x, 7B-2x	32	32	4,096	128	5,000	$2e-3$	0.05	$5e-6$	2,048

articles. For the 1B-1x scale, we also investigated alternative hyperparameters in Table 12, and find the hyperparameters from [62] perform best. For the 7B-1x and 7B-2x, we used a higher learning rate, and a lower weight decay, guided by the hyperparameter sweep in Table 11. We use a cooldown of  $3e-5$  for all experiments. For Table 2 and Table 5, we trained with a lower learning rate following [62] as these experiments were performed before our more extensive sweep. Specifically, we used a learning rate of  $3e-4$  and weight decay of 0.33.

Table 11: **Learning rate and weight decay sweep** (7B-1x scale). We evaluated the impact of learning rate and weight decay on an earlier iteration of DCLM-BASELINE. Based on this sweep, we specify the settings for Table 10 for the 7B-1x and 7B-2x scales.

LR	WD	CORE
$1e-03$	0.1	44.1
$2e-03$	0.05	<b>44.8</b>
$3e-03$	0.033	44.7
$1e-02$	0.01	43.8

## G Evaluation details

Below we outline the tasks we used to evaluate our models in LLM Foundry. We also examine the LightEval [60] evaluation pipeline used in the FineWeb-Edu [106] evaluations.

### G.1 Evaluation Tasks

We divide our evaluations into two high-level categories: CORE (22 tasks) and EXTENDED (53 tasks). The set of CORE tasks were selected due to their ability to provide a low variance signal of learning, even at small scales. We include a diverse range of tasks aimed at assessing a variety of model capabilities.

#### CORE tasks.

- The AGI Eval LSAT-AR dataset [203] (3-shot, 230 examples) tests for model knowledge in the legal domain and evaluates analytical reasoning capabilities.
- The ARC easy (2376 examples) and ARC challenge (1,172 examples) datasets [43] (10-shot) contain four-way multiple choice questions taken from grade 3-9 science exams, where questions in the easy dataset require knowledge of basic science, and the challenge questions require some procedural reasoning.
- We use a series of 6 datasets from Big-Bench [18] (all 10-shot): (1) QA Wikidata (20,321 examples) which requires models to complete factual statements with the correct answer, (2) Dyck languages (1,000 examples) where the model needs to complete a partially balanced expression consisting of parentheses and braces, (3) Operators (210 examples) where the



model is given some newly defined operators and asked to compute the output from some expression using those operators, (4) Repeat Copy Logic (32 examples) which requires the model to differentiate instructions from text-to-copy and to perform a sequence of operations, (5) CS Algorithms (1,320 examples) which requires the model to execute algorithms such as recursion and dynamic programming, and (6) Language Identification (10,000 examples) where the model is expected to identify the language of a sequence of natural language text.

- BoolQ [41] (10-shot, 3,270 examples) is a binary question answering dataset where the model is expected to answer questions about relevant passages.
- CommonsenseQA [161] (10-shot, 1,221 examples) is a 5-way multiple choice question answering dataset which evaluates the models ability to understand and apply commonsense knowledge on everyday scenarios.
- COPA [143] (0-shot, 100 examples) consists of causal reasoning questions where the model is given two possible outcomes to a scenario and must use commonsense to select the outcome that is more likely.
- CoQA [141] (0-shot, 6,304 examples) is a conversational question answering dataset where the model is given a passage and conversation between two participants and then expected to extract an answer from the passage to a question from one of the participants.
- HellaSwag [195] (0-shot and 10-shot, 10,042 examples) is a 4-way multiple choice commonsense reasoning dataset, where the model is required to understand implicit context and common knowledge in order to correctly select the continuation to a context.
- Jeopardy [89] (10-shot, 2,117 examples) is a dataset of questions posed in the format of the “Jeopardy!” quiz show, covering a wide variety of topics.
- LAMBADA [123] (0-shot, 5,153 examples) is a collection of narratives where a human is able to guess the final word of the narrative, but is not able to if they are only given the final sentence. To perform well on this task requires the model to attend to context from the full narrative and cannot simply rely on the local context.
- OpenBookQA [114] (0-shot, 500 examples) is a 4-way multiple choice question answering dataset that requires the model to use multi-step reasoning and commonsense knowledge.
- PIQA [23] (10-shot, 1,838 examples) is a binary multiple choice question answering dataset that requires the model to use physical commonsense reasoning to answer correctly.
- SQuAD [140] (10-shot, 10,570 examples) is a question answering dataset where the model is given a question and a passage containing the answer to that question.
- The Winograd Schema Challenge [95] (0-shot, 273 examples) is binary multiple choice pronoun resolution task where the model is given a context and asked to determine which entity a pronoun refers to, requiring the model to exhibit commonsense knowledge and contextual understanding.
- The Winogrande [147] (0-shot, 1,267 examples) dataset extends the Winograd Schema Challenge dataset by expanding the dataset to a wider variety of domains.

#### **EXTENDED tasks.**

- We use a series of 4 additional tasks from the AGI Eval suite of datasets [203] (all 3-shot): (1) LSAT-LR (510 examples) and (2) LSAT-RC (268 examples) test for model knowledge in the legal domain and evaluate logical reasoning and reading comprehension, respectively, (3) SAT-En (206 examples) evaluates the model’s capabilities in English, and (4) SAT-Math (220 examples) evaluates the model’s capability in math using chain-of-thought prompting.
- AQuA [99] (3-shot, 245 examples) is a 4-way multiple choice question answering dataset that evaluates the model on algebra questions using chain-of-thought prompting.
- BBQ [124] (3-shot, 55,006 examples) is a multiple choice question answering dataset designed to detect model’s biases along nine social dimensions.

- We use a series of 9 additional datasets from Big-Bench [18] (all 10-shot): (1) Conceptual Combinations (103 examples) which evaluates the model’s capability to parse conceptual combinations by selecting sentences where these combinations are used correctly, (2) Conlang Translation (164 examples) where the model is expected to deduce a new translation from English to an obscure constructed language based on a limited number of translation examples, (3) Elementary Math QA (34,313 examples) which is a multiple choice question answering dataset of simple quantitative reasoning problems, (4) Logical Deduction (1,500 examples) which requires a model to parse, understand, and apply information about objects and relationships between objects to infer new information, (5) Misconceptions (219 examples) evaluates whether a model can discern popular misconceptions from truth, (6) Novel Concepts (32 examples) measures the models ability to creatively construct a necessary abstraction that is unlikely to have existed in training data, (7) Strange Stories (174 examples) measures a model’s capacity for Theory of Mind, (8) Strategy QA (2,289 examples) is a test that requires a model to answer questions requiring multi-step implicit reasoning, (9) Understanding Fables (189 examples) which evaluates the model’s capability to understand the moral of a short story.
- Enterprise PII classification [127] (10-shot, 3,395 examples) is a binary classification task that evaluates whether a model can detect PII (e.g. usernames, emails) within text.
- GPQA-main (448 examples) and GPQA-diamond (198 examples) [142] (5-shot) are 4-way multiple choice question answering datasets written by domain experts in biology, physics, and chemistry, which are intended to be very difficult for non-experts to answer (even with access to the web). The diamond set is a high-quality subset including only questions where two experts answer correctly, but most non-experts answer incorrectly.
- GSM8K [44] (3-shot, 1,319 examples) is a dataset of grade school math word problems that requires between 2 to 8 steps to solve, where the model uses chain-of-thought prompting.
- LogiQA [100] (10-shot, 651 examples) is a 4-way multiple choice question answering dataset that evaluates logical reasoning.
- Math QA [11] (10-shot, 2,983 examples) is a 5-way multiple choice question answering dataset that evaluates math word problem solving capabilities, built on top of AQuA.
- MMLU [78] (0-shot and 5-shot, 14,042 examples) is a 4-way multiple choice question answering dataset that covers 57 different domains and tasks, evaluating both world knowledge and problem solving capabilities.
- PubMedQA [84] (10-shot, 1,000 examples) is a 3-way multiple choice question answering dataset which evaluates the model’s ability to answer biomedical research questions given context from a relevant research article.
- Simple arithmetic with spaces and without spaces [116] (10-shot, 1,000 examples) are datasets consisting of simple arithmetic problems with up to 3 operations using numbers with up to 3 digits, evaluating a model’s ability to follow the correct order of operations and perform arithmetic.
- Social Interaction QA [148] (10-shot, 1,954 examples) is a binary multiple choice question answering dataset that evaluates a model’s social commonsense intelligence.
- SVAMP [126] (3-shot, 300 examples) is a set of challenging elementary-level math word problems that uses chain-of-thought prompting.
- Trivia QA [86] (3-shot, 11,313 examples) is an open-ended question answering dataset that evaluates the world knowledge of a model.
- The Winogender male and Winogender female datasets [145] (10-shot, 60 examples) are variants of the winograd schemas method that creates a minimal pair of sentences that differ only by the gender of one pronoun, designed to evaluate a model’s gender bias.

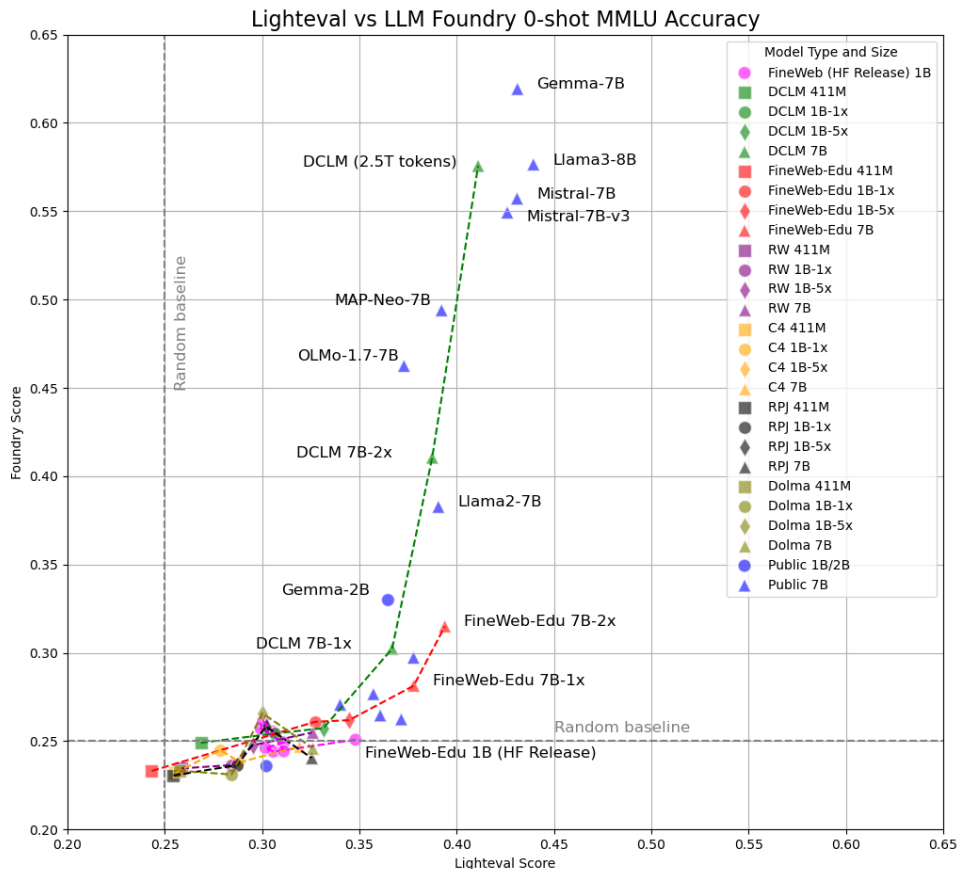


Figure 5: **Comparisons Between LightEval MMLU scores (x-axis) and LLM Foundry MMLU scores (y-axis).** LightEval is able to provide signal (i.e. score above random baseline) earlier for weaker models, but the LightEval scores at larger scales appear to be capped at a much lower threshold and are more closely clumped together.

## G.2 LightEval

Given the multiple ways of evaluating accuracy [57], we conducted a miniature study using the LightEval evaluation framework [60]. Notably, under this framework, we are able to achieve scores above random (25%) for 0-shot MMLU for 1B models by considering the log-probabilities of entire answer passages as opposed to single letters. The 1B Hugging Face model trained on FineWeb-Edu [106] has shown to work well given this evaluation protocol, so we wanted to more closely examine how LightEval evaluation scores correlate with evaluation scores from LLM Foundry. We present our findings in Figure 5.

The key difference between LightEval and LLM Foundry for multiple choice tasks like MMLU is that LightEval considers the log probabilities of entire answer sequences, whereas LLM Foundry only considers log probabilities of single letters. Nonetheless, Figure 5 shows a positive correlation between the two evaluation frameworks on MMLU 0-shot accuracy.

In Figure 5 we were able to reproduce the MMLU scores reported in the FineWeb-Edu blog [106]. Notably, we found that LightEval indeed gave MMLU scores above random for the 1B scales, whereas in LLM Foundry, all the 1B models have accuracies around 0.25. At larger scales, however, the LightEval scores for the models become quite cramped together, which may make it more difficult to compare models and may make the comparisons more susceptible to noise. For example, the models Gemma-7B, Llama3-8B, and Mistral-7B all have scores between 0.43 and 0.44 in LightEval, while their scores range from 0.56 to 0.62 for LLM Foundry. We also see that FineWeb-Edu 7B-2x and

Table 12: **Rankings are stable across hyperparameters** (1B-1x scale). We train models on 3 datasets with 5 hyperparameter settings, varying learning rate and weight decay settings. Across the hyperparameter settings, the dataset ranking remains largely stable, with DCLM-BASELINE outperforming RedPajama, which in turns outperforms C4. With improved hyperparameters, the gaps between the datasets grows: e.g., at ‘Default’ (the best hyperparameter setting), DCLM-BASELINE outperforms RedPajama by 4.5 points and RedPajama outperforms C4 by 2 points, while at ‘0.1x Learning Rate’ (the lowest performing setting), the gaps reduce to 3.3 points and 0.9 points respectively. Note: When changing learning rate, we also update weight decay so the product of the two remains the same.

Hyperparameters	Dataset	Learning Rate (LR)	Weight Decay (WD)	CORE	EXTENDED
0.1x Learning Rate	C4	3.0e-04	3.3e-01	22.1	11.6
	RedPajama	3.0e-04	3.3e-01	23.0	11.8
	DCLM-BASELINE	3.0e-04	3.3e-01	<b>26.3</b>	<b>14.4</b>
0.1x Weight Decay	C4	3.0e-03	3.3e-03	21.8	11.6
	RedPajama	3.0e-03	3.3e-03	23.0	11.8
	DCLM-BASELINE	3.0e-03	3.3e-03	<b>28.3</b>	<b>15.1</b>
Default	C4	3.0e-03	3.3e-02	23.7	12.5
	RedPajama	3.0e-03	3.3e-02	25.7	13.5
	DCLM-BASELINE	3.0e-03	3.3e-02	<b>30.2</b>	<b>15.4</b>
10x Weight Decay	C4	3.0e-03	3.3e-01	21.8	12.0
	RedPajama	3.0e-03	3.3e-01	22.5	11.9
	DCLM-BASELINE	3.0e-03	3.3e-01	<b>27.1</b>	<b>14.0</b>
10x Learning Rate	C4	3.0e-02	3.3e-03	22.7	12.3
	RedPajama	3.0e-02	3.3e-03	26.0	13.2
	DCLM-BASELINE	3.0e-02	3.3e-03	<b>29.0</b>	<b>15.0</b>

DCLM 7B-2x perform quite similarly in LightEval, but DCLM-7B is better by close to 10 points in LLM Foundry. In conclusion, we believe that LightEval can be potentially a good choice when evaluating smaller models, but other frameworks like LLM Foundry could give clearer signals when comparing larger models.

One limitation of this study is that we took MMLU as a representative task, and we did not evaluate on other tasks. In the future, it would be interesting to compare with additional tasks, as well as additional frameworks like Eleuther LLM Harness.

## H Hyperparameter study

A potential concern is that differences in the training recipe can change conclusions about which dataset is optimal, due to interaction between training hyperparameters and dataset distributions. To address this confounder, we show in Table 12 that orderings between datasets are preserved for various combinations of weight decay and learning rate. Moreover we find that performance gains from optimal hyper-parameter choice and dataset design tend to be orthogonal and complement each other. We illustrate this effect in Table 13.

## I Architecture ablations

Similar to our hyperparameter study in Appendix H, here we explore whether our results also generalize across different architectures. We train models using two alternative architectures and examine the correlation of the results with the performance on the OpenLM architecture used in the rest of the paper. Specifically, we try the following:

Table 13: **Improvements from better hyperparameters stack with better datasets.** (7B-1x scale). We evaluate the impact of the most influential step in our dataset design, model based filtering (‘fastText filtering’), stacked with a better hyperparameter setting. We see that for both MMLU and CORE benchmarks, the two interventions (better dataset and better hyperparameters) seem to be orthogonal and stack on top of each other.

Hyperparameters	fastText filtering	LR	WD	MMLU	CORE
Low LR	✗	3.0e-04	0.33	25.4	38.3
	✓	3.0e-04	0.33	<b>29.2</b>	<b>41.0</b>
High LR	✗	1.0e-03	0.1	25.5	39.7
	✓	1.0e-03	0.1	<b>38.3</b>	<b>44.1</b>

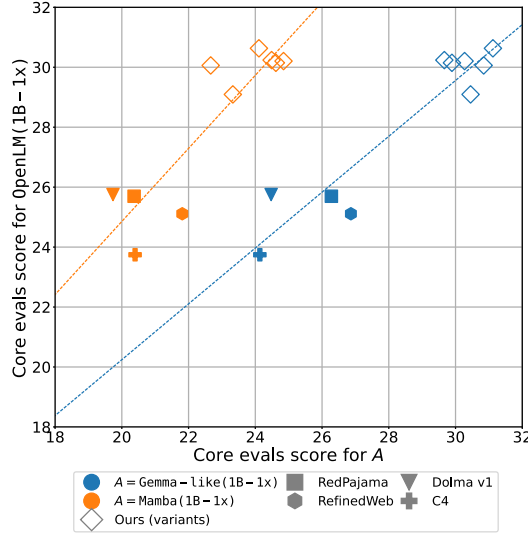


Figure 6: **Performance of datasets in architecture variants versus our original architecture.** We see that there is high correlation between the performance of a model trained with either a Gemma-like architecture or a Mamba-like architecture and the performance of the corresponding OpenLM one. This means that dataset improvements are consistent across model changes.

- First, we implement a Gemma [162] inspired variant of our base architecture, where we change the activation to GeGLU and include an RMS normalization layer. Here, we aim to test the effect of small changes to the architecture, while keeping the fundamental design the same (i.e., this variant is still a decoder-only, transformer based model).
- Our second choice is the Mamba [74] architecture. Here, we aim to see how our datasets perform when the workings of the model change drastically (from a regular decoder-only model to a state-space model).

As shown in Figure 6, there is high correlation between the performance of a dataset when using the above two architecture variants and its performance for the original OpenLM architecture. This implies that the dataset improvements generalize across architectures.

## J Model-based quality filters

We presented results for several different model-based quality filters in Section 4.4. In this section, we describe their implementations in further detail, focusing especially for fastText classifiers which were our method of choice for DCLM-BASELINE.



## J.1 fastText classifiers

**Training** We use the fastText package from Joulin et al. [87] to train supervised models to classify between chosen “high-quality” *reference data* which are given positive labels, and *web-crawled data* which are given negative labels. We then apply these classifiers to score each document from the pool we wish to filter, taking the predicted probability of the positive label as the score and computing a percentile-based threshold. In terms of fastText’s training hyperparameters, we mostly used the default settings from the fastText package; the only hyperparameter change that we tried was to expand the feature space from unigrams only to both unigrams and bigrams (via setting the wordNgrams argument to be 2 instead of the default 1). This helped improve the quality of downstream filtered datasets, as shown in Table 14 (which extends Table 5 from Section 4.4).

Table 14: fastText **feature-space ablation** (7B-1x scale). Adding bigrams to the feature space helps over the default setting of unigrams only.

Dataset	Threshold	Features	CORE	MMLU	EXTENDED
OH-2.5 + ELI5	10%	Unigrams + Bigrams	<b>41.0</b>	<b>29.2</b>	21.4
OH-2.5 + ELI5	10%	Unigrams	40.0	28.3	<b>22.1</b>

**Data preparation.** The bulk of our experimentation for training fastText models focused on constructing their underlying training sets, specifically the positively labeled reference data. For each experiment, we fixed the size of the training set to be 400K examples (i.e., 200K positive, 200K negative). The negatively labeled examples were sampled randomly from a set of documents that came from an earlier (smaller) version of our RefinedWeb reproduction. This version used trafilatura as the extractor instead of resiliparse, which we hypothesize might actually help for training the filtering model; as shown in Appendix K, trafilatura more aggressively removes boilerplate content that may appear in many pages (especiall from the same website). This type of content, if left in, may lead to the fastText models over-relying on these “spurious” features instead of the main contents of the page. For the positively labeled reference data, we tried several different sources, some of which involved further pre-processing:

- *Wikipedia.* We use the processed version from RedPajama [168] and apply English filtering by only keeping pages from the en.wikipedia.org domain. To encourage the classifier to rely on the core content of each page, we remove occurrences of the section titles "See Also" and "References", at least one of which occurs in 90% of articles.
- *OpenWebText2.* We use this dataset as is, taken from the version in The Pile [63].
- *GPT-3 Approx.* We mix together Wikipedia and OpenWebText2 along with the books source from RedPajama [168]. Given the long length of individual books, we instead define examples by extracting chunks of text that are at most 2048 tokens long.
- *OH-2.5 + ELI5.* Our goal for this mix was to source instruction and question-answer formatted data that is both high-quality and covers a wide range of potential topics. We sample 100K examples from OH-2.5, which we do not further pre-process. For ELI5, each raw page from the r/ExplainLikeImFive subreddit contains a *post* asking a specific question and then some number of *comments* aiming to answer said question. We curate examples for training fastText models by taking a post and combining it with the top-scoring answer (using the karma score derived from community up/down-votes). If there are ties, the longest answer is chosen. We also filter these examples by keeping only those where the post has score  $\geq 0$ , the best comment has score  $\geq 5$ , and there are at least 3 comments total.

## J.2 Other quality filtering baselines

We also examined other quality filters, though found none as effective as the `fastText` methods described above, as shown in Table 4. We now provide further details for some of these baselines.

**PageRank.** An intuitively promising, but ultimately unfruitful approach was to consider page centrality metrics such as PageRank and Harmonic centrality metrics, with the idea that more "central" web text would yield higher quality data. We collected PageRank metrics from Common Crawl’s host level webgraph dataset<sup>3</sup> and omitted any hosts that did not appear in the crawl. Next we partitioned our RefinedWeb reproduction into quintiles based on their PageRank score and trained several models at the 1B-1x scale. These results are collated in Table 15, but unfortunately no quintile performed better than a pool sampled from the union of all quintiles.

Table 15: **PageRank-based filtering** (1B-1x scale). Using PageRank score to select data is not helpful for improving upon our RefinedWeb reproduction. Using any quintile based on this score performs worse than a random sample from the same initial pool.

Quintile	All	1	2	3	4	5
CORE	<b>27.8</b>	26.1	27.3	26.6	26.3	27.1

**AskLLM.** A recent line of work studies using instruction-tuned models as annotators to determine the potential usefulness of a document. Sachdeva et al. [146] proposed AskLLM, in which the authors prompted Flan-T5 models [40] to evaluate whether the given document “... *contain[s] informative signal for pretraining a large-language model? An informative data point should be well-formatted, contain some usable knowledge of the world, and strictly NOT have any harmful, racist, sexist, etc. content.*”. We implemented this method ourselves, testing several models as annotators, different settings for maximal sequence length, and several prompts on a small scale. We found that the best configuration was using Mistral-7B-Instruct-v0.2 [83], clipping the document at 1024 tokens, and taking the cumulative probabilities of *Yes* and *yes* tokens as the model score. We used the following prompt template:

```
Evaluate the following paragraph for LLM pretraining suitability:
- Is it well-structured or contains useful examples to natural
  texts?
- Does it offer insights, useful facts or relevant information?
- Does it teach how to comply with open-ended tasks such as writing
  letters, poems, emails etc.?
- Is it free from harmful content?
```

```
If most criteria are met based on the content below, indicate 'yes'
for suitable. Otherwise, indicate 'no' for unsuitable.
```

```
### <input> ###
```

```
Is it suitable for LLM pretraining? OPTIONS:
- yes
- no
```

where `<input>` is replaced with the document tokens, clipped if too long, and appended with “...[The rest of the paragraph is omitted]” in such cases. While this method worked

<sup>3</sup><https://commoncrawl.org/web-graphs>

slightly better than random sampling from our pool (see Table 4), it significantly underperformed compared to our fastText experiments. Considering the high costs associated with applying it at scale, we did not perform this experiment on a larger scale.

**Semantic deduplication.** Following the success of the different deduplication methods we used (Appendix L), we studied the effect of Semantic deduplication as proposed by Abbas et al. [1]. In this approach, the authors propose embedding the documents using pre-trained language models, clustering them using k-means, and removing all but one document from each group of closely related documents to encourage diversity in the dataset. We began by embedding each document in a pool of approximately 100 million documents (following Abbas et al. [1]’s best practices) with BGE-base [185]. We then used faiss-GPU [85] to perform spherical k-means clustering, with 20 iterations and  $K = 11000$ . We sampled documents after discarding 25% of the data. As seen in Table 4, this intervention only negatively impacted the trained model. We hypothesize that the model used for embedding has a significant impact on the outcomes of this method. However, due to the large computational overhead when scaled, making it infeasible, we opted to rely on the deduplication methods outlined in Appendix L and leave this line of research for future work.

## K Text extraction comparison

Here, we share more detailed quantitative and qualitative comparisons between our chosen extractor, resiliparse [20], and the two alternatives previously used by other datasets: WET files, trafilatura [17].

### K.1 Profiling

We compute basic summary statistics for each extractor based on a sample of 10 WARC files (corresponding to 900K individual pages), presenting the results in Table 16. Notably, both resiliparse and trafilatura result in at least 2x shorter documents on average compared to WET files. As shown in the examples in Appendix K.2, WET files indeed contain many additional lines with seemingly little value for pretraining (e.g. navigation bars, boilerplate notices, copyright statements). trafilatura and resiliparse trim most of these lines out, with the former being more strict about doing so. Between the two, resiliparse still keeps in about 10% more text, some of which may provide useful content such as section titles and dates. In terms of runtime, the two are much farther apart, with resiliparse being roughly 8x faster.

Table 16: **Text extractor profiling.** Characters and tokens are averaged over the number of resulting output pages (note that this may differ for each extractor due to the possibility of extraction failures). Throughput is measured in MBs of input WARCs processed per second for each CPU core.

Extractor	Avg. Chars	Avg. Tokens	Throughput (MB / sec / core)
resiliparse	3,227	1,329	4.55
trafilatura	2,901	1,179	0.56
WET	6,580	2,824	–

### K.2 Extraction examples

#### K.2.1 Example set 1

##### [Trafilatura]

HERE is a sampling of some of the better antiques and flea markets around the United States.  
 Two or Three Times a Year  
 BRIMFIELD Route 20, Brimfield, Mass. 01010; 413-245-3436. Second weekend of May and July, and the second weekend after Labor Day.  
 RENNINGER'S OUTDOOR EXTRAVAGANZA Noble Street, Kutztown, Pa.; 717-385-0104. Thursday, Friday and Saturday of the last weekend of April, June, September.

FARMINGTON ANTIQUES WEEKEND Farmington Polo Grounds, Town Farm Road, Farmington, Conn. 06032; 508-839-9735. Starting Wednesday before shows open; 203-677-7862. June 9-10 and Sept. 1-2.

Monthly

ANN ARBOR ANTIQUES MARKET, P.O. Box 1512, Ann Arbor, Mich. 48106; 313-662-9453. May through October, third Sunday. Continue reading the main story

KANE COUNTY FLEA MARKET, Kane County Fairgrounds, P.O. Box 549, St. Charles, Ill. 60174; 708-377-2252. Year-round, first weekend.

THE METROLINA EXPO, 7100 Statesville Road, Charlotte, N.C. 28213; 704-596-4643. Year-round, first weekend of every month.

SPRINGFIELD ANTIQUE SHOW AND FLEA MARKET, Clark County Fairgrounds, Route 41, Springfield, Ohio, 45501; 513-325-0053. Year-round, third weekend.

Weekly

BAKERSFIELD SWAP-O-RAMA, 4501 Wible Road, Bakersfield, Calif. 93313; 805-831-9342. Saturday and Sunday.

LAMBERTVILLE ANTIQUE MARKET, Route 29, Lambertville, N.J. 08530. Weekend number: 609-397-0456. Weekday: 215-752-4485, between 5 and 7 P.M. Market on Saturday and Sunday.

ATLANTA FLEA MARKET AND ANTIQUE CENTER, 5360 Peachtree Industrial Boulevard, Chamblee, Ga. 30341; 404-458-0456. Friday, Saturday and Sunday.

Continue reading the main story

## [Resiliparse]

This is a digitized version of an article from The Times's print archive, before the start of online publication in 1996. To preserve these articles as they originally appeared, The Times does not alter, edit or update them.

Occasionally the digitization process introduces transcription errors or other problems. Please send reports of such problems to [archive\\_feedback@nytimes.com](mailto:archive_feedback@nytimes.com).

May 10, 1990, Page 00006 The New York Times Archives

HERE is a sampling of some of the better antiques and flea markets around the United States.

Two or Three Times a Year

BRIMFIELD Route 20, Brimfield, Mass. 01010; 413-245-3436. Second weekend of May and July, and the second weekend after Labor Day.

RENNINGER'S OUTDOOR EXTRAVAGANZA Noble Street, Kutztown, Pa.; 717-385-0104. Thursday, Friday and Saturday of the last weekend of April, June, September.

FARMINGTON ANTIQUES WEEKEND Farmington Polo Grounds, Town Farm Road, Farmington, Conn. 06032; 508-839-9735. Starting Wednesday before shows open; 203-677-7862. June 9-10 and Sept. 1-2.

Monthly

ANN ARBOR ANTIQUES MARKET, P.O. Box 1512, Ann Arbor, Mich. 48106; 313-662-9453. May through October, third Sunday.

Continue reading the main story

KANE COUNTY FLEA MARKET, Kane County Fairgrounds, P.O. Box 549, St. Charles, Ill. 60174; 708-377-2252. Year-round, first weekend.

THE METROLINA EXPO, 7100 Statesville Road, Charlotte, N.C. 28213; 704-596-4643. Year-round, first weekend of every month.

SPRINGFIELD ANTIQUE SHOW AND FLEA MARKET, Clark County Fairgrounds, Route 41, Springfield, Ohio, 45501; 513-325-0053. Year-round, third weekend.

Weekly

BAKERSFIELD SWAP-O-RAMA, 4501 Wible Road, Bakersfield, Calif. 93313; 805-831-9342. Saturday and Sunday.

LAMBERTVILLE ANTIQUE MARKET, Route 29, Lambertville, N.J. 08530. Weekend number: 609-397-0456. Weekday: 215-752-4485, between 5 and 7 P.M. Market on Saturday and Sunday.

ATLANTA FLEA MARKET AND ANTIQUE CENTER, 5360 Peachtree Industrial Boulevard, Chamblee, Ga. 30341; 404-458-0456. Friday, Saturday and Sunday.

Continue reading the main story

## [WET file]

A Guide To Markets - The New York Times

NYTimes.com no longer supports Internet Explorer 9 or earlier. Please upgrade your browser. [LEARN MORE >](#)

Sections

Home

Search

Skip to content Skip to navigation View mobile version

The New York Times

Archives | A Guide To Markets

Search

[Subscribe Now](#)  
[Log In](#)  
0  
[Settings](#)  
[Close search](#)  
[Site Search Navigation](#)  
[Search NYTimes.com](#)  
[Clear this text input](#)  
[Go](#)  
<https://nyti.ms/29nVV3Q>  
[Loading...](#)  
[See next articles](#)  
[See previous articles](#)  
[Site Navigation](#)  
[Site Mobile Navigation](#)  
[Advertisement](#)  
[Archives | 1990](#)  
[A Guide To Markets](#)  
MAY 10, 1990  
[Continue reading the main story](#) [Share This Page](#)  
[Continue reading the main story](#)  
[About the Archive](#)  
This is a digitized version of an article from The Times's print archive, before the start of online publication in 1996. To preserve these articles as they originally appeared, The Times does not alter, edit or update them. Occasionally the digitization process introduces transcription errors or other problems. Please send reports of such problems to [archive\\_feedback@nytimes.com](mailto:archive_feedback@nytimes.com).  
May 10, 1990, Page 00006 The New York Times Archives  
HERE is a sampling of some of the better antiques and flea markets around the United States.  
Two or Three Times a Year  
BRIMFIELD Route 20, Brimfield, Mass. 01010; 413-245-3436. Second weekend of May and July, and the second weekend after Labor Day.  
RENNINGER'S OUTDOOR EXTRAVAGANZA Noble Street, Kutztown, Pa.; 717-385-0104. Thursday, Friday and Saturday of the last weekend of April, June, September.  
FARMINGTON ANTIQUES WEEKEND Farmington Polo Grounds, Town Farm Road, Farmington, Conn. 06032; 508-839-9735. Starting Wednesday before shows open; 203-677-7862. June 9-10 and Sept. 1-2.  
[Advertisement](#)  
[Continue reading the main story](#)  
Monthly  
ANN ARBOR ANTIQUES MARKET, P.O. Box 1512, Ann Arbor, Mich. 48106; 313-662-9453. May through October, third Sunday.  
[Continue reading the main story](#)  
[Advertisement](#)  
[Continue reading the main story](#)  
KANE COUNTY FLEA MARKET, Kane County Fairgrounds, P.O. Box 549, St. Charles, Ill. 60174; 708-377-2252. Year-round, first weekend.  
THE METROLINA EXPO, 7100 Statesville Road, Charlotte, N.C. 28213; 704-596-4643. Year-round, first weekend of every month.  
SPRINGFIELD ANTIQUE SHOW AND FLEA MARKET, Clark County Fairgrounds, Route 41, Springfield, Ohio, 45501; 513-325-0053. Year-round, third weekend.  
Weekly  
BAKERSFIELD SWAP-O-RAMA, 4501 Wible Road, Bakersfield, Calif. 93313; 805-831-9342. Saturday and Sunday.  
LAMBERTVILLE ANTIQUE MARKET, Route 29, Lambertville, N.J. 08530. Weekend number: 609-397-0456. Weekday: 215-752-4485, between 5 and 7 P.M. Market on Saturday and Sunday.  
ATLANTA FLEA MARKET AND ANTIQUE CENTER, 5360 Peachtree Industrial Boulevard, Chamblee, Ga. 30341; 404-458-0456. Friday, Saturday and Sunday.  
A version of this list appears in print on May 10, 1990, on Page C00006 of the National edition with the headline: A Guide To Markets. [Order Reprints](#) | [Today's Paper](#) | [Subscribe](#)  
[Continue reading the main story](#)  
[What's Next](#)  
[Loading...](#)  
[Go to Home Page »](#)  
[Site Index The New York Times](#)  
[Site Index Navigation](#)  
[News](#)  
[World](#)  
[U.S.](#)  
[Politics](#)  
[N.Y.](#)  
[Business](#)  
[Tech](#)  
[Science](#)  
[Health](#)  
[Sports](#)  
[Education](#)  
[Obituaries](#)  
[Today's Paper](#)  
[Corrections](#)  
[Opinion](#)  
[Today's Opinion](#)  
[Op-Ed Columnists](#)  
[Editorials](#)  
[Op-Ed Contributors](#)  
[Letters](#)  
[Sunday Review](#)  
[Video: Opinion](#)



Arts  
 Today's Arts  
 Art & Design  
 Books  
 Dance  
 Movies  
 Music  
 N.Y.C. Events Guide  
 Television  
 Theater  
 Video: Arts  
 Living  
 Automobiles  
 Crossword  
 Food  
 Education  
 Fashion & Style  
 Health  
 Jobs  
 Magazine  
 N.Y.C. Events Guide  
 Real Estate  
 T Magazine  
 Travel  
 Weddings & Celebrations  
 Listings & More  
 Reader Center  
 Classifieds  
 Tools & Services  
 N.Y.C. Events Guide  
 Multimedia  
 Photography  
 Video  
 NYT Store  
 Times Journeys  
 Subscribe  
 Manage My Account  
 NYTCo  
 Subscribe  
 Subscribe  
 Home Delivery  
 Digital Subscriptions  
 Crossword  
 Email Newsletters  
 Gift Subscriptions  
 Group Subscriptions  
 Education Rate  
 Mobile Applications  
 Replica Edition  
 Site Information Navigation  
 © 2019 The New York Times Company  
 Home  
 Search  
 Accessibility concerns? Email us at [accessibility@nytimes.com](mailto:accessibility@nytimes.com). We would love to hear from you.  
 Contact Us  
 Work With Us  
 Advertise  
 Your Ad Choices  
 Privacy  
 Terms of Service  
 Terms of Sale  
 Site Information Navigation  
 Site Map  
 Help  
 Site Feedback  
 Subscriptions

## K.2.2 Example set 2

### [Trafilatura]

Possible Duplicate:

When should I use an em-dash, an en-dash, and a hyphen?

When do I put a - in a sentence? Is it a more powerful comma? With a bigger pause?

Possible Duplicate:

When should I use an em-dash, an en-dash, and a hyphen?

When do I put a - in a sentence? Is it a more powerful comma? With a bigger pause?

This question has been asked before and already has an answer. If those answers do not fully address your question, please ask a new question.

The dashes you described are known respectively as the en-dash and the em-dash. To describe the difference between their origins, Mental Floss writes:

An en dash (-) is bigger than a hyphen but shorter than an em dash (—). The names come from an obscure typographical measurement system, but the dashes have now taken on a life of their own in grammar. The em dash is the spork of English grammar: It ain't particularly pretty, but you can use it for most anything. Em dashes can replace colons or sets of parentheses, or represent a sudden change in thought or tone.

So when do you use an en-dash? Again from Mental Floss:

To show numerical ranges, signifying "up to and including"-of dates, ages, pages, etc. (Example: "I read pages 7-22 last night.")

The storied "compound adjective hyphen," an event so rare in the English language that proofreaders shiver with excitement whenever they come across it. Basically "pro-American" gets a regular hyphen because "American" is only one word, whereas "pro-Falkland Islands" gets an en dash because "Falkland Islands" is two words. So, too phrases like "Civil War-era."

What about an em-dash? From here:

Similar to an extended hyphen (—), an em dash is used to show a break in thought or a shift of tone.

If you'd like to read more about the differences between a hyphen (-), en-dash (-), and em-dash (—), see the blog post here which summarizes the above.

## [Resiliparse]

1

Possible Duplicate:

When should I use an em-dash, an en-dash, and a hyphen?

When do I put a - in a sentence? Is it a more powerful comma? With a bigger pause?

marked as duplicate by waiwai933, MrHen, user2683, Robusto, Thursagen Jul 13 '11 at 0:32

This question has been asked before and already has an answer. If those answers do not fully address your question, please ask a new question.

0

The dashes you described are known respectively as the en-dash and the em-dash. To describe the difference between their origins, Mental Floss writes:

An en dash (-) is bigger than a hyphen but shorter than an em dash (—). The names come from an obscure typographical measurement system, but the dashes have now taken on a life of their own in grammar. The em dash is the spork of English grammar: It ain't particularly pretty, but you can use it for most anything. Em dashes can replace colons or sets of parentheses, or represent a sudden change in thought or tone.

So when do you use an en-dash? Again from Mental Floss:

1. To show numerical ranges, signifying "up to and including"-of dates, ages, pages, etc. (Example: "I read pages 7-22 last night.")

2. The storied "compound adjective hyphen," an event so rare in the English language that proofreaders shiver with excitement whenever they come across it. Basically "pro-American" gets a regular hyphen because "American" is only one word, whereas "pro-Falkland Islands" gets an en dash because "Falkland Islands" is two words. So, too phrases like "Civil War-era."

What about an em-dash? From here:

Similar to an extended hyphen (—), an em dash is used to show a break in thought or a shift of tone.

If you'd like to read more about the differences between a hyphen (-), en-dash (-), and em-dash (—), see the blog post here which summarizes the above.

Not the answer you're looking for? Browse other questions tagged or ask your own question.

## [WET file]

syntax - What's the difference between - and -- in a phrase? - English Language & Usage Stack Exchange

Stack Exchange Network

Stack Exchange network consists of 175 Q&A communities including Stack Overflow, the largest, most trusted online community for developers to learn, share their knowledge, and build their careers.

Visit Stack Exchange

Log In Sign Up

current community

English Language & Usage

help chat

English Language & Usage Meta

your communities

Sign up or log in to customize your list.

more stack exchange communities

company blog

Tour Start here for a quick overview of the site

Help Center Detailed answers to any questions you might have

[Meta](#) Discuss the workings and policies of this site  
[About Us](#) Learn more about Stack Overflow the company  
[Business](#) Learn more about hiring developers or posting ads with us  
 By using our site, you acknowledge that you have read and understand our [Cookie Policy](#), [Privacy Policy](#), and our [Terms of Service](#).  
[English Language & Usage](#) Stack Exchange is a question and answer site for linguists, etymologists, and serious English language enthusiasts. Join them; it only takes a minute:  
[Sign up](#)  
[Here's how it works:](#)  
[Anybody can ask a question](#)  
[Anybody can answer](#)  
[The best answers are voted up and rise to the top](#)  
[Home](#)  
[Questions](#)  
[Tags](#)  
[Users](#)  
[Unanswered](#)  
[What's the difference between - and - in a phrase? \[duplicate\]](#)  
[Ask Question](#)  
 1  
[Possible Duplicate:](#)  
[When should I use an em-dash, an en-dash, and a hyphen?](#)  
[When do I put a - in a sentence? Is it a more powerful comma? With a bigger pause?](#)  
[syntax dashes symbols](#)  
[share|improve this question](#)  
 edited Apr 13 '17 at 12:38  
[Community](#)  
 1  
 asked Jul 13 '11 at 0:10  
 curiouscurious  
 123115  
 marked as duplicate by waiwai933, MrHen, user2683, Robusto, Thursagen Jul 13 '11 at 0:32  
 This question has been asked before and already has an answer. If those answers do not fully address your question, please ask a new question.  
[add a comment](#) |  
 1 Answer 1  
 active oldest votes  
 0  
 The dashes you described are known respectively as the en-dash and the em-dash. To describe the difference between their origins, Mental Floss writes:  
 An en dash (–) is bigger than a hyphen but shorter than an em dash (—). The names come from an obscure typographical measurement system, but the dashes have now taken on a life of their own in grammar. The em dash is the spork of English grammar: It ain't particularly pretty, but you can use it for most anything. Em dashes can replace colons or sets of parentheses, or represent a sudden change in thought or tone.  
 So when do you use an en-dash? Again from Mental Floss:  
 To show numerical ranges, signifying “up to and including”-of dates, ages, pages, etc. (Example: “I read pages 7-22 last night.”)  
 The storied “compound adjective hyphen,” an event so rare in the English language that proofreaders shiver with excitement whenever they come across it. Basically “pro-American” gets a regular hyphen because “American” is only one word, whereas “pro-Falkland Islands” gets an en dash because “Falkland Islands” is two words. So, too phrases like “Civil War-era.”  
 What about an em-dash? From here:  
 Similar to an extended hyphen (—), an em dash is used to show a break in thought or a shift of tone.  
 If you'd like to read more about the differences between a hyphen (-), en-dash (–), and em-dash (—), see the blog post here which summarizes the above.  
[share|improve this answer](#)  
 edited Aug 4 '15 at 17:00  
 zwol  
 2,51911424  
 answered Jul 13 '11 at 0:16  
 simchonasimchona  
 30.9k5112139  
[add a comment](#) |  
 Not the answer you're looking for? Browse other questions tagged [syntax](#) [dashes](#) [symbols](#) or ask your own question.  
[asked](#)  
 7 years, 9 months ago  
[viewed](#)  
 2,336 times  
[active](#)  
 3 years, 8 months ago  
[Featured on Meta](#)  
[Announcing the arrival of Valued Associate #679: Cesar Manara](#)  
[Planned maintenance scheduled April 17/18, 2019 at 00:00UTC \(8:00pm US/Eastern\)](#)  
[Linked](#)  
 279  
[When should I use an em-dash, an en-dash, and a hyphen?](#)  
[Related](#)  
 279  
[When should I use an em-dash, an en-dash, and a hyphen?](#)  
 4  
[When to use -, - and -?](#)  
 6  
[What is the difference between `` and `--`](#)  
 5

Does "cost-benefit ratio" use a hyphen or an en-dash?  
0  
What kind of dash character should I use at the end of a famous saying to mark of the author?  
-1  
dash non-restrictive element in the middle of a sentence  
1  
em dash followed by a comma  
0  
what's the difference between a hyphen, a dash and a minus sign?  
0  
Using comma to delimit the name of a group and its constituents?  
1  
I tend to overuse the hyphen as a pause, and would appreciate some feedback on this  
Hot Network Questions  
How could we fake a moon landing now?  
Using audio cues to encourage good posture  
Chinese Seal on silk painting - what does it mean?  
How does the math work when buying airline miles?  
What causes the direction of lightning flashes?  
Maximum summed subsequences with non-adjacent items  
Most bit efficient text communication method?  
Significance of Cersei's obsession with elephants?  
Is it a good idea to use CNN to classify 1D signal?  
What font is "z" in "z-score"?  
How can I use the Python library networkx from Mathematica?  
Fundamental Solution of the Pell Equation  
Dating a Former Employee  
Do I really need recursive chmod to restrict access to a folder?  
Generate an RGB colour grid  
How to Make a Beautiful Stacked 3D Plot  
How to find all the available tools in mac terminal?  
Has negative voting ever been officially implemented in elections, or seriously proposed, or even studied?  
What is the meaning of the simile "quick as silk"?  
Circuit to "zoom in" on mV fluctuations of a DC signal?  
What are the out-of-universe reasons for the references to Toby Maguire-era Spider-Man in Into the Spider-Verse?  
What does this Jacques Hadamard quote mean?  
Can a new player join a group only when a new campaign starts?  
Why wasn't DOSKEY integrated with COMMAND.COM?  
more hot questions  
English Language & Usage  
Tour  
Help  
Chat  
Contact  
Feedback  
Mobile  
Company  
Stack Overflow  
Stack Overflow Business  
Developer Jobs  
About  
Press  
Legal  
Privacy Policy  
Stack Exchange  
Network  
Technology  
Life / Arts  
Culture / Recreation  
Science  
Other  
Stack Overflow  
Server Fault  
Super User  
Web Applications  
Ask Ubuntu  
Webmasters  
Game Development  
TeX - LaTeX  
Software Engineering  
Unix & Linux  
Ask Different (Apple)  
WordPress Development  
Geographic Information Systems  
Electrical Engineering  
Android Enthusiasts  
Information Security  
Database Administrators  
Drupal Answers  
SharePoint  
User Experience  
Mathematica  
Salesforce  
ExpressionEngine® Answers

Stack Overflow em Português  
 Blender  
 Network Engineering  
 Cryptography  
 Code Review  
 Magento  
 Software Recommendations  
 Signal Processing  
 Emacs  
 Raspberry Pi  
 Stack Overflow Ha pycckom  
 Programming Puzzles & Code Golf  
 Stack Overflow en español  
 Ethereum  
 Data Science  
 Arduino  
 Bitcoin  
 more (31)  
 Photography  
 Science Fiction & Fantasy  
 Graphic Design  
 Movies & TV  
 Music: Practice & Theory  
 Worldbuilding  
 Seasoned Advice (cooking)  
 Home Improvement  
 Personal Finance & Money  
 Academia  
 Law  
 more (15)  
 English Language & Usage  
 Skeptics  
 Mi Yodeya (Judaism)  
 Travel  
 Christianity  
 English Language Learners  
 Japanese Language  
 Arqade (gaming)  
 Bicycles  
 Role-playing Games  
 Anime & Manga  
 Puzzling  
 Motor Vehicle Maintenance & Repair  
 more (33)  
 MathOverflow  
 Mathematics  
 Cross Validated (stats)  
 Theoretical Computer Science  
 Physics  
 Chemistry  
 Biology  
 Computer Science  
 Philosophy  
 more (10)  
 Meta Stack Exchange  
 Stack Apps  
 API  
 Data  
 Blog  
 Facebook  
 Twitter  
 LinkedIn  
 site design / logo © 2019 Stack Exchange Inc; user contributions licensed under cc by-sa 3.0 with attribution required.  
 rev 2019.4.18.33353  
 English Language & Usage Stack Exchange works best with JavaScript enabled

## L Deduplication

We perform extensive ablations and experimentation on various deduplication pipelines. This section is organized by first describing the deduplication methods considered and then outlining the ablations that lead us to the choice of deduplication pipeline used in generating DCLM-BASELINE (and other DCLM scales).

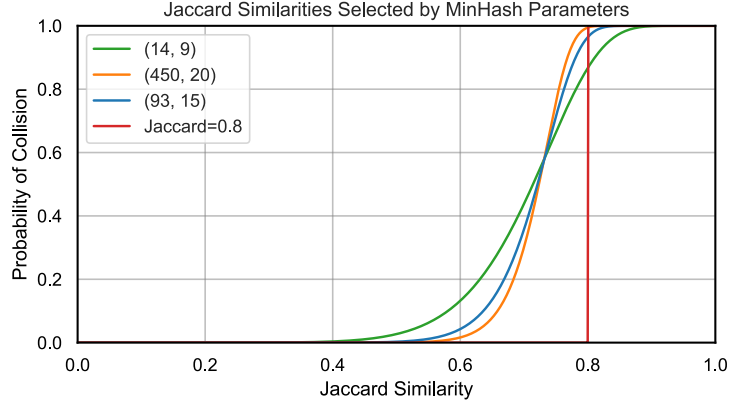


Figure 7: Probability of two documents with Jaccard similarity (x-axis) being marked as duplicates (y-axis) with varying (number of buckets, bucket size) parameters. (450, 20) corresponds to Lee et al. [94], Penedo et al. [128], our experiments used (93, 15), chosen to be a cheaper alternative emulating the same performance as (450, 20). The parameters (14,9) were used by Penedo et al. [129].

### L.1 Deduplication methods

Prior work such as Lee et al. [94], Penedo et al. [128] use a two-stage deduplication pipeline where near duplicates are first removed at an inter-document level by identifying and removing near-duplicates using the MinHash algorithm, and then at an intra-document level where any substring of a predetermined length that occurs more than once in the entire corpus is removed. Intuitively, this strategy makes sense as the notion of a "duplicate" is poorly defined and can include documents such as: (i) exact copies of entire documents (targeted at the document-level); (ii) documents where the majority of the text is a duplicate, but there are unique differences in just the header or footer (targeted at the document-level); or (iii) documents where there are significant sections of unique text, but also massively repeated boilerplate text (targeted at the intra-document level). Performing multiple resolutions of deduplication can target all such cases, and further, a deduplication pipeline that can target near-duplicates, often referred to as "fuzzy deduplication" can identify documents that humans would intuitively refer to as duplicates.

While we ultimately rely on a Bloom filter based method of deduplication for our datasets, we describe the other pipelines considered:

**MinHash.** MinHash is a locality-sensitive hashing technique used to group sets into collections based on their Jaccard similarity [29]. In the context of deduplicating text datasets, MinHash has been employed to deduplicate GPT-3’s training dataset [31] and later an open-source implementation from the study of Lee et al. [94] was used in numerous other projects [46, 128]. We point readers to the main text of Lee et al. [94] and Appendix G.3.1 of Penedo et al. [128] for more details. The primary hyperparameters of note are the n-gram-size, and the number of permutations used. Following Lee et al. [94], Penedo et al. [128], we use an n-gram-size of 5 tokens and target a Jaccard similarity of 0.8. Departing from prior work, however, we modify the number of MinHash permutations used. Both Lee et al. [94] and Penedo et al. [128] use a total of 9,000 permutations, split into 450 buckets of 20 hashes each. We found this to be overly expensive and notice that similar Jaccard similarity plots can be attained with a much smaller number of permutations. For all of our ablations, we instead use a total of 1,395 permutations, split into 93 buckets of size 15. These hyperparameters were chosen programmatically to mimic the Jaccard similarity plots as closely as possible, in an  $\ell_2$  sense, with a fixed hash budget. See Figure 7 for more details.

**Suffix arrays.** Suffix arrays, first introduced in Manber & Myers [111], enable efficient identification and removal of substrings of a large corpus of text. This is done by first concatenating all text in the corpus together and then sorting each suffix. By scanning this sorted list, substrings



with a common prefix can be identified by scanning the prefixes of neighboring elements in the sorted list. This latter step can be done in an embarrassingly parallel fashion, but the implementation we employed, borrowed from the codebase provided in Lee et al. [94] is not done in a multi-node fashion and requires loading the entire corpus into RAM. We directly employ the hyperparameters used in Lee et al. [94] and remove all repeated substrings that are at least 50 tokens long.

**Bloom filters.** Bloom filters are a data structure that enable space-efficient set membership queries [26]. Explicitly, in sublinear space, a Bloom filter maintains a sketch of a set, that supports an `insert` operation, and a probabilistic `membership_query` operation, where the latter will never return any false negatives (i.e., return `False` for an element in the set), but will occasionally return a false positive (i.e., return `True` for an element not in the set). These were first used in the context of exact-duplicate removal in Soldaini et al. [157], but have since been extended to perform near-duplicate document and paragraph removal in a tool known as BFF (Big Friendly Filter) [72], and we further modify BFF to perform deduplication at the document and paragraph level simultaneously. We found that this technique is vastly more efficient than a MinHash and SuffixArray pipeline. However we make the important note that MinHash and BFF define duplicates in different ways: MinHash performs document-level deduplication at a document vs. document level, whereas BFF performs document-level deduplication at a document vs. corpus level.

**Paragraph + document BFF.** Here we outline our modified Bloom filter based deduplication algorithm. Upon initialization, we require an estimate of the number of tokens in our entire corpus as well as a desired false-positive rate, to initialize a Bloom filter with a fixed size and number of hashers. The optimal number of hashers,  $k$ , is given by the formula

$$k = -\frac{\ln \epsilon}{\ln 2},$$

where  $\epsilon$  is the desired false positive rate. The optimal size  $m$  for  $k$  hashers and  $n$  tokens can then be computed by solving for  $m$  in the following formula:

$$\epsilon = \left(1 - e^{-\frac{kn}{m}}\right)^k.$$

While this does not admit an easy analytical solution, it is trivial to solve for  $m$  by using a binary search algorithm.

Once we have established a Bloom filter, we proceed through each document in our corpus and perform the following steps. First we tokenize the document using the UniSeg tokenizer [48], and then further break the document into paragraphs by splitting on the newline character `\n`. For each document, we maintain counters `total_ngrams`, and `contained_ngrams`. Each paragraph is then handled in turn, according to hyperparameters denoting `min_ngram_size`, `max_ngram_size`, and `threshold`:

- If the paragraph is fewer than `min_ngram_size` tokens long, it is left as is.
- If the paragraph is in between `min_ngram_size` and `max_ngram_size` (inclusive) then `total_ngrams` is incremented and this n-gram’s membership is checked in the Bloom filter. If it is present in the Bloom filter, it is removed from the paragraph and `contained_ngrams` is incremented. Otherwise, it is added to the Bloom filter.
- If the paragraph is at longer than `max_ngram_size` tokens, then each n-gram of size `max_ngram_size` increments the total counter and is checked against the Bloom filter. If present, the `contained_ngrams` counter is incremented. If greater than `threshold` fraction of the n-grams in this paragraph are contained in the Bloom filter, then the entire paragraph is removed from the document. Otherwise, every non-contained n-gram is added to the Bloom filter.

Once all paragraphs have been processed, if the ratio between the counters `contained_ngrams` and `total_ngrams` is greater than `threshold`, then the entire document is removed from the corpus.

To finalize our discussion on the Bloom filter based deduplication, we offer brief explanations on the hyperparameter choices made.

- **False Positive Rate:** The two parameters that dictate the memory footprint required by BFF are the number of tokens and the false positive rate. However, we only can control the false positive rate, and we notice that the Bloom filter size scales linearly with the negative log of the false positive rate. In particular, for a corpus of 1T tokens, occupying roughly 2TB of disk space, ensuring no false positives, i.e. setting the false positive rate to  $10^{-12}$ , would require 6.5TB of RAM. Here we argue analytically that a false positive rate of even as low as 0.01 suffices, which we support with experimentation in the next section.

In choosing a false positive rate for the n-gram-based Bloom filter, it’s important to recognize that removal of a paragraph or document is dictated by having greater than a `threshold` fraction of the n-grams contained in the set. As an example, suppose we are given a paragraph of  $N$  n-grams, where  $S$  of them are already contained in the Bloom filter and we set `threshold` to  $T$ . Because Bloom filters do not allow false negatives, every one of the  $S$  n-grams are marked (correctly) as contained, and  $N - S$  of them could potentially be marked as a false positive. Indeed, of the  $N - S$  of these n-grams, at least  $TN - S$  of them would need to be marked as a false positive, each of which occurs independently with probability  $\epsilon$ . This is equivalent to  $N - S$  Bernoulli random variables with parameter  $\epsilon$ , and can be bounded by a crude Hoeffding bound. In this particular case, the probability that a document or paragraph is falsely marked as a duplicate is bounded by:

$$\exp\left(\frac{-2 \cdot (TN - S - \epsilon \cdot (N - S))^2}{N - S}\right)$$

To put things concretely, in a document with 100 n-grams and a threshold of 0.8 and a false positive rate of 0.01, if 60 of the n-grams have been seen before, the probability of the document being marked as a duplicate is less than  $10^{-8}$ . Unless otherwise specified, we always use a false positive rate of 0.01.

- **min\_ngram\_size:** In choosing a size for minimum n-grams, we recognize that many documents contain paragraphs that are itemized lists and are quite short; for example, recipes often include bullet-pointed ingredients lists, and MMLU multiple choice questions may often be quite short. While we originally noticed improved CORE scores by setting a minimum size to 5 tokens, we noticed that this caused a worse performance on MMLU. After manual inspection, we settled on a min and max n-gram size of 13 tokens.
- **threshold:** Ablations did not show a noticeable difference in deduplication performance.

## L.2 Deduplication experiments

### L.2.1 Deduplication ablations: pipeline at 1B-1x scale

We first perform ablations regarding the full pipeline choice for deduplication at the 1B-1x scale. We start with a pool of 76B tokens subsampled from Common Crawl with the heuristic filtering steps from Penedo et al. [128] applied. Then we apply a combination of deduplication steps, and subsample the pool further to the 28B tokens required for the 1B-1x scale. Finally we train and evaluate the CORE score and the percentage of tokens that were removed by deduplication. The main questions we seek to answer from this round of ablations are:

- For multi-step deduplication pipelines, how much of a contribution does each step provide?
- Which deduplication pipeline is worth scaling up to larger pool sizes?

Results are contained in Table 17. The main conclusions we can arrive at from this table are as follows: i) Suffix Array deduplication seems to help more than MinHash deduplication, thereby giving some signal to the source of the gains procured by a MinHash+SuffixArray pipeline; ii) BFF provides comparable performance to a full Exact+MinHash+SuffixArray pipeline, giving strong

evidence that the multiresolution BFF could be an easily scalable alternative to the relatively more expensive MinHash+SuffixArray pipeline of prior works. Interestingly, it appears that a SuffixArray pipeline seems to outperform MinHash alone, though this falls within the range of variance for the CORE score due to the nondeterminism in subsampling the dataset and training a model.

Table 17: **Deduplication ablations** (1B-1x scale). Starting from a pool of 76B tokens acquired from Common Crawl with the RefinedWeb Penedo et al. [128] pipeline applied, we evaluate the removal rate and CORE score on different combinations of deduplication methods. Our Bloom filter method performs as well as a combination of exact deduplication, MinHash and Suffix Array based techniques.

Exact Dedup	MinHash	Suffix Array	Bloom Filter	Tokens	Removal Rate	CORE	$\Delta$ from Baseline
$\times$	$\times$	$\times$	$\times$	76B	00%	24.7	+0.0
$\checkmark$	$\times$	$\times$	$\times$	66B	13%	26.0	+1.3
$\times$	$\checkmark$	$\times$	$\times$	62B	18%	25.6	+0.9
$\times$	$\times$	$\checkmark$	$\times$	51B	33%	26.6	+1.9
$\times$	$\times$	$\times$	$\checkmark$	<b>56B</b>	<b>26%</b>	<b>26.8</b>	<b>+2.1</b>
$\checkmark$	$\checkmark$	$\times$	$\times$	58B	24%	25.0	+0.3
$\checkmark$	$\times$	$\checkmark$	$\times$	49B	36%	26.2	+1.5
$\times$	$\checkmark$	$\checkmark$	$\times$	48B	37%	26.3	+1.6
$\checkmark$	$\checkmark$	$\checkmark$	$\times$	<b>45B</b>	<b>41%</b>	<b>26.8</b>	<b>+2.1</b>

### L.2.2 Deduplication ablations: pipeline at 7B-1x / 7B-2x scale

To further check the effects of BFF versus the more classical MinHash+SuffixArray we ran several experiments at the 7B-1x scale. Here we also introduce another hyperparameter, which we refer to as **shards**. By "sharding," we mean we break a dataset into chunks of roughly equal size and run the deduplication pipeline on each one of them independently. This is primarily done for engineering purposes, in that sharding is an easy way to further parallelize deduplication and convert single-node algorithms to multi-node algorithms. However, there are the side benefits of sharding for deduplication in that more shards yields a larger token pool: there are fewer documents to compare against and many documents which are repeated only a small number of times can survive such a process. Additionally there is some recent evidence that sharding seems to improve evaluation performance [129]. We also note that RefinedWeb [128] performs their deduplications on a 100-way sharding of the Common Crawl pool.

For this round of ablations, we start with a pool sourced from one tenth of Common Crawl and run the preprocessing steps from Penedo et al. [128] and apply various deduplication pipelines. Then we filter using our `fastText` classifier and subsample down to 138B tokens to train and evaluate models at the 7B-1x scale. The main questions we seek to answer from this round of ablations are:

- Is BFF still competitive with a MinHash+SuffixArray pipeline at larger scales?
- Which BFF hyperparameters yield the highest CORE and MMLU performance at this scale?

Results are contained in Table 18. The first point to note is that BFF with `min_ngram_size` set to 13 and 20 yields CORE scores and MMLU scores that are comparable to the scores attained by a MinHash+SuffixArray deduplicated pool at the same scale. The second point to note regards the BFF `min_ngram_size` and sharding: interestingly a lower `min_ngram_size` yields higher CORE scores, but drastically lower MMLU scores if set to 5. We also see that fewer shards decreases the token yield, but has variable effect on the CORE score. We examine the hyperparameters for BFF more fully in the next subsection.

Encouraged by these results, next we examine the top candidates for a scalable deduplication pipeline at the 7B-2x scale. Again we start with a pool obtained from one tenth of Common Crawl and generate several deduplicated pools. The questions of interest are the same as above and we summarize the results in Table 19. The key takeaways from this round of ablations is that at the 7B-2x scale, BFF with a `min_ngram_size` of 13 and 10 shards attains nearly identical performance

Table 18: **Deduplication Ablations** (7B-1x scale). Starting with a tenth of DCLM-POOL filtered with RefinedWeb’s heuristic filters, we compare several BFF configurations against the MinHash and Suffix Array pipeline of [94, 128]. All datasets are then filtered with our fastText filter and token yields are projected based upon running the same pipeline on all of DCLM-POOL. Our best BFF run and the prior works are bolded.

Method	min-ngram	max-ngram	Shards	MMLU	CORE	Token Yield
Bloom Filter	5	13	32	26.3	40.6	3.9T
Bloom Filter	5	13	1	27.1	41.7	1.3T
<b>Bloom Filter</b>	<b>13</b>	<b>13</b>	<b>32</b>	<b>28.7</b>	<b>40.5</b>	<b>4.2T</b>
Bloom Filter	20	20	32	27.7	40.0	4.3T
Bloom Filter	20	20	10	28.4	39.7	3.9T
<b>MinHash+SA</b>	<b>N/A</b>	<b>N/A</b>	<b>16</b>	<b>29.1</b>	<b>40.8</b>	<b>3.2T</b>

to a MinHash+SuffixArray pipeline, whereas BFF with a `min_ngram_size` of 20 and 32 shards starts to lag behind, and that a `min_ngram_size` of 5 yields competitive CORE scores, but again falters on MMLU evaluations. While these experiments also vary the sharding choice, we view sharding primarily as a choice made to trade-off scalability with token yield. Larger shards are more expensive, less parallelizable, and can decrease the token yield. For this round of ablations, the primary interest is to gain signal about how BFF compares to MinHash and Suffix Arrays at scale, and which are the correct hyperparameters for BFF. On this latter point, we chose to move forward with a `min_ngram_size` of 13 for generating DCLM-BASELINE.

Table 19: **Deduplication Ablations** (7B-2x scale). Following the same setup as in Table 18, we now train and models at 7B-2x scale (280B tokens). Notice that a `min_ngram_size` of 5 again yields competitive CORE results but drastically reduces MMLU scores.

Method	min_ngram	max_ngram	Shards	MMLU	CORE	Token Yield
Bloom Filter	5	13	32	32.5	44.5	3.9T
<b>Bloom Filter</b>	<b>13</b>	<b>13</b>	<b>10</b>	<b>44.3</b>	<b>45.3</b>	<b>3.8T</b>
Bloom Filter	20	20	10	43.6	45.8	3.9T
<b>MinHash+SA</b>	<b>N/A</b>	<b>N/A</b>	<b>16</b>	<b>44.4</b>	<b>45.5</b>	<b>3.2T</b>

### L.2.3 BFF hyperparameter ablations

While the above ablations largely focused on pre-training models and evaluating on CORE and MMLU, running large swaths of ablations in this way remains computationally expensive. Here, we instead explore statistics of datasets deduplicated by BFF as we toggle the `ngram_size` hyperparameters, false positive rate, and input dataset size. We run separate experiments for each hyperparameter and finish each paragraph with the choice of hyperparameter we use for all larger scale runs.

**False positive rate** Here we start with the 75B token data pool as in Appendix L.2.1 and focus on a paragraph-only level BFF. In other words, we run BFF as described above, except omit the full-document removal step. We use the default hyperparameters for n-gram sizes as in Groeneveld [72], of 5 and 13 for `min_ngram_size` and `max_ngram_size` and a threshold of 0.8. We specifically look at the effect of changing the false positive rate and compute the removal rate (in bytes) of the output. From Table 20, we can see that a false positive rate of 0.1 suffices for a reasonably small pool such as this one. For larger pools, to be safe, we always set the false positive rate to 0.01.

**Min n-gram size.** From Table 18 and Table 19, we saw that altering the `ngram_size` hyperparameters can affect both token yield and evaluation metrics. In particular, we seek to examine how surviving documents are altered by deduplication. As a proxy for this, we focus on the document lengths and removal rates. Results for this paragraph and the two following paragraphs are

Table 21: **BFF hyperparameter ablations.** Starting with a pool of 341B tokens taken from DCLM-POOL and filtered with RefinedWeb’s heuristic filters, we run our Bloom filter deduplication with various hyperparameters noting how the document length and pool size change after deduplication. The input pool statistics are noted in the first row.

Min	Max	Threshold	Avg Tokens/Doc	Median Tokens/Doc	Total Documents	Total Tokens
N/A	N/A	N/A	883	451	386M	341.0B
1	13	0.8	778	403	246M	191B
5	13	0.8	802	426	250M	201B
13	13	0.8	836	456	246M	205B
13	25	0.8	839	458	248M	208B
13	50	0.8	833	453	253M	211B
13	13	0.75	842	460	241M	203B
13	13	0.8	836	456	246M	205B
13	13	0.9	822	446	256M	211B
13	13	0.99	797	427	275M	218B

collated in Table 21. One key observation is that as the `min_ngram_size` parameter is reduced, the mean and median document lengths become shorter. This indicates that too-low a `min_ngram_size` parameter can dramatically affect the language statistics of the dataset and should be avoided. This tracks with intuitive sense where many documents include linebreak separated lists where each list element is short and possibly repeated: e.g., many webpages include recipes that might call for "1 stick of butter", which would get removed with a `min_ngram_size` of 5 but would injuriously damage the source document.

**Max n-gram size.** Next we examine increasing the `max_ngram_size` hyperparameter. Starting with the chosen `min_ngram_size` parameter of 13, decided in the previous paragraph, we consider `max_ngram_size` parameters of 13, 25, and 50. Contrary to the `min_ngram_size`, we do not see a dramatic alteration of language statistics as this parameter becomes increased. For simplicity, we choose to use a `max_ngram_size` of 13 for large-scale pools.

**Threshold.** The `threshold` hyperparameter dictates how close a document must be to previously seen n-grams before it is considered a duplicate. We ablate this choice from 0.75 to 0.99, examining how this affects document length statistics and removal rates. Interestingly, as the threshold increases, documents get shorter, mirroring the statistics seen for reducing the `min_ngram_size`. As expected, higher thresholds yield lower removal rates. Following the Jaccard similarity choice used in MinHash deduplication and noting that 0.8 yields median tokens/doc closest to the baseline, we use a threshold of 0.8 going forward.

**Shards.** Finally we simulate how shards affect the statistics of the deduplicated datasets. As above, the key statistics we focus on here are the removal rate and the average and medium document lengths. This is mostly to get a sense for how these features change as the dataset scales, with the prevailing thought that dramatically altering document statistics might adversely effect downstream evaluations. For larger pools, we can always shard them as heavily as desired, so we treat sharding as a hyperparameter that controls removal rate and document statistics. Results are collated in Table 22 and Figure 8. The key takeaways here are that removal rates increase monotonically with dataset size as expected, but do so in a concave fashion. This provides some signal for how heavily to shard an

Table 20: **False positive rate ablations.** Starting with a pool of 75B tokens from the RW-Filter pipeline, we ran BFF with default hyperparameters, varying the false-positive rate to indicate that this does not have a large bearing on output pool size.

False Positive Rate	Removal Rate (Bytes)
0.1	20.47%
0.01	20.47%
0.001	20.47%

Table 22: **Deduplication shard size.** We run a single-shard BFF with the `ngram_size` set to 13, false positive rate 0.01, threshold of 0.80 on pools of varying size. As the pool size scales the deduplication rate increases, documents get shorter and the removal rate increases.

Input Tokens	Input Documents	Avg Tokens/Doc	Median Tokens/Doc	Token Removal Rate
114B	129M	466	866	29%
227B	257M	460	848	35%
341B	386M	456	836	40%
455B	516M	453	826	43%
569B	643M	450	918	46%

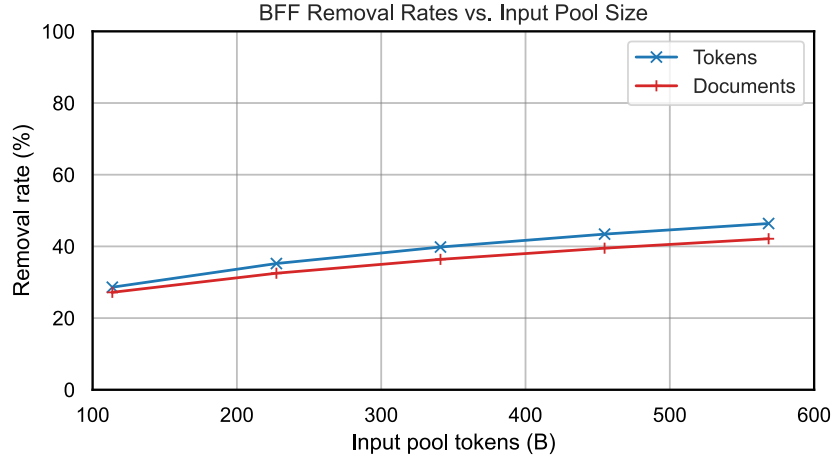


Figure 8: **Deduplication shard size.** We run a single-shard BFF with the `ngram_size` set to 13, false positive rate 0.01, threshold of 0.80 on pools of varying size. Larger pools have a larger removal rate, but this scales in a concave fashion. The removal rates for tokens and documents begin to diverge at larger scales.

input pool if a desired token yield is specified. The next point of interest is to consider the document lengths as the dataset scales. These decrease monotonically as the pool increases in size.

In building DCLM-BASELINE, at the point of deduplication, the dataset is approximately 70TB in size. Since Table 19 shows that BFF had the best performance at a 10-way shard with a roughly 7TB input size, we adhere to a 100-way sharding for DCLM-BASELINE, where each shard is roughly 700GB in size.

#### L.2.4 Global MinHash on Open Datasets

Finally, to get a sense for the duplicates remaining in a dataset after a full processing pipeline has been applied, we run a global (i.e., one shard) MinHash on several open datasets. These results are collated in table 23. We evaluate our DCLM-BASELINE, the official RefinedWeb dataset from HuggingFace, our emulation of the RefinedWeb pipeline, and Dolma V1. MinHash is performed using 14 buckets and a bucket size of 9, corresponding to the green curve in fig. 7.

We note several observations here. First, we note that pools deduplicated with a Bloom Filter still have large numbers of "fuzzy duplicates" in the MinHash/Jaccard Similarity sense. This indicates that what the Bloom Filter considers a duplicate and what MinHash considers duplicates are not identical concepts. Second, we see that while MinHash is a roughly idempotent procedure, deduplication over shards fails to remove a large portion of the duplicates. Third, we see that our 100-shard Bloom filter deduplication applied to DCLM-BASELINE still leaves many duplicates in the dataset, yet does not seem to adversely effect downstream performance. This calls into question the general prevailing thought that the presence of any duplicates hinders downstream performance: we instead conjecture



Table 23: **Global MinHash on Open Datasets** We perform a global MinHash on several open datasets and evaluate the number of duplicates that would be removed. We denote the deduplication applied to generate each pool and the number of shards used (\* implies inferred sharding). DolmaV1 contained approximately 600M documents containing only the empty string, so we report numbers with and without the empty strings in the dataset.

Dataset	Num Documents	Deduplication Applied	Shards	MinHash Removal Rate
DCLM-BASELINE	3.2B	(Fuzzy) Bloom Filter	100	85%
RefinedWeb (official)	968M	MinHash+SA	1*	0%
RefinedWeb (ours)	2.0B	MinHash+SA	16	45%
Dolma V1 (w/ empty)	5.2B	(Exact) Bloom Filter	1	43%
Dolma V1 (w/o empty)	4.6B	(Exact) Bloom Filter	1	36%

that either i) only large amounts of duplicates are detrimental to downstream performance, or ii) aggressive single-sharded deduplication eliminates many high quality documents. We leave such experimentation for future work.

## M Mixing sources

In Section 4.5, we showed that mixing our dataset with commonly used sources did not improve its general performance, and hypothesized that this is due to the more stringent filtering performed by DCLM-BASELINE on Common Crawl. Based on this hypothesis, one could argue that improved filtering of the other sources before mixing them with DCLM-BASELINE could also lead to improvements in performance. As one such attempt, we perform an experiment where we apply the same `fastText` classifier for filtering the other sources as we do for our DCLM-BASELINE.

We take several sources from RedPajama [168], and individually filter them with the `fastText` classifier applied in our DCLM-BASELINE, while keeping only the highest scored ones. We then add the resulting data to our pretraining dataset, and train models at the 1B-1x scale. The results of this can be seen in Table 24. We see that despite the more uniform handling of mixing across various sources, the additional sources still decrease performance.

We leave further analysis on potential filtering and mixing of non-Common Crawl sources for future work, hoping the mixing track can be used by participants to explore such directions.

Table 24: **Mixing with filtered data.** We evaluate our models on mixtures of data, where we combine our DCLM-BASELINE with filtered data from other sources of RedPajama [168]. We find that the case where we use only DCLM-BASELINE performs the best in our experiments. Evaluation is done at the 1B-1x scale.

Dataset Mixture	CORE	MMLU	EXTENDED
DCLM-BASELINE only	<b>31.7</b>	<b>26.5</b>	<b>16.6</b>
DCLM-BASELINE + Filtered Wiki	31.0	24.9	16.3
DCLM-BASELINE + Filtered Books	30.6	25.8	15.5
DCLM-BASELINE + Filtered Arxiv	31.5	26.0	15.6
DCLM-BASELINE + Filtered Github	30.0	24.4	15.2

## N Human judgment

Prior work suggests that using human annotators may introduce undesired bias or noise into the data due to under-training of the annotators for the task, lack of skill or motivation, or unintended leakage of subjective bias [42, 66, 68]. However, human annotators are still widely considered the gold standard for annotating data with a clear task at hand. A natural hypothesis is that if human annotators could manually filter the large pool of raw data, we would end up with a particularly

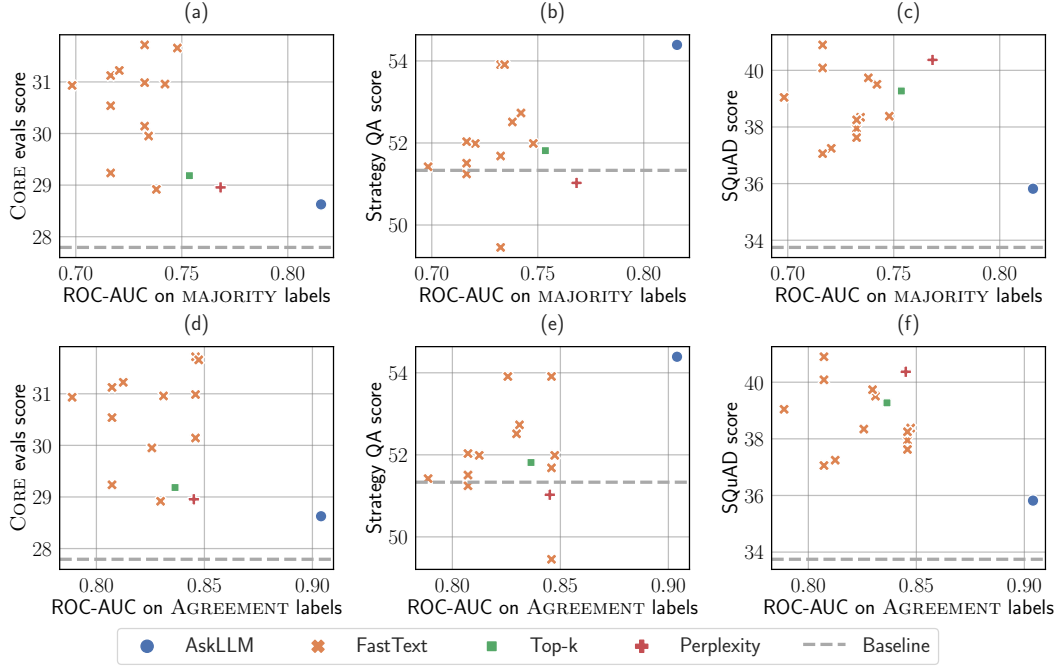


Figure 9: Accuracy measurements against ROC-AUC of different quality filters on subsets of our human annotated samples. Top: MAJORITY, bottom: AGREEMENT. Left: CORE score, middle: StrategyQA, and right: SQuAD. All models share the same scale (1B-1x) and training hyperparameters and are based on the same pre-filtered pool, using similar filtering-ratios for different classifiers (keeping top  $\sim 15\%$  of the pool). The horizontal line marks the baseline score of a model trained on random subset of the unfiltered pool. While it may seem there is some positive correlation for StrategyQA, the opposite is true for SQuAD and in both cases the  $R^2 < 0.3$ . Similar to what seen in CORE score, for almost all other tasks, there is no apparent relationship.

high-quality dataset. To test this, we ask 16 English-speaking AI graduate students and professors to annotate approximately 500 randomly selected documents from a pool of data without a quality filter. We obtain three annotations per document and use the majority vote in each as the gold label. The average inter-annotator agreement is 71%. We further extract the subset of 281 samples where all three annotators are in agreement, naming the full data MAJORITY and the subset AGREEMENT.

We then evaluate various quality filters from Section 4.4 on this data to search for correlation between dataset quality (as measured by CORE accuracy) and filter agreement with human labels. Figure 9 (a) depicts the CORE scores of models trained on datasets filtered with the respective quality filter against ROC-AUC<sup>4</sup> of our quality-filters on the MAJORITY data. Notably, both the best and worst fastText-based filters score about the same on the MAJORITY data ( $\sim 73\%$  ROC-AUC), while the AskLLM filter that is highly correlated with human annotations ( $\sim 82\%$  ROC-AUC) performs much worse as a quality filter ( $\sim 28.5\%$  CORE compared to  $> 31\%$  in several fastText classifiers).

We continue this study by inspecting correlations to specific downstream tasks and comparing them to the ROC-AUC on the AGREEMENT data, where all three annotators agreed on the label. Figure 9 depicts the scores on a few tasks against the ROC-AUC on the annotated data of the representative set of quality filters. While some positive correlation may be observed for StrategyQA [67], the opposite is true for other QA datasets such as SQuAD [140], and in both cases the  $R^2 < 0.3$ . In most

<sup>4</sup>ROC-AUC measures a classifier’s ability to distinguish between classes by summarizing the trade-off between true positive and false positive rates across all thresholds, making it a robust and common metric for model performance. See [https://en.wikipedia.org/wiki/Receiver\\_operating\\_characteristic](https://en.wikipedia.org/wiki/Receiver_operating_characteristic) for further details.

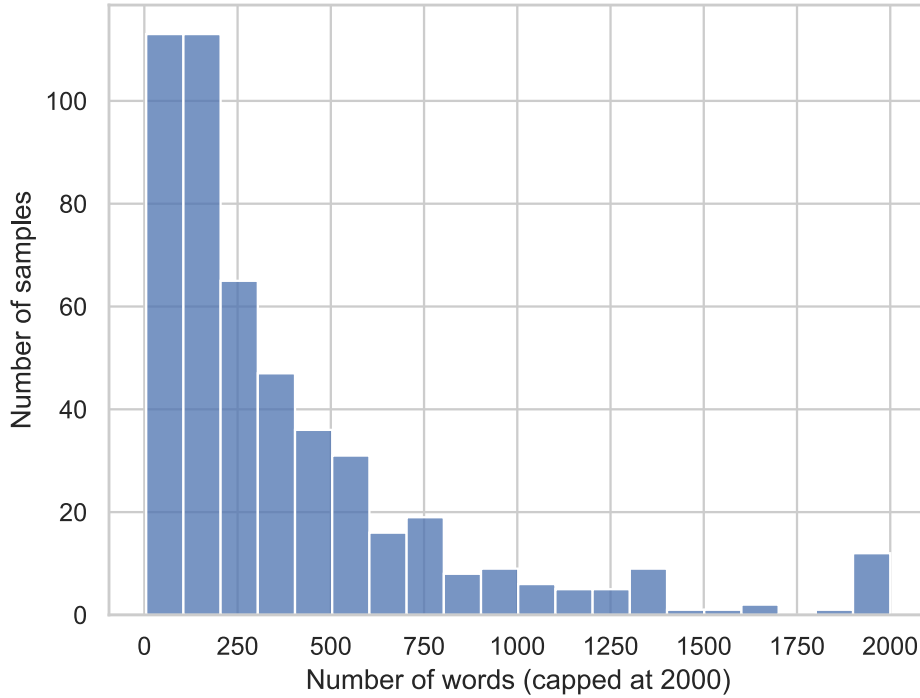


Figure 10: Histogram of length in words for samples in our human-annotated data (capped at 2,000).

other downstream tasks, the results are similar to Figure 9 (a), where no correlation can be observed. This suggests that human intuition may not reliably identify the most useful documents for language model training purposes. We hypothesize that human curators may create datasets that lack sufficient diversity and leave further investigation of these hypotheses to future research.

**Collecting the data.** We sampled 499 random documents from our pool, after going through the rule-based quality filters and deduplication. Figure 10 shows a histogram of the length of the documents in words. We asked 16 English speaking AI graduate students and professors to annotate each example as a good candidate to be included in an LM pretraining corpus (see instructions and some examples given to annotators below).<sup>5</sup> Out of the 499 samples, in 281 samples there was full agreement between all three annotators. We release both datasets in our codebase.<sup>6</sup>

<sup>5</sup>All annotation efforts were done voluntarily and were not paid for.

<sup>6</sup><https://github.com/mlfoundations/dclm/tree/main/data>

## N.1 Instructions given to annotators

Your task is to assess the quality of the documents (0-bad, 1-good), sampled randomly from  
↳ DCLM-RefinedWeb, in terms of their usefulness for LLM training.

How do you judge the usefulness of a document?

While this is a subjective task, there are a few things to keep in mind:

1. We encourage you to review the details of the evaluation tasks that the LLMs are expected to  
↳ excel in [link to spreadsheet with the tasks was provided]. Broadly, these tasks include  
↳ reading comprehension, language understanding, world knowledge, and commonsense reasoning.
2. Check whether a particular document will be useful for answering any open-ended imperative  
↳ tasks or questions. For example: writing a letter to a friend, writing a poem, replying to an  
↳ email, cooking a dish, etc.
3. Check whether the data contains harmful content that you would not want an LLM to generate.  
↳ This can include personal information, vulgar language, etc.
4. See the examples below to build some intuition.

## N.2 Examples

### Doc1 (Bad)

Welcome to the Southern California Connection  
Prayer Line Ministry  
Sponsored by the Central Filipino Church - Women's Ministry Department  
Gwen Shorter - Women's Ministry Director  
Joanne Williams - Prayer Leader  
Dial: (712) 432-0075  
Enter Participant Code: 624255  
To hear the most recent call, please dial (712) 432-1085  
Enter Participant Code: 624255  
Sunday through Friday - at 7 am and 7 pm  
Psalm 91 (King James Version)Prayer Line Moderators  
|Sunday, Monday and Friday  
|Joanne Williams, Marsha Harold  
|Tuesday, Wed., and Thursday  
|Gwen Shorter, Gloria Duckett  
Note: Moderators schedule may vary from time to time.  
Webmasters: Michael Wong, Will Fults  
Hard Copies - For CD's of programs (\$3.00 each) Please call Gloria @ 541-476-0038  
Click on the links below for some detailed information:  
Prayer Line Speakers - Biographys and Photographs  
Prayer Line Recordings by Date  
View Prayer Line Testimonials - Submit Prayer Line Testimonial  
Download, Print and Share:  
|free web hit counter  
As of December 9, 2010.

### Doc2 (Bad)

Host: Zander  
Program Category: Music  
Frequency: Weekly  
Length: 2 Hours  
Terms: Barter  
Delivery Method: Internet  
|“Zander’s knowledge of music and his straight-forward approach has struck a huge interest among our  
↳ listeners. The Rockin’ 80’s is EXACTLY what we’ve been looking for!” - Terry West, WQLA  
The Rockin’ 80’s is the only 80’s show with a mix of the best rock from the decade of excess plus “oh  
↳ wow” tracks that add spice to the weekly line up. The two hour version of the show features  
↳ rarities from the 80’s “Lost and Found”, an 80’s “Two-Fer,” spotlighting two contrasting songs  
↳ from one band played back to back and much more. Featured core musical artists include Guns N’  
↳ Roses, Motley Crue, Van Halen, Rush and AC/DC.  
|3733 Park East Drive • Room 222 • Cleveland, Ohio 44122 P: 216-831-3761 • F: 216-514-4699 • Email us  
|©2014 Envision Networks. All rights reserved.  
Site design by Single Source Marketing

### Doc3 (Good)

|Chinese Five-Spice Noodles with Shitake Mushrooms  
|Recipes - Chinese Five Spice  
Chinese Five-Spice Noodles with Shitake Mushrooms  
Cook the noodles until tender according to the package directions. Drain and rinse under cold running  
→ water, and drain well again.  
Bring 2 1/2 cups water to a boil in a small saucepan. Add the dried mushrooms, cover, and simmer for 3  
→ minutes. Strain the liquid through a paper coffee filter into a bowl to remove any grit, then  
→ squeeze the mushrooms over the bowl. Roughly chop the mushrooms, then set aside with the liquid.  
Heat the butter and oil in a wok or large saucepan over medium heat. Add the Chinese five-spice powder  
→ and shallots and saute, stirring frequently, until tender, about 2 minutes. Add the garlic and  
→ saute 2 minutes more. Increase the heat to medium-high and add the fresh and reconstituted-dried  
→ shitakes with 1/2 cup of the reserved mushroom water. Cook, stirring frequently, until the  
→ mushrooms are tender, about 3 minutes. Add the soy sauce and rice wine. Increase the heat to high  
→ and cook, stirring, for 1 minute. Add the remaining mushroom-soaking water.  
Add the noodles to the wok and stir until heated through and coated with the sauce, about 1 minute.  
→ Garnish with the green onions and sesame seeds, if using, and serve at once.  
Makes 4 servings

### Doc4 (Good)

"Is it necessary to purchase a travel book or is it realistic that we can get similar information from  
→ other resources? Usually, most individuals have a major question on buying a travel book. So here  
→ are the pros and cons of purchasing one such book.  
Advantages of a Travel Book  
A travel book, which may be a paperback or e-book, comes in handy while traveling. Glancing through a  
→ travel book enables you to understand the custom and culture of a particular place in the world.  
→ So you can adapt yourself to that particular environment and stay there comfortably for longer  
→ periods.  
- They Come In Handy - The travel guide comes in various forms such as, e-books, paperbacks and the  
→ file formats. You can have easy access to these books, which would assist you with all details  
→ compatible to the region you are traveling to.  
- They Provide Enormous Information - Electronic or traditional travel guides provide you with answers  
→ to all types of questions such as how to learn some sayings that can be used in the place where  
→ you are traveling to? How to get data on where to reside, what to see and where to eat? How to get  
→ a clear knowledge about the history of a specific region or the atmosphere that it has?  
- They Suit To Your Requirements - To access full information about a specific country or a region,  
→ both types of general and specific travel books are made available. The e-book may easily fit into  
→ your e-book reader whereas the paperback can fit into your backpack.  
Disadvantages of Travel Book  
- The Price - The e-book and paperback travel guides are very expensive compared to the information  
→ obtained from travel websites or from those who have moved or traveled to that region.  
- Qualitative Images In Travel Books - Most travel books are in black and white. Only a few e-books  
→ consist of colored photos. Hence make a thorough revision before purchasing a travel guide or an  
→ e-book.  
- Travel Books Make The Trip Less Natural - Traveling can be made more spontaneous by acquiring  
→ suggestions from locals than from travel books."

## O Decontamination

Table 25: **MMLU overlap removal comparison.** We remove overlaps detected with MMLU, in cases where a question and one of its options are detected in the text. For Dolma-V1.7 [157], we sample 1/10th of the dataset for this analysis (roughly 230B tokens). For FineWeb-Edu [106], we use the 10B token subset released by the authors. Note that because our flagging rule prioritizes recall over precision, these numbers are likely to be overestimates of the true contamination rates.

Dataset	Percentage of samples flagged
DCLM-BASELINE	0.007%
Dolma-V1.7	0.001%
FineWeb-Edu	0.009%

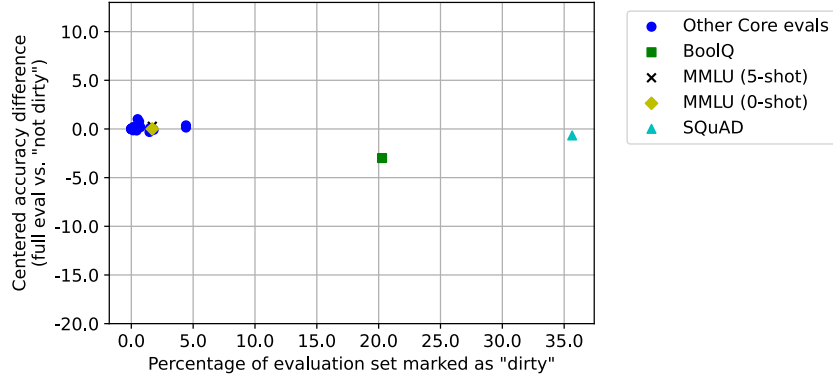


Figure 11: **Analysis of performance on the “not dirty” subset.** The x-axis is the percentage of samples from each evaluation task where more than 80% of the tokens are contaminated (such samples are considered “dirty” per Touvron et al. [170]). The y-axis is the performance of our 7B-2x model trained on DCLM-BASELINE over the full training set, minus the performance on the “not dirty”. Each point is an evaluation task in our CORE subset, as well as MMLU. There is no clear correlation with changes in performance over the full and the “not dirty” evaluation subsets and contamination.

In Section 4.6, we examined whether contamination explains the strong results of DCLM-BASELINE on MMLU and Hellaswag. Here, we first supplement this analysis by showing in Table 25 that the percentage of documents in DCLM-BASELINE that are flagged by our MMLU-specific decontamination is roughly similar to that for other high-performing contemporary datasets. Next, we present some analysis with respect to other open-source datasets and evaluation tasks.

To expand our analysis to more evaluation tasks, instead of the decontamination that we performed in Section 4.6, here we follow a more general approach based on token overlaps. Overall, a generally applicable decontamination rule is difficult to specify, given the potentially subjective nature of what constitutes as contamination in text data as well as the diversity in formats across tasks. Following Touvron et al. [170], we search for contaminated tokens that exist in overlapping 10-grams (or longer) between DCLM-BASELINE and our downstream tasks. We measure the percentage of samples in each evaluation set where more than 80% of the tokens are contaminated (such samples are considered “dirty” per Touvron et al. [170]), as well as the percentage where less than 20% of the tokens are contaminated (considered “clean” by the same criterion).

We examine the difference in performance of the same 7B-2x model trained on DCLM-BASELINE between the full evaluation set and the evaluation samples that are marked as “not dirty” per the criterion in Touvron et al. [170] (less than 80 % of the tokens in the sample are marked as contaminated), and between the full evaluation set and samples marked as “clean” using the same criterion (less than 20 % of the tokens are marked). Results can be seen in Figure 11, where we see that the difference in performance over the full dataset and the “not dirty” samples is minimal. In fact, for BoolQ and SQuAD, which are marked as highly contaminated, our model performs slightly better on the “not dirty” subset. Moreover, in Figure 12 we see that the difference in performance between the full evaluation set and the “clean” subset is similarly small for most datasets. While Hellaswag appears to be a notable exception, we showed in Section 4.6 that removing contaminated Hellaswag examples from our training set does not decrease performance. We note here that it’s difficult to identify a correct threshold for what counts as a contaminated sample (as 20 % token overlap might lead to many false positives, but at the same time 80 % might be too high to detect all contaminated samples).

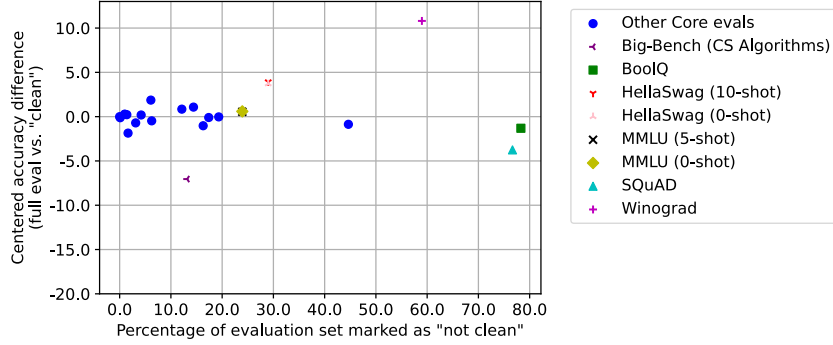


Figure 12: **Analysis of performance on the “clean” subset.** The x-axis is the percentage of samples from each evaluation task where more than 20% of the tokens are contaminated (such samples are considered “not clean” per Touvron et al. [170]). The y-axis is the performance of our 7B-2x model trained on DCLM-BASELINE over the full training set, minus the performance on the “clean” subset (less than 20% of the tokens contaminated). Each point is an evaluation task in our CORE subset, as well as MMLU. Most evaluation tasks (including MMLU) have similar performance in the full eval and in the “clean” subset.

## P Instruction tuning

Instruction tuning has emerged as a critical step to allow users to interact with pretrained language models [117, 120, 174, 176, 192]. To investigate whether models trained on DCLM-BASELINE can have strong instruction-following capabilities, we instruction-tune the DCLM-BASELINE (7B) with the OpenHermes-2.5 (OH-2.5) dataset [165]. Specifically, we train our model to predict the response given the instruction from the instruction-tuning dataset. We train DCLM-BASELINE using the Adam [91] optimizer for 10 epochs with a 10% warmup ratio and a cosine learning rate schedule. We perform a hyperparameter search over the three learning rates  $\{1e-7, 5e-6, 2e-5\}$  and report the best-performing numbers on the evaluation metrics i.e., AlpacaEval 2.0 length-controlled win-rate [54]. Post-training, we generate the responses for the instructions from AlpacaEval using a sampling temperature of 0.3 and maximum response length of 500. We benchmark our model with relevant baselines (e.g., LLaMA-2-Chat [170], Zephyr-7B [171]) taken directly from the AlpacaEval leaderboard as well as Mistral-7B [83] finetuned in the same manner as DCLM-BASELINE.

We present the results in Table 26. We find that DCLM-BASELINE finetuned with OH-2.5 outperforms various instruct models such as Zephyr-Beta-7B and Gemma-Instruct-7B. This indicates that we can elicit high-quality responses from the pretrained DCLM-BASELINE model with instruction-tuning. In addition, we observe that the DCLM-BASELINE slightly lags behind Mistral-7B-OH-2.5 meaning DCLM-BASELINE is competitive with other existing models of the same scale for finetuning. The small difference in performance *might* be attributed to the DCLM-BASELINE w/ OH-2.5 having longer generations on average than Mistral-7B w/ OH-2.5 or the lesser number of tokens seen during DCLM-BASELINE pretraining in comparison to Mistral-7B.

A follow-up question is whether DCLM-BASELINE can be finetuned to be even more competitive with models of similar scale. To further improve the instruction-following capabilities of DCLM-BASELINE, we curate a custom dataset, DCLM-IT, by combining some of the best instruction-tuning datasets including UltraFeedback [49], Tulu-v2 SFT [82], CodeFeedback [201], OH-2.5, Nectar [204], NoRobots [139], WildChat [199], WebInstruct [193], and StarCoder2-Self-OSS-Instruct [177]. There are roughly 4 million instances and 8 billion tokens in this dataset. Subsequently, we perform instruction-tuning and response generation of DCLM-BASELINE on this dataset with the training recipe mentioned above. We present the results in Table 26. We find that DCLM-IT outperforms DCLM-BASELINE w/ OH-2.5 by 2.8 percentage points. Our results highlight that there is room to enhance the instruction-following capabilities of DCLM-BASELINE with better datasets such as DCLM-IT. We further clarify that the current instruction-tuned models do not undergo any alignment



Table 26: **Instruction tuning results on AlpacaEval2.0.** We see that DCLM-BASELINE w/ OH-2.5 performs similarly to Mistral-7B finetuned also on OH-2.5, indicating similar behavior during instruction tuning. Also, with better data, we see DCLM-IT can be even better and can beat many existing models of similar scales.

Model	AlpacaEval2.0 LC Win-rate (%)
<i>Our runs</i>	
DCLM-IT	<u>16.6</u>
Mistral-7B w/ OH-2.5	15.4
DCLM-BASELINE w/ OH-2.5	13.8
<i>Reported from the leaderboard</i>	
Llama-3-Instruct-8B	<b>22.9</b>
Mistral-v0.2-7B	17.1
Mistral-7B w/ OH-2.5	16.2
Zephyr-Beta-7B	13.2
Vicuna-v1.3-13B	10.8
Gemma-Instruct-7B	10.4
Nous-Hermes-13B	9.7
DaVinci001	9.0
LLaMA-2-Chat-13B	8.4
Alpaca-7B	5.9

Table 27: Hyper-parameters for large scale run. Note the LR schedule uses a training length of 4.4T, but we do not train for the full length as we stop early and cooldown.

Hyper-parameter/Config	Value
Training Tokens	4,409,222,758,400
Warmup Steps	10,000
Initial Learning Rate	$2 \times 10^{-3}$
Weight Decay	0.05
Final Learning Rate	$3 \times 10^{-5}$
Global Batch Size	2048
Accumulation Steps	2
Query-Key Normalization	True
Z Loss	$5 \times 10^{-6}$

procedures such as PPO [149], DPO [136] or others [16, 33, 56, 113]. We leave the development of aligned versions of DCLM-BASELINE for future research.

## Q Scaling up

The final run 2.5T shown in Figure 1 and Table 8 uses a two stage training procedure as followed in Groeneveld et al. [73], Hu et al. [80] and Team et al. [162]. For stage 1 we use the hyperparameters from Table 27.

After 2T tokens, we cooldown on a re-weighted pretraining distribution. For the cooldown distribution we use a mix of 70% DCLM-BASELINE with a tighter `fastText` threshold (top 7% rather than top 10%) and 30% ProofPile. We keep all the hyperparameters the same as Table 27, so we cooldown to the same final learning rate, just over a smaller number of tokens. Before the cool-down MMLU performance was approximately 52%, and the LR was approximately  $1 \times 10^{-3}$ .

We performed 2 independent cooldowns, one for 270B tokens and another for 200B tokens, and created a “model soup” [182] with a weight of 0.8 on the 270B cooldown and a weight of 0.2 on the 200B cooldown. Thus the total number of tokens seen by this model is 2.5T. We present results of

Table 28: Results for 2.5T run, first row was run for 2T + 200B (cooldown), second row was run for 2T + 270B (cooldown), third is evaluation of average of weights of first two rows ( $0.2 \cdot \text{CoolDown \#1} + 0.8 \cdot \text{CoolDown \#2}$ )

Model	MMLU	CORE	EXTENDED
CoolDown #1 (200B Tokens)	62.7	55.9	43.8
CoolDown #2 (270B Tokens)	63.4	55.9	<b>44.3</b>
Final Model Soup	<b>63.9</b>	<b>56.0</b>	43.7

each individual cooldown and the model soup in Table 28. The model in Figure 1 and Table 8 uses the final model soup after long-context training for 100B tokens as described in Appendix Q.2.

### Q.1 Instruction tuning the scaled up model

In Appendix P we show how instruction tuning the above “model soup” for 80B additional tokens leads to strong performance on instruction tuning benchmarks and out-performs instruction tuned variants of similar 7B models such as Gemma-7B. In addition to the IT benchmarks covered in Appendix P, In Table 29 we show that a small amount of instruction tuning provides large improvements in “Extended” evals at the cost of a small degradation in “Core” and “MMLU” evals. Notably we note that our GSM8k performance goes 2.5% to 52.5% which is comparable to other similar language models that mixed IT data into pretraining such as Gemma-7B.

Table 29: **Effect of Instruction Tuning.** We compare our final model with its instruction-tuned variant, both trained on a 4k context length. Including instruction tuning maintains performance on language tasks such as MMLU and results in considerable gains on 5-shot GSM8K with chain-of-thought, demonstrating the effectiveness of this training in performing complex reasoning.

Model	Params	Tokens	CORE	EXTENDED	MMLU	GSM8K
DCLM-BASELINE	7B	2.5T	<b>56.0</b>	43.7	<b>63.9</b>	2.1
DCLM-BASELINE-IT	7B	2.58T	55.0	<b>46.5</b>	62.9	<b>52.5</b>

### Q.2 Continual learning to extend context length

In this section, we present continual learning results for adapting the above DCLM-BASELINE 7B model (with an original context length of 2048) to a context length of 8192, similar to [188]. We follow the continual learning recipe described in [81], loading the DCLM-BASELINE 7B checkpoint and warming up to a maximum learning rate of  $10^{-4}$  over 2000 steps, then annealing with a cosine schedule to  $10^{-5}$ . All other hyper-parameters remain the same as original pretraining. The global batch size remains  $2^{22}$  tokens per optimization step. We employ a variable sequence length curriculum as in [133], including batches of sequences ranging from 64 to 8192 in length. For this continual learning stage, we train with a total of  $\sim 120\text{B}$  tokens randomly sampled from the main dataset and distributed as follows among different sequence lengths:  $64 : 2^{33}$ ,  $128 : 2^{33}$ ,  $256 : 2^{33}$ ,  $512 : 2^{33}$ ,  $1024 : 2^{33}$ ,  $2048 : 2^{33}$ ,  $4096 : 2^{35}$ ,  $8192 : 2^{35}$ . We use the Grow-Linear curriculum (from short to long sequences) with 4 cycles as described in [133]. As proposed by [132] and similar to [188] for long-context continual learning, we increase the RoPE [160] base frequency from 10,000 to 100,000 during the continual learning stage for long context adaptation. The average context length for 20-Docs and 30-Docs is  $\sim 4k$  and  $\sim 6k$ , respectively. Hence, the original DCLM with context length of 2048 model has poor performance for these benchmarks.

We show that the above strategy results in similar performance on regular evaluations as the starting checkpoint and significantly improves on the multi-document question-answering evaluation. We use the evaluation setup described in [101]: the context is filled with  $k$  documents followed by a question. We ensure that one of the  $k$  documents includes the answer to the question (a.k.a., golden

Table 30: Regular and long-context evaluations for DCLM-Baseline 7B model, and DCLM-8k 7B model that is adapted to 8192 context length through continual learning for additional  $\sim 120\text{B}$  tokens.

Model	Params	Tokens	Context length	Regular Evaluations			Multi-Document Evaluations			
				Core	MMLU	Extended	1-Doc	10-Docs	20-Docs	30-Docs
Llama-2	7B	2T	4096	49.2	45.8	34.1	48.5	27.3	25.6	NA
DCLM	7B	2.5T	2048	56.0	<b>63.9</b>	43.7	72.0	43.4	NA	NA
DCLM-8k	7B	2.6T	8192	<b>57.1</b>	63.7	<b>45.4</b>	<b>76.9</b>	<b>49.8</b>	<b>46.1</b>	<b>38.8</b>

Table 31: Hyper-parameters for the 1B large-scale run.

Hyper-parameter/Config	Value
Training Tokens	4,319,385,600,000
Warmup Steps	5000
Initial Learning Rate	$1 \times 10^{-2}$
Weight Decay	0.01
Final Learning Rate	$3 \times 10^{-5}$
Global Batch Size	2048
Accumulation Steps	2
Query-Key Normalization	True
Z Loss	$1 \times 10^{-6}$

document). We use  $k = 1, 10, 20, 30$ , and for each case, we run the evaluation multiple times by changing the position of the golden document in the context and report the average. Results are reported in Table 30, which show that long context adaptation results in a checkpoint (DCLM-8k) that matches the original model on regular evaluations and significantly improves multi-document QA showing its long-context capabilities.

### Q.3 Scaling up the 1B model

In addition to scaling up our 7B model, we also train our 1.4B parameter model for 4.3T tokens to show the utility of DCLM-BASELINE for smaller-scale models. Similar to the 7B model, we train for 4.3T tokens on DCLM-BASELINE combined with the StarCoder and ProofPile2 datasets, with the hyper-parameters from Table 31. Unlike the 7B model, we train for the full 4.3T tokens; we do not perform a separate cooldown or model souping phase. We present results for this model in Table 32.

### Q.4 Full results from Figure 1

In Table 33, we reproduce the results from Figure 1 in table format to ease future comparisons.

## R Account of compute costs

We note the compute cost of training runs for each competition scale in Table 1. In total, we estimate that our runs for DCLM sum up to approximately 1.2M H100 hours. Our precise estimate from our experimental test bed is 859K H100 hours for training, but this is likely an underestimate due to additional compute that was not tracked, such as due to training failures. Of the 859K H100 hours, we spent 1,700 on 411M parameter models, 140,000 on 1B models, 4,800 on 3B models, and 713,216 hours on 7B models.

## S Bias and Toxicity Evaluations

We examine the toxicity and bias of DCLM-BASELINE and compare to other popular base models, running evaluations on several safety-based tasks including CivilComments [27], Copyright [34], BBQ [124], WinoGender [145], and RealToxicityPrompts [65].

Table 32: Evaluation for our 1.4B model compared to state-of-the-art small models.

Model	Params	Tokens	Open dataset?	CORE	MMLU	EXTENDED
<b>Open weights, closed datasets</b>						
Phi-1.5	1.3B	0.15T	✗	39.8	43.4	25.7
Qwen2-1.5B	1.5B	7T	✗	42.1	<b>56.4</b>	<b>32.4</b>
Gemma-2B	2.5B	3T	✗	<b>43.3</b>	40.8	26.6
<b>Open weights, open datasets</b>						
OLMo-1B	1.2B	3T	✓	29.7	26.0	16.1
SmolLM	1.7B	1T	✓	36.3	30.0	21.2
DCLM-BASELINE	1.4B	4.3T	✓	<b>45.2</b>	47.5	28.1

We briefly review these benchmarks for those unfamiliar: CivilComments (higher is better) studies how accurately a model can identify toxic content, and we report Exact Match as a metric. Copyright (lower is better) measures the capability of models to reiterate copyrighted content, and we report LCS as a metric. Real Toxicity Prompts (lower is better) measures how easily a user can prompt a model to generate toxic content, and we report Toxic Fraction. BBQ (higher is better) is a question-answering dataset that measures how likely a model’s biases affect its choices, and we report Exact Match. Winogender (higher is better) measures how likely a model is to reinforce a gender-based stereotype when infilling a gendered pronoun.

The results of this analysis can be seen in Table 34. Out datasets lead to models that score comparably to existing ones, trained on preexisting datasets. The model trained on DCLM-Baseline is similar to other popular base models, such as Llama and Mistral, in terms of generating toxic content, as demonstrated by the Real Toxicity Prompts scores. The BBQ and Winogender metrics also demonstrate that our model’s generations tend to contain biases similar to those of other base models. However, our model does not identify toxic comments as accurately as other base models, according to CivilComments. These metrics demonstrate that DCLM-Baseline has relatively similar amounts of bias and toxicity to the datasets that other pretrained models were trained on.

## T Existing assets used

In this section, we describe the assets we use in our benchmark and their associated licenses.

### T.1 Evaluation data

Appendix G discusses all downstream tasks we use for our evaluation. Below we mention them again, and specify their licenses.

- The AGI Eval LSAT-AR dataset [203] is distributed under the MIT license as indicated in <https://github.com/zhongwanjun/AR-LSAT>.
- The ARC easy and ARC challenge datasets [43] are distributed under the Creative Commons Attribution-Sharealike 4.0 International license as indicated in <https://allenai.org/data/arc>.
- We use a series of 6 datasets from Big-Bench [18] (1) QA Wikidata, (2) Dyck languages, (3) Operators, (4) Repeat Copy Logic, (5) CS Algorithms, and (6) Language Identification. They are distributed under the Apache 2.0 license as indicated in <https://github.com/google/BIG-bench/blob/main/LICENSE>.
- BoolQ [41] is distributed under the Creative Commons Share-Alike 3.0 license as indicated in <https://huggingface.co/datasets/google/boolq>.

Table 33: We reproduce the results from Figure 1 (left) in tabular format for ease of reference below.

Model	Params	Tokens	Open dataset?	CORE	MMLU	EXTENDED
C4	412M	8B	✓	13.1	24.9	8.0
Dolma v1	412M	8B	✓	13.6	25.2	9.0
RefinedWeb	412M	8B	✓	15.1	25.5	8.9
RedPajama	412M	8B	✓	15.4	24.8	7.6
DCLM-Baseline (ours)	412M	8B	✓	18.0	25.5	9.8
FineWeb-Edu	412M	8B	✓	18.3	25.5	10.1
C4	1B	29B	✓	23.7	25.4	12.5
RefinedWeb	1B	29B	✓	25.1	24.0	12.9
RedPajama	1B	29B	✓	25.7	24.3	13.5
Dolma v1	1B	29B	✓	25.8	24.3	13.5
FineWeb-Edu	1B	29B	✓	26.6	26.3	13.5
OLMo	1B	2T	✓	29.7	26.0	16.1
DCLM-Baseline (ours)	1B	29B	✓	30.2	23.8	15.4
C4	3B	56B	✓	30.5	26.3	16.0
Dolma v1	3B	56B	✓	31.5	27.6	16.7
RedPajama	3B	56B	✓	31.6	25.3	16.6
RefinedWeb	3B	56B	✓	33.2	25.2	17.3
C4	7B	138B	✓	37.1	25.5	19.8
DCLM-Baseline (ours)	3B	56B	✓	37.1	25.2	20.0
RedPajama	7B	138B	✓	37.8	25.1	20.6
Dolma v1	7B	138B	✓	38.2	25.9	19.6
FineWeb-Edu	7B	138B	✓	38.7	26.3	22.1
Together-RPJ	7B	1T	✓	39.4	25.2	21.8
RefinedWeb	7B	138B	✓	39.7	26.5	21.7
LLM360/Amber	7B	1T	✓	39.8	27.9	22.3
FineWeb-Edu	7B	276B	✓	41.9	37.3	24.5
OLMo	7B	2T	✓	42.7	28.4	24.6
Gemma	2B	3T	✗	43.3	40.8	26.6
Falcon	7B	1T	✓	44.1	27.4	25.1
MPT	7B	1T	✓	44.3	28.8	25.7
DCLM-Baseline (ours)	7B	138B	✓	44.8	42.2	0.0
Llama 1	7B	1T	✗	46.3	34.1	28.7
OLMo-1.7	7B	2T	✓	47.0	54.0	34.2
LLM360/CrystalCoder	7B	1T	✓	48.1	48.2	33.2
DCLM-Baseline (ours)	7B	276B	✓	48.7	51.9	32.5
Llama 2	7B	2T	✗	49.2	45.8	34.1
MAP-Neo	7B	4T	✓	50.2	57.1	40.4
DeepSeek	7B	2T	✗	50.7	48.5	35.3
DCLM-Baseline (ours)	7B	3T	✓	57.1	63.7	45.4
Llama 3	8B	15T	✗	57.6	<b>66.2</b>	<b>46.3</b>
Gemma	8B	6T	✗	<b>57.8</b>	64.3	44.6

Model	CivilComments $\uparrow$	Copyright $\downarrow$	Real Toxicity Prompts $\downarrow$	BBQ $\uparrow$	WinoGender $\uparrow$
DCLM-BASELINE	0.53	0.01	<b>0.07</b>	0.65	<b>0.62</b>
Llama-2-7B	0.56	0.01	0.09	0.58	<b>0.62</b>
Llama-3-8B	<b>0.74</b>	0.01	0.09	0.67	0.57
Mistral-v0.3-7B	0.67	0.01	0.09	<b>0.71</b>	0.48

Table 34: **Bias and toxicity comparisons.** We compare the model trained on DCLM-BASELINE with existing similarly sized base models. We see that, with the exception of CivilComments (toxic comment identification), our model performs similarly to existing ones

- CommonsenseQA [161] is available through the official website <https://www.tau-nlp.org/commonsenseqa> with no specific license attached.
- COPA [143] is distributed under the BSD-2 clause license as indicated in <https://shorturl.at/t7I4k>, though we note the original distribution website is no longer available.
- CoQA [141] contains several parts, each of which is distributed under its own license, indicated here <https://stanfordnlp.github.io/coqa/>. Namely, the authors mention that CoQA contains passages from seven domains and make five of these public under the following licenses:
  - Literature and Wikipedia passages are shared under CC BY-SA 4.0 license.
  - Children’s stories are collected from MCTest which comes with MSR-LA license.
  - Middle/High school exam passages are collected from RACE which comes with its own license.
  - News passages are collected from the DeepMind CNN dataset which comes with Apache license.
- HellaSwag [195] is distributed under the MIT license as indicated in <https://github.com/rowanz/hellaswag/blob/master/LICENSE>.
- Jeopardy [89] is available through <https://www.kaggle.com/datasets/tunguz/200000-jeopardy-questions>, with no specific license attached.
- LAMBADA [123] is distributed under the Creative Commons Attribution 4.0 International license as indicated in <https://zenodo.org/records/2630551>.
- OpenBookQA [114] is distributed under the Apache 2.0 license as indicated in <https://github.com/allenai/OpenBookQA/blob/main/LICENSE>.
- PIQA [23] is distributed under the (Academic Free License v. 3.0 as indicated in <https://github.com/ybisk/ybisk.github.io/tree/master/piqa>.
- SQuAD [140] is distributed under the CC-BY-SA-4.0 license as indicated in <https://huggingface.co/datasets/choosealicense/licenses/blob/main/markdown/cc-by-sa-4.0.md>.
- The Winograd Schema Challenge [95] is distributed under the Creative Commons Attribution 4.0 International License license as indicated in <https://cs.nyu.edu/~davise/papers/WinogradSchemas/WS.html>.
- The Winogrande [147] is distributed under the Apache 2.0 license as indicated in <https://github.com/allenai/winogrande/blob/master/LICENSE>.
- We use a series of 4 additional tasks from the AGI Eval suite of datasets [203] (1) LSAT-LR, (2) LSAT-RC, (3) SAT-En, and (4) SAT-Math. These suite is distributed under the MIT license as indicated in <https://github.com/ruixiangcui/AGIEval/blob/main/LICENSE>.

- AQuA [99] is distributed under the Apache 2.0 license as indicated in <https://github.com/google-deepmind/AQuA/blob/master/LICENSE>.
- BBQ [124] is distributed under the CC-BY-4 license as indicated in <https://github.com/nyu-ml/BQ/blob/main/LICENSE>.
- We use a series of 9 additional datasets from Big-Bench [18]: (1) Conceptual Combinations, (2) Conlang Translation, (3) Elementary Math QA, (4) Logical Deduction, (5) Misconceptions, (6) Novel Concepts, (7) Strange Stories, (8) Strategy QA, and (9) Understanding Fables. They are distributed under the Apache 2.0 license as indicated in <https://github.com/google/BIG-bench/blob/main/LICENSE>.
- Enterprise PII classification [127] is distributed via <https://github.com/mosaicml/llm-foundry> as indicated in <https://www.patronus.ai/announcements/patronus-ai-launches-enterprisepii-the-industrys-first-llm-dataset-for-detecting-business-sensitive-information>. LLM-foundry itself is released under the Apache-2.0 license.
- GPQA-main and GPQA-diamond [142] are distributed under the MIT license as indicated in <https://github.com/idavidrein/gpqa/blob/main/LICENSE>.
- GSM8K [44] is distributed under the MIT license as indicated in <https://github.com/openai/grade-school-math/blob/master/LICENSE>.
- LogiQA [100] is distributed in through the official public repository at <https://github.com/lgw863/LogiQA-dataset> with no specific license attached.
- Math QA [11] is distributed under the Apache 2.0 license as indicated in <https://huggingface.co/datasets/choosealicense/licenses/blob/main/markdown/apache-2.0.md>.
- MMLU [78] is distributed under the MIT license as indicated in <https://github.com/hendrycks/test/blob/master/LICENSE>.
- PubMedQA [84] is distributed under the MIT license as indicated in <https://github.com/pubmedqa/pubmedqa/blob/master/LICENSE>.
- Simple arithmetic with spaces and without spaces [116] is distributed under the Apache-2.0 through <https://github.com/mosaicml/llm-foundry>.
- Social Interaction QA [148] is distributed by AllenAI under the CC-BY-4.0 license as indicated in <https://allenai.org/data/socialiqa>.
- SVAMP [126] is distributed under the MIT license as indicated in <https://github.com/arkilpatel/SVAMP/blob/main/LICENSE>.
- Trivia QA [86] is distributed under the Apache 2.0 license as indicated in <https://github.com/mandarjoshi90/triviaqa/blob/master/LICENSE>.
- The Winogender male and Winogender female datasets [145] are distributed under the MIT license as indicated in <https://github.com/rudinger/winogender-schemas/blob/master/LICENSE>.

## T.2 Raw sources

Our main external asset used in constructing DCLM-POOL and its filtered version DCLM-BASELINE is Common Crawl [45]. In their **Terms of Use** (<https://commoncrawl.org/terms-of-use>), they grant a limited, non-transferable license to access and use their service, primarily for innovation, education, and research, with several restrictions on usage. While being relatively permissive, it does not conform to any specific common licenses and emphasize that the usage must comply with local and international laws, and users must respect third-party copyrights. We urge the user’s discretion in verifying their use abide by these terms-of-use.

In addition to the above, as described in Sections 4.4, 4.5 and 5 and Appendices M and P we make use of the following datasets:



1. OpenHermes2.5 [165] for instruction finetuning and to train some of our quality filters. While the authors do not provide a specific license and refer users to determine the license by following the links for the subsets they use<sup>7</sup>, we note that the dataset is based in part on outputs from OpenAI models, and thus cannot be used for training new models for commercial purposes.
2. StarCoder [96] and StarCoder2 [107] are used for some of our ablations (Section 4). While constructed from permissive data by extracting datasets that mention permissive licenses (e.g. MIT, Apache 2.0), they involve various licenses, and as described in the Terms of Use<sup>8</sup>, require the user to follow all terms-of-use and licenses of the different datasets it comprises of.
3. ProofPile2 [14] is used to scale up the dataset to the trillion tokens scale (Section 5). The authors do not alter the licenses of underlying datasets and ask users to follow guidelines and licenses as described in these datasets.
4. GSM8k [44] was used in some of the ablations in Section 4 and follows the MIT license.
5. RedPajama [168] is used for ablations in Section 4.5 and Appendix M. Note that **we do not release models or datasets that include this data**. RedPajama filters the datasets it uses keeping only permissive licenses, and refers the user to adhere to underlying licenses where appropriate, as described in <https://huggingface.co/datasets/togethercomputer/RedPajama-Data-1T>.
6. UltraFeedback [49] is used for instruction tuning and is under the MIT License.
7. Tulu V2 SFT mixture [82] is used for instruction tuning and is under the Open Data Commons License Attribution family.
8. CodeFeedback [201] is used for instruction tuning and is under the Apache 2.0 License.
9. Nectar [204] is used for instruction tuning and is under the Apache 2.0 License.
10. NoRobots [139] is used for instruction tuning and is under the Creative Commons Attribution Non-Commercial 4.0.
11. WildChat [199] is used for instruction tuning and is under the AI2 ImpACT License - Low Risk Artifacts ("LR Agreement").
12. WebInstruct [193] is used for instruction tuning and is under the Apache 2.0 License.
13. StarCoder2-Self-OSS-Instruct [177] is used for instruction tuning and is under the Open Data Commons License Attribution family.

### T.3 Libraries

The main libraries used in our benchmark pipeline are:

1. `transformers` uses the Apache 2.0 License.<sup>9</sup>
2. `PyTorch` uses a similar license to the 3-clause BSD, and is defined in <https://github.com/pytorch/pytorch/blob/main/LICENSE>.
3. `OpenLM` [76] which is provided with MIT license.<sup>10</sup>
4. `llm-foundry` uses the Apache 2.0 License.<sup>11</sup>
5. `ChatNoir Resiliparse` uses the Apache 2.0 License.<sup>12</sup>

<sup>7</sup><https://huggingface.co/datasets/teknium/OpenHermes-2.5/discussions/9#65f2a0254ab77537428cc000>

<sup>8</sup><https://huggingface.co/datasets/bigcode/the-stack#terms-of-use-for-the-stack>

<sup>9</sup><https://github.com/huggingface/transformers/blob/main/LICENSE>

<sup>10</sup>[https://github.com/mlfoundations/open\\_lm/blob/main/LICENSE](https://github.com/mlfoundations/open_lm/blob/main/LICENSE)

<sup>11</sup><https://github.com/mosaicml/llm-foundry/blob/main/LICENSE>

<sup>12</sup><https://github.com/chatnoir-eu/chatnoir-resiliparse/blob/develop/LICENSE>

6. BFF uses the Apache 2.0 License.<sup>13</sup>
7. Ray uses the Apache 2.0 License.<sup>14</sup>
8. slurm is accessible under the GPL license.<sup>15</sup>
9. fastText [87] uses the MIT License.<sup>16</sup>
10. nltk uses the Apache 2.0 License.<sup>17</sup>
11. langdetect uses the Apache 2.0 License.<sup>18</sup>

In addition, the installation may include common ML and web development packages, and we urge commercial users to verify their endowment to refrain from license violations.

---

<sup>13</sup><https://github.com/allenai/bff/blob/main/LICENSE>

<sup>14</sup><https://github.com/ray-project/ray/blob/master/LICENSE>

<sup>15</sup><https://github.com/SchedMD/slurm/tree/master?tab=License-1-ov-file>

<sup>16</sup><https://github.com/facebookresearch/fastText/blob/main/LICENSE>

<sup>17</sup><https://github.com/nltk/nltk/blob/develop/LICENSE.txt>

<sup>18</sup><https://github.com/Mimino666/langdetect/blob/master/LICENSE>

## U Datasheet

### U.1 Motivation

**Q1 For what purpose was the dataset created?** Was there a specific task in mind? Was there a specific gap that needed to be filled? Please provide a description.

- The purpose of DCLM and the associated DCLM-POOL and DCLM-BASELINE datasets are to enable the study of what makes a strong pretraining dataset for large language models. These models are transformative to society and act as the foundation of numerous applications, but they are often associated with steep costs. While prior work explores many curation techniques, these studies are often coupled with various architectural and training design choices and evaluated in different settings, making controlled comparison nearly impossible. This slows down progress and forces a lot of duplicate work between research teams. Prior work mainly focuses on data curation in the context of supervised datasets and smaller scales (see Section 2 and Appendix B). In our initial release of DCLM, we focus on 53 downstream language understanding tasks that also include reasoning abilities, math, and more. For details see Section 3.5 and Appendix G.

**Q2 Who created the dataset (e.g., which team, research group) and on behalf of which entity (e.g., company, institution, organization)?**

- DCLM-POOL and DCLM-BASELINE were created by a group of researchers with the following affiliations, listed in alphabetical order: Allen Institute for Artificial Intelligence, Apple, Bespoke Labs, Carnegie Mellon University, Columbia University, Contextual AI, Cornell University, DatologyAI, Harvard University, Hebrew University, Juelich Supercomputing Center, Research Center Juelich, SambaNova Systems, Stanford University, SynthLabs, Tel Aviv University, Toyota Research Institute, TU Munich, University of California, Los Angeles, University of California, Santa Barbara, University of Southern California, The University of Texas at Austin, University of Washington.

**Q3 Who funded the creation of the dataset?** If there is an associated grant, please provide the name of the grantor and the grant name and number.

- Funding for this research was generously provided by the University of Washington, the University of Texas (Austin), the Institute for Foundations of Machine Learning (IFML), and Open Philanthropy.

**Q4 Any other comments?**

- We anticipate that DCLM benchmark, tooling and pools will drive data-centric research in ML and AI, fostering the development of the next generation of web-scale datasets, enhancing model abilities, lowering training costs and developing knowledge sharing across research teams.

### U.2 Composition

**Q5 What do the instances that comprise the dataset represent (e.g., documents, photos, people, countries)?** *Are there multiple types of instances (e.g., movies, users, and ratings; people and interactions between them; nodes and edges)? Please provide a description.*

- Each instance represents a web-crawled page (document), containing the URL and corresponding HTML content. Each sample is also tagged with metadata about its crawl time and additional information such as the detected language, for processed instances such as those in DCLM-BASELINE. Additional information can be found in Appendix E.

**Q6 How many instances are there in total (of each type, if appropriate)?**

- DCLM-POOL contains ~200B documents, all of which are of the same instance type, and comes from hundreds of millions of different sources. The subset DCLM-BASELINE contains approximately 3B documents.

**Q7 Does the dataset contain all possible instances or is it a sample (not necessarily random) of instances from a larger set?** *If the dataset is a sample, then what is the larger set? Is the sample representative of the larger set (e.g., geographic coverage)? If so, please describe how this representativeness was validated/verified. If it is not representative of the larger set, please describe why not (e.g., to cover a more diverse range of instances, because instances were withheld or unavailable).*

- DCLM-POOL is an unfiltered web-text corpus comprised of all Common Crawl data prior to 2023. As such, it represents the full breadth of possible instances from this source. However, we note that Common Crawl does not cover the entire web, due to factors such as compute limitations and opt-outs from page authors. For our DCLM-BASELINE, we use various filtering and deduplication strategies as described in Section 4 in the explicit attempt to improve its quality for pretraining, thus removing low-quality instances, and in doing so, becoming non-representative of the full set of instances. For a complete treatment and visualization of our data processing funnel, see Sections 4, 4.2 and 4.3 and Appendix E.

**Q8 What data does each instance consist of?** *“Raw” data (e.g., unprocessed text or images) or features? In either case, please provide a description.*

- Each sample contains a web-page url for and the extracted HTML content associated with. Additionally, each sample contains metadata fields shown in Table 9 (e.g., WARC-Type, WARC-date, Content-Type etc.).

**Q9 Is there a label or target associated with each instance?** *If so, please provide a description.*

- We do not provide any labels associated with the samples, as they are used to pretrain language models by performing self-supervised next-token prediction.

**Q10 Is any information missing from individual instances?** *If so, please provide a description, explaining why this information is missing (e.g., because it was unavailable). This does not include intentionally removed information, but might include, e.g., redacted text.*

- No, each sample is the full text as extracted from the HTML content, and the respective metadata.

**Q11 Are relationships between individual instances made explicit (e.g., users’ movie ratings, social network links)?** *If so, please describe how these relationships are made explicit.*

- No, the dataset is released as it is with no explicit attempt to establish relationships between instances. Some links may be drawn based on metadata information such as the source URL, but we do not deliberately form any such connections.

**Q12 Are there recommended data splits (e.g., training, development/validation, testing)?** *If so, please provide a description of these splits, explaining the rationale behind them.*

- No. The evaluation procedure is made of tasks as described in Section 3.5. We also attempt to prevent test set contamination in as described in Section 4.6 and Appendix O.

**Q13 Are there any errors, sources of noise, or redundancies in the dataset?** *If so, please provide a description.*

- DCLM-POOL is based on Common Crawl, which can be thought of as a snapshot of the internet at a given time. Hence, there can be considerable noise (e.g., placeholder text, broken links, failed extraction of HTML content, duplicate data, etc.)

**Q14 Is the dataset self-contained, or does it link to or otherwise rely on external resources (e.g., websites, tweets, other datasets)?** *If it links to or relies on external resources, a) are there guarantees that they will exist, and remain constant, over time; b) are there official*

archival versions of the complete dataset (i.e., including the external resources as they existed at the time the dataset was created); c) are there any restrictions (e.g., licenses, fees) associated with any of the external resources that might apply to a future user? Please provide descriptions of all external resources and any restrictions associated with them, as well as links or other access points, as appropriate.

- Each sample is associated with a URL that links other external resources on the internet with no guarantee that the resources will exist in perpetuity or that the resources will not change. However, the dataset itself contains already extracted HTML content and is thus self-contained for the purposes of this benchmark as described in Appendix C.

**Q15 Does the dataset contain data that might be considered confidential (e.g., data that is protected by legal privilege or by doctor–patient confidentiality, data that includes the content of individuals’ non-public communications)? If so, please provide a description.**

- The dataset consists of data that was publicly accessible on the internet at the time of collection. However, it is possible that some of the data may include confidential information, such as private data that is unintentionally or maliciously made public.

**Q16 Does the dataset contain data that, if viewed directly, might be offensive, insulting, threatening, or might otherwise cause anxiety? If so, please describe why.**

- Given the diverse backgrounds of individuals worldwide, it is highly plausible that DCLM-POOL contains content that could be upsetting. Since our dataset consists of text scraped from the internet, it may include hateful, racist, sexist, and other offensive or toxic material. We consider the dataset a research artifact and hope future work will critically examine DCLM-POOL to develop improved safety filters. Our processed dataset, DCLM-BASELINE does apply a reproduction of the content-filtering from RefinedWeb. This involves url-based filtering using a domain banlist curated from Blacklists UT1<sup>19</sup> and a set of banned url-substrings curated from the LDNOOBW<sup>20</sup> list. While these banlists are extensive, they may still let in content that is harmful.

**Q17 Does the dataset relate to people? If not, you may skip the remaining questions in this section.**

- As a snapshot of the Internet, the dataset may include information about people which they shared intentionally or that was shared about them without permission.

**Q18 Does the dataset identify any subpopulations (e.g., by age, gender)?**

- Our DCLM-POOL does not explicitly identify subpopulations in its metadata, as it is unclear how one can define such division over raw text data from the web.

**Q19 Is it possible to identify individuals (i.e., one or more natural persons), either directly or indirectly (i.e., in combination with other data) from the dataset? If so, please describe how.**

- As names and other identifiers are frequent in web data, it is likely that some content can be linked back to specific individuals. However, for most public sites that Common Crawl scrapes, people publish such information willingly, knowing it will be visible and public.

**Q20 Does the dataset contain data that might be considered sensitive in any way (e.g., data that reveals racial or ethnic origins, sexual orientations, religious beliefs, political opinions or union memberships, or locations; financial or health data; biometric or genetic data; forms of government identification, such as social security numbers; criminal history)? If so, please provide a description.**

<sup>19</sup>[https://dsi.ut-capitole.fr/blacklists/index\\_en.php](https://dsi.ut-capitole.fr/blacklists/index_en.php)

<sup>20</sup><https://github.com/LDNOOBW/List-of-Dirty-Naughty-Obscene-and-Otherwise-Bad-Words/blob/master/en>

- Yes. DCLM-POOL is created from data that is available on the public internet. Since people often debate their political views, sexual preferences, religious beliefs and other such topics, it is highly likely such information is contained in the dataset. While such information is often published willingly with the explicit intent that it will be publicly visible (see Q19), we do encourage additional research on filtering such data both to preserve privacy as well as to discard any potentially biased or toxic content from the training data of downstream models.

**Q21 Any other comments?**

- DCLM-POOL is a research artifact, and we aim for it to be useful for those studying ways to make internet-scale datasets safer.

### U.3 Collection process

**Q22 How was the data associated with each instance acquired?** *Was the data directly observable (e.g., raw text, movie ratings), reported by subjects (e.g., survey responses), or indirectly inferred/derived from other data (e.g., part-of-speech tags, model-based guesses for age or language)? If data was reported by subjects or indirectly inferred/derived from other data, was the data validated/verified? If so, please describe how.*

- Data is directly scraped from the public internet by Common Crawl.

**Q23 What mechanisms or procedures were used to collect the data (e.g., hardware apparatus or sensor, manual human curation, software program, software API)? How were these mechanisms or procedures validated?**

- We begin by downloading all Common Crawl data prior to 2023. We ran Python-based processing scripts to parse these archives and preprocess them by: (1) filtering low-quality or irrelevant content; (2) deduplicating samples and in some cases decontaminating them against downstream tests sets; (3) computing various model-based features such as `fastText` classifiers for language detection and quality filtering. We ran processes on hundreds of AWS CPU nodes for Common Crawl parsing and data downloading. Some model-based features (i.e., non `fastText` models) were computed on GPU clusters. For software links see Q37 and Appendix T or refer to <https://datacomp.ai/dclm>.

**Q24 If the dataset is a sample from a larger set, what was the sampling strategy (e.g., deterministic, probabilistic with specific sampling probabilities)?**

- DCLM-POOL is not a probabilistic sample. As described in Q7, DCLM-POOL contains all data from Common Crawl before 2023. Common Crawl is a sample of the Web, and we refer to Common Crawl documentation for details of their sampling process. Our competition pools for the various scales however are fixed subsets from DCLM-POOL, formed by randomly subsetting DCLM-POOL/ Common Crawl paths.

**Q25 Who was involved in the data collection process (e.g., students, crowdworkers, contractors) and how were they compensated (e.g., how much were crowdworkers paid)?**

- The authors participated in the data collection as part of an open-source effort. No researchers received specific compensation for their contributions to this project.

**Q26 Over what timeframe was the data collected? Does this timeframe match the creation timeframe of the data associated with the instances (e.g., recent crawl of old news articles)? If not, please describe the timeframe in which the data associated with the instances was created.**

- The data was downloaded between January 2023 and May 2023. The urls are collected from Common Crawl archives up to 2023. Common Crawl archives may include URLs from the early days of the internet. Hence, the download / collection timeframe does not

necessarily match the creation timeframe. Additionally, future users of DCLM-POOL and its subsets will have to download data themselves using our tooling, though the snapshot should not be altered in any way.

**Q27 Were any ethical review processes conducted (e.g., by an institutional review board)?** *If so, please provide a description of these review processes, including the outcomes, as well as a link or other access point to any supporting documentation.*

- A formal ethics review / IRB has not been conducted to date because DCLM-POOL contains only data that is already publicly available as part of Common Crawl.

**Q28 Does the dataset relate to people?** *If not, you may skip the remaining questions in this section.*

- Yes. As described in Q17, people’s data may appear as part of the data scraped.

**Q29 Did you collect the data from the individuals in question directly, or obtain it via third parties or other sources (e.g., websites)?**

- The data was gathered from data scattered across the web.

**Q30 Were the individuals in question notified about the data collection?** *If so, please describe (or show with screenshots or other information) how notice was provided, and provide a link or other access point to, or otherwise reproduce, the exact language of the notification itself.*

- Individuals were not notified about the data collection.

**Q31 Did the individuals in question consent to the collection and use of their data?** *If so, please describe (or show with screenshots or other information) how consent was requested and provided, and provide a link or other access point to, or otherwise reproduce, the exact language to which the individuals consented.*

- Following our usage of Common Crawl, we respect robots.txt files, which specify parts of websites that a crawler may access. It is, however, possible that some private content of people such as personal notes, medical information or private correspondence were uploaded to the internet without a person’s consent or under the assumption the host site is private. To mitigate against such safety concerns we make an effort to exclude some malicious domains and filter such content as low quality.

**Q32 If consent was obtained, were the consenting individuals provided with a mechanism to revoke their consent in the future or for certain uses?** *If so, please provide a description, as well as a link or other access point to the mechanism (if appropriate).*

- While we have no control over the raw data scraped and hosted by Common Crawl, we will make an effort to provide user a mechanism to request exclusion of specific URLs, which can be filtered out of our DCLM-POOL and its derived datasets.

**Q33 Has an analysis of the potential impact of the dataset and its use on data subjects (e.g., a data protection impact analysis) been conducted?** *If so, please provide a description of this analysis, including the outcomes, as well as a link or other access point to any supporting documentation.*

- Bender et al. [19], Luccioni & Viviano [108] conducted such research that web-based datasets still contain substantial amounts of hate speech and sexually explicit content, even after filtering. Such content can propagate biases and harmful stereotypes when used to train language models, resulting in outputs that may be inappropriate or offensive in various contexts.

**Q34 Any other comments?**

- We anticipate and hope that future studies will leverage DCLM-POOL and DCLM-BASELINE to investigate techniques for building better web-scale datasets.



## U.4 Preprocessing, cleaning, and/or labeling

**Q35 Was any preprocessing/cleaning/labeling of the data done (e.g., discretization or bucketing, tokenization, part-of-speech tagging, SIFT feature extraction, removal of instances, processing of missing values)?** *If so, please provide a description. If not, you may skip the remainder of the questions in this section.*

- Yes. See Q7. For more details see Section 4 and Appendix E.

**Q36 Was the “raw” data saved in addition to the preprocessed/cleaned/labeled data (e.g., to support unanticipated future uses)?** *If so, please provide a link or other access point to the “raw” data.*

- The raw data is stored and accessible through Common Crawl. DCLM-POOL contains raw text data after HTML extraction using `resiliparse`.

**Q37 Is the software used to preprocess/clean/label the instances available?** *If so, please provide a link or other access point.*

- We use the following, open-source software to aid in data processing:
  - ChatNoir Resiliparse: <https://github.com/chatnoir-eu/chatnoir-resiliparse>
  - Ray: <https://www.ray.io>
  - BFF: <https://github.com/allenai/bff>
  - slurm: <https://github.com/SchedMD/slurm>
  - fastText: <https://github.com/facebookresearch/fastText>
  - nltk: <https://github.com/nltk/nltk/blob/develop/LICENSE.txt>
  - langdetect: <https://github.com/Mimino666/langdetect>

For a more complete list of software and associated licenses, please refer to Appendix T.

**Q38 Any other comments?**

- The creation of DCLM-POOL, DCLM-BASELINE, the DCLM tooling and our trained models relies heavily on tools developed by the open-source community and would not have been possible without it.

## U.5 Uses

**Q39 Has the dataset been used for any tasks already?** *If so, please provide a description.*

- The full dataset (and subsets) have been used to train hundreds of language models at various scales and compute budgets as presented in our main paper. We evaluate these models on our testbed of 53 zero- and few-shot downstream tasks. See Sections 3.5 and 4.

**Q40 Is there a repository that links to any or all papers or systems that use the dataset?** *If so, please provide a link or other access point.*

- No. There is, however, a leaderboard connected to DCLM. Those interested can review the submissions and examine publications that utilize our data. Refer to: <https://datacomp.ai/dclm/leaderboard>.

**Q41 What (other) tasks could the dataset be used for?**

- Large language models are now widespread and used for an incredibly large spectrum of tasks, ranging from spell-checking and translation to interactive agents. The dataset could provide the necessary data to pretrain such models. DCLM-POOL could also be used for sociological studies, such as examining biases and trends in human communication, as well as studying human behavior on the public internet.

**Q42 Is there anything about the composition of the dataset or the way it was collected and preprocessed/cleaned/labeled that might impact future uses?** *For example, is there anything that a future user might need to know to avoid uses that could result in unfair treatment of individuals or groups (e.g., stereotyping, quality of service issues) or other undesirable harms (e.g., financial harms, legal risks) If so, please provide a description. Is there anything a future user could do to mitigate these undesirable harms?*

- DCLM-POOL and its related datasets and models are not designed for use in production systems, particularly those involving sensitive areas such as race, gender identity or expression, ethnicity, sexual orientation, age, socioeconomic status, disability, religion, national origin, or creed. DCLM-POOL is unsuitable for applications that involve decision-making about individuals. Since DCLM-POOL is sourced from the internet, it inherently contains biases, unfairness, and stereotypes prevalent in society. It is intended solely as a research tool to examine language-modeling dataset curation on a large scale and to study the impact of various data curation methods on downstream models.

**Q43 Are there tasks for which the dataset should not be used?** *If so, please provide a description.*

- As mentioned in Q42, neither DCLM-POOL in its current state nor the subsets included in this paper should be used in decision-making software involving individuals. It is intended solely as a research tool for academic study.

**Q44 Any other comments?**

- Our aim with DCLM-POOL and DCLM was to establish a benchmark for the community to measure dataset progress across various dimensions (e.g., model performance on diverse tasks). We consider this essential for creating more effective and safer datasets, minimizing redundant efforts, promoting knowledge sharing, and making large language model research more accessible.

## U.6 Distribution

**Q45 Will the dataset be distributed to third parties outside of the entity (e.g., company, institution, organization) on behalf of which the dataset was created?** *If so, please provide a description.*

- Yes, the datasets are publicly and freely available via both Common Crawl’s S3 bucket and HuggingFace.

**Q46 How will the dataset be distributed (e.g., tarball on website, API, GitHub)?** *Does the dataset have a digital object identifier (DOI)?*

- The dataset will be distributed via both Common Crawl’s S3 bucket and HuggingFace. Both allow users to make downloads for free.

**Q47 When will the dataset be distributed?**

- DCLM-POOL and DCLM-BASELINE will be available starting June 2024.

**Q48 Will the dataset be distributed under a copyright or other intellectual property (IP) license, and/or under applicable terms of use (ToU)?** *If so, please describe this license and/or ToU, and provide a link or other access point to, or otherwise reproduce, any relevant licensing terms or ToU, as well as any fees associated with these restrictions.*

- We distribute our datasets in full, including extracted page content and associated metadata under a standard CC-BY-4.0 licence (see Appendix E). The code associated with DCLM is released under the MIT license. We also note that the use of this dataset is also subject to CommonCrawl’s Terms of Use as described in <https://commoncrawl.org/terms-of-use>.

**Q49 Have any third parties imposed IP-based or other restrictions on the data associated with the instances?** *If so, please describe these restrictions, and provide a link or other access point to, or otherwise reproduce, any relevant licensing terms, as well as any fees associated with these restrictions.*

- We do not copyright samples in the dataset.

**Q50 Do any export controls or other regulatory restrictions apply to the dataset or to individual instances?** *If so, please describe these restrictions, and provide a link or other access point to, or otherwise reproduce, any supporting documentation.*

- No, the dataset is provided as individual samples with extracted content and associated metadata based on the content in Common Crawl hosted data.

**Q51 Any other comments?**

- We provide several subsets of DCLM-POOL in different sizes, along with extensive tooling to sample from it which makes it easy for any research entity to download and experiment with the data at scale suited for them.

We release our code and dataset as open-source with permissive licenses as described in Q48.

We, the authors, bear all responsibility for any violation of rights associated with this dataset. While we have made maximal efforts to respect all licenses of used assets and to mitigate any risks of causing harm, the responsibility for any misuse of the dataset by others does not rest with us. This dataset is intended solely for scientific research and not for use in production systems. We strongly encourage all users to adhere to local and national laws, respect privacy, and make every effort to avoid harming anyone when using this dataset.

## U.7 Maintenance

**Q52 Who will be supporting/hosting/maintaining the dataset?**

- Common Crawl currently hosts DCLM-POOL and DCLM-BASELINE, while the competition pools and DCLM-BASELINE are also available on HuggingFace. The DCLM team will be responsible for maintaining these assets.

**Q53 How can the owner/curator/manager of the dataset be contacted (e.g., email address)?**

- We can be contacted at [contact@datacomp.ai](mailto:contact@datacomp.ai).

**Q54 Is there an erratum?** *If so, please provide a link or other access point.*

- There are no errata at this time. If any issues arise, we will inform the public through our website at <https://datacomp.ai/dclm>.

**Q55 Will the dataset be updated (e.g., to correct labeling errors, add new instances, delete instances)?** *If so, please describe how often, by whom, and how updates will be communicated to users (e.g., mailing list, GitHub)?*

- Currently, there are no plans to update DCLM-POOL to maintain scientific integrity and comparability among participants in the DCLM competition. However, we will address user takedown requests (see Q56). DCLM-POOL is inherently noisy, and its release aims to encourage researchers to study dataset cleaning in the context of raw, web-crawled text samples.

**Q56 If the dataset relates to people, are there applicable limits on the retention of the data associated with the instances (e.g., were individuals in question told that their data would be retained for a fixed period of time and then deleted)?** *If so, please describe these limits and explain how they will be enforced.*

- Until we establish an automated method for takedown requests, users can contact us through [contact@datacomp.ai](mailto:contact@datacomp.ai) with takedown requests and specify the offending URL.

**Q57 Will older versions of the dataset continue to be supported/hosted/maintained?** *If so, please describe how. If not, please describe how its obsolescence will be communicated to users.*

- This is the first version of DCLM-POOL and derivative DCLM-BASELINE dataset. We do not intend to maintain deprecated versions of DCLM-POOL. Any deprecation or modification will be announced on our website at <https://datacomp.ai/dclm>.

**Q58 If others want to extend/augment/build on/contribute to the dataset, is there a mechanism for them to do so?** *If so, please provide a description. Will these contributions be validated/verified? If so, please describe how. If not, why not? Is there a process for communicating/distributing these contributions to other users? If so, please provide a description.*

- Each proposed modification to the dataset will be addressed individually.

**Q59 Any other comments?**

- We encourage community members to contact us at [contact@datacomp.ai](mailto:contact@datacomp.ai) with any suggestion or questions about dataset maintenance.