



# BANK LOAN REPORT | SUMMARY

ROHAN NIRANJAN  
KALPAVRUKSHA

Total Loan Applications

38.6K

MTD

4.3K

MoM

6.9%

Total Funded Amount

\$435.8M

MTD

\$54.0M

MoM

13.0%

Total Amount Received

\$473.1M

MTD

\$58.1M

MoM

15.8%

Avg Interest Rate

12.0%

MTD

12.4%

MoM

3.5%

Avg DTI

13.3%

MTD

13.7%

MoM

2.7%

Summary

Overview

Details

State

All

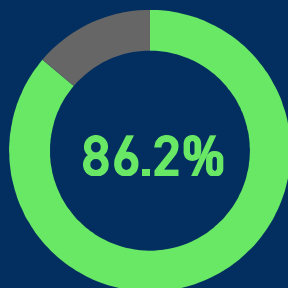
Grade

All

Purpose

All

## GOOD LOAN ISSUED



Good Loan Applications

33.2K

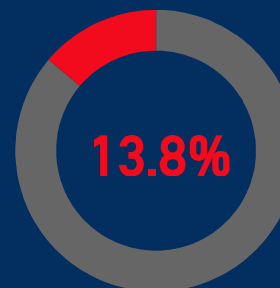
Good Loan Funded Amount

\$370.2M

Good Loan Amount Received

\$435.8M

## BAD LOAN ISSUED



Bad Loan Applications

5.3K

Bad Loan Funded Amount

\$65.5M

Bad Loan Amount Received

\$37.3M

## LOAN STATUS

Loan Status	Total Loan Applications	Total Funded Amount	Total Amount Received	MTD Total Amount Received	Average Interest Rate	Average DTI
Charged Off	5333	\$6,55,32,225	\$3,72,84,763	\$53,24,211	13.88%	14.00%
Current	1098	\$1,88,66,500	\$2,41,99,914	\$49,34,318	15.10%	14.72%
Fully Paid	32145	\$35,13,58,350	\$41,15,86,256	\$4,78,15,851	11.64%	13.17%
Total	38576	\$43,57,57,075	\$47,30,70,933	\$5,80,74,380	12.05%	13.33%



Summary

Overview

Details

Select Measure

Total Loan Applications

State

All

Grade

All

Good vs Bad Loan

All

## BANK LOAN REPORT | OVERVIEW

ROHAN NIRANJAN  
KALPAVRUKSHA

Total Loan Applications

38.6K

MTD

4.3K

MoM

6.9%

Total Funded Amount

\$435.8M

MTD

\$54.0M

MoM

13.0%

Total Amount Received

\$473.1M

MTD

\$58.1M

MoM

15.8%

Avg Interest Rate

12.0%

MTD

12.4%

MoM

3.5%

Avg DTI

13.3%

MTD

13.7%

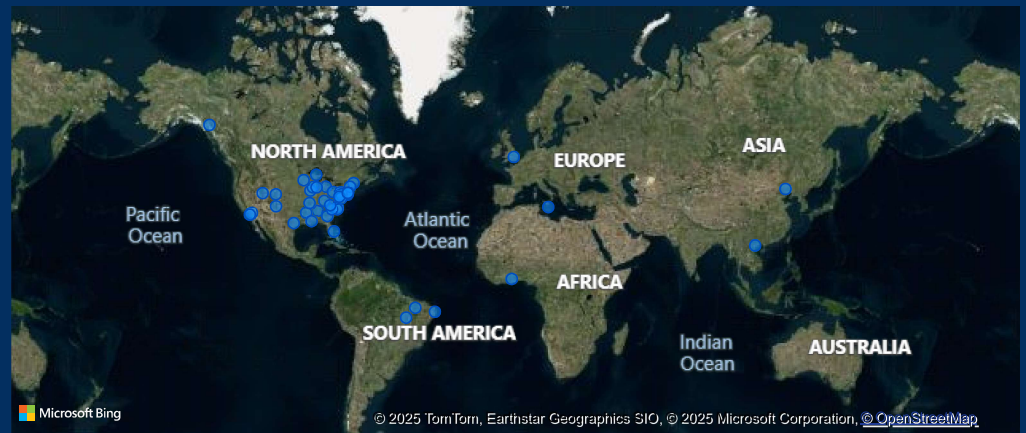
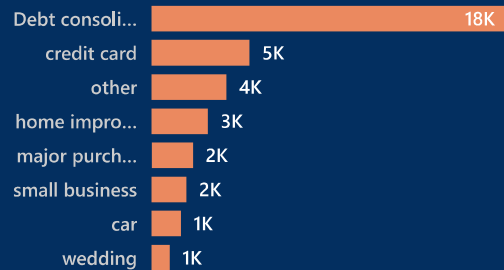
MoM

2.7%

Total Loan Applications by Month



Total Loan Applications by purpose



Total Loan Applications by Home ownership





## BANK LOAN REPORT | DETAILS

ROHAN NIRANJAN  
KALPAVRUKSHA

Total Loan Applications

38.6K

MTD

4.3K

MoM

6.9%

Total Funded Amount

\$435.8M

MTD

\$54.0M

MoM

13.0%

Total Amount Received

\$473.1M

MTD

\$58.1M

MoM

15.8%

Avg Interest Rate

12.0%

MTD

12.4%

MoM

3.5%

Avg DTI

13.3%

MTD

13.7%

MoM

2.7%

Summary

Overview

Details

State

All



Grade

All



Purpose

All



ID	Purpose	Home ownership	Grade	Sub Grade	Issue Date	Funded Amount	Int Rate	Installment	Amount Received
1077501	credit card	RENT	B	B2	11 December 2021	\$5,000	0.11	162.87	\$5,863
1077430	car	RENT	C	C4	11 February 2021	\$2,500	0.15	59.83	\$1,009
1077175	small business	RENT	C	C5	11 December 2021	\$2,400	0.16	84.33	\$3,006
1076863	other	RENT	C	C1	11 December 2021	\$10,000	0.13	339.31	\$12,232
1075358	other	RENT	B	B5	11 December 2021	\$3,000	0.13	67.79	\$3,513
1075269	wedding	RENT	A	A4	11 December 2021	\$5,000	0.08	156.46	\$5,632
1072053	car	RENT	E	E1	01 January 2021	\$3,000	0.19	109.43	\$3,939
1071795	small business	OWN	F	F2	11 December 2021	\$5,600	0.21	152.39	\$646
1071570	other	RENT	B	B5	11 December 2021	\$5,375	0.13	121.45	\$1,476
1070078	Debt consolidation	OWN	C	C3	11 December 2021	\$6,500	0.15	153.45	\$7,678
1069971	major purchase	MORTGAGE	A	A1	11 December 2021	\$3,600	0.06	109.57	\$3,785
1069908	Debt consolidation	OWN	B	B5	11 December 2021	\$12,000	0.13	402.54	\$13,948
1069866	credit card	RENT	B	B1	11 December 2021	\$3,000	0.10	96.68	\$3,480