

Adventure Works Ecommerce Sales Dashboard

438K

Sum of Amount

37K

Sum of Profit

5615

Sum of Quantity

121K

Sum of AOV

Qtr 1

Qtr 2

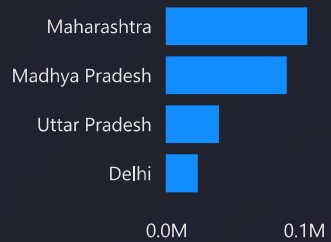
Qtr 3

Qtr 4

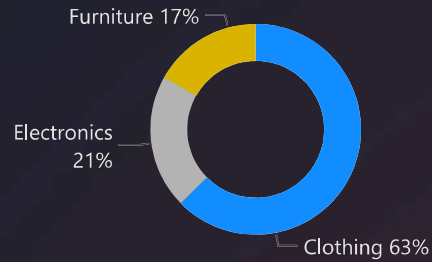
All



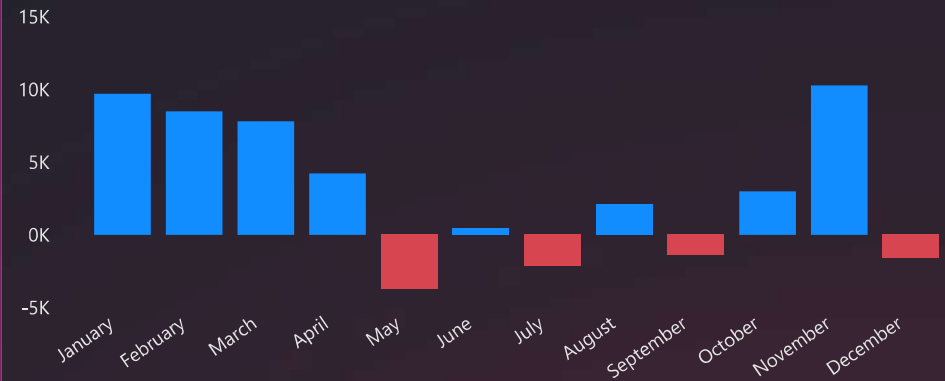
Sum of Amount by State



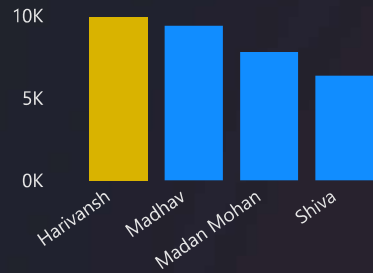
Sum of Quantity by Category



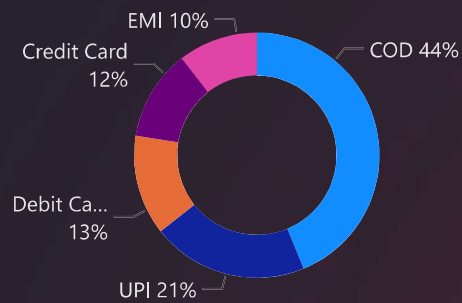
Profit by Month



Sum of Amount by CustomerName



Sum of Quantity by PaymentMode



Sum of Profit by Sub-Category

