



HR ATTRITION DASHBOARD

Human Resources

Research & Develo...

Sales

Employee Count

1470

Attrition

237

Attrition Rate

16%

Avg Age

37

Avg Salary (M)

6.5K

Avg Years

7.0

Attrition by Gender

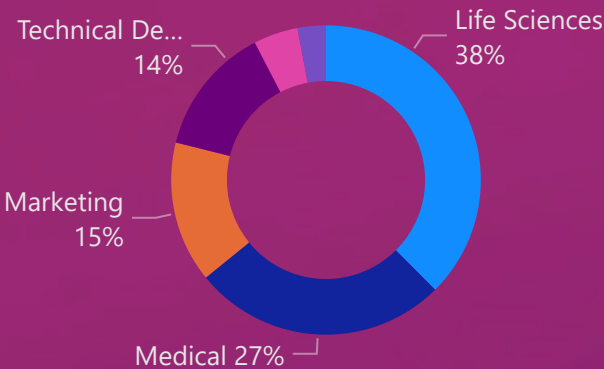
Male

140

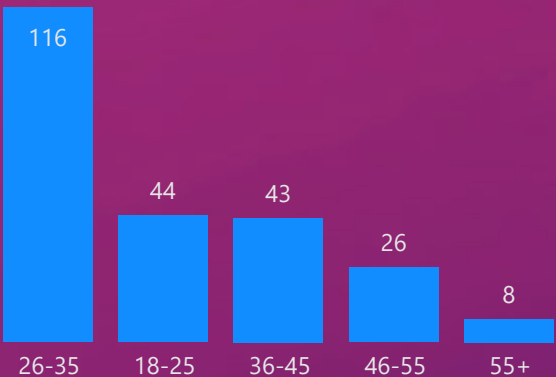
Female

79

Attrition t by EducationField



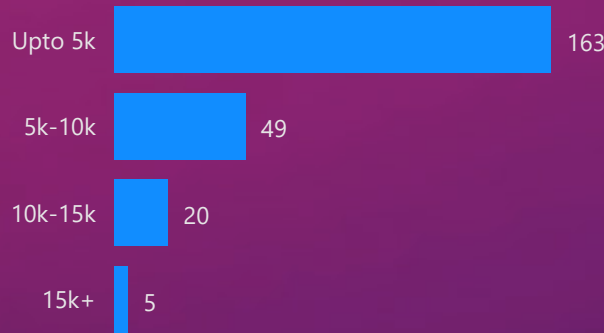
Attrition by Age



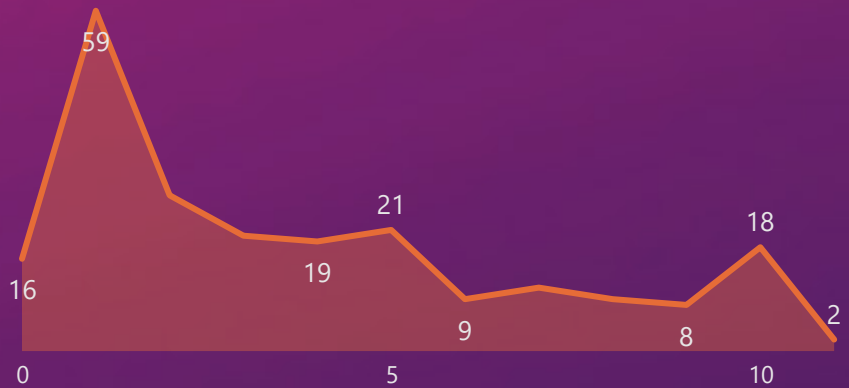
Attrition by Job Satisfaction

JobRole	1	2	3	4	Total
Healthcare Representative	2	2	1	4	9
Human Resources	5	2	3	2	12
Laboratory Technician	20	8	21	13	62
Manager	1	2	1	1	5
Manufacturing Director	2	2	4	2	10
Research Director	0	1	1	0	2
Research Scientist	13	10	15	9	47
Sales Executive	16	9	18	14	57
Sales Representative	7	10	9	7	33
Total	66	46	73	52	237

Attrition by Salary



Attrition by Years at Company



Attrition by Job Role





HR ATTRITION DASHBOARD

Human Resources

Research & Develo...

Sales

Employee Count

1470

Attrition

237

Attrition Rate

16%

Avg Age

37

Avg Salary (M)

6.5K

Avg Years

7.0

Attrition by Gender

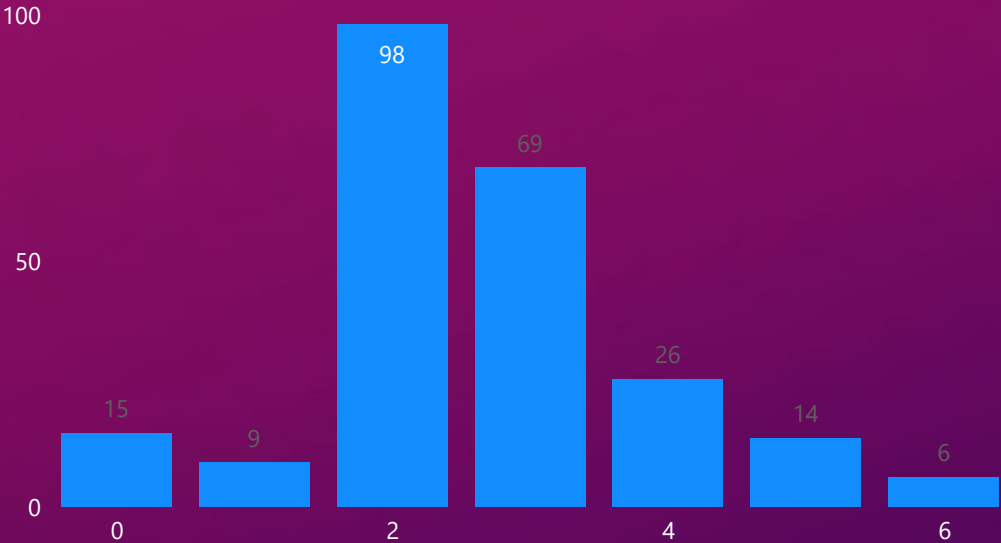
Male

140

Female

79

Attrition by No of Times Training Done Last Year



Attrition by Years in Current Role

