

# Credit Card Transaction Report

Card_Category	Sum of Revenue	Sum of Total_Trans_Amt	Sum of Interest_Earned
Blue	47188612	37840749	6614173
Silver	5659109	4647596	821923
Gold	2533682	2091362	384755
Platinum	1135608	953314	161629
Total	56517011	45533021	7982480



Revenue  
**57M**

Amount  
**46M**

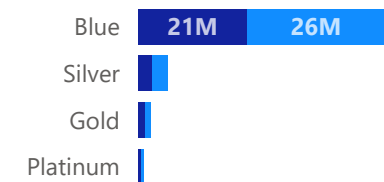
Transaction Count  
**667K**

Interest  
**8M**

Week_num2	Previous_Week_Revenue	Current_Week_Revenue	wow_Revenue
53	9,33,134.43	12,01,600.58	28.8%
53	9,33,134.43	12,01,600.58	28.8%
52	10,70,439.10	9,33,134.43	-12.8%
52	10,70,439.10	9,33,134.43	-12.8%
51	10,26,549.11	10,70,439.10	4.3%
51	10,26,549.11	10,70,439.10	4.3%
50	9,80,152.37	10,26,549.11	4.7%
Total	9,33,134.43	12,01,600.58	28.8%

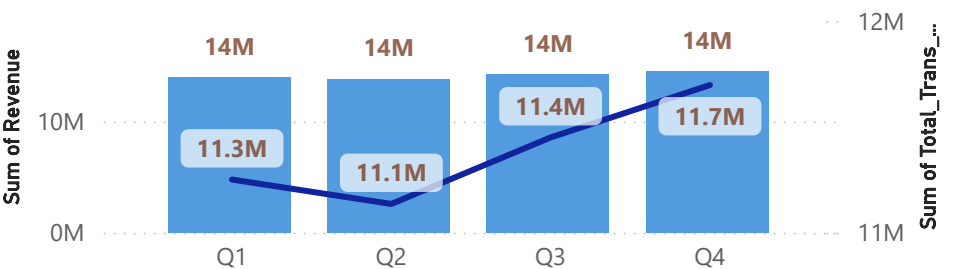
## Revenue by Card Category

Gen... ● F ● M



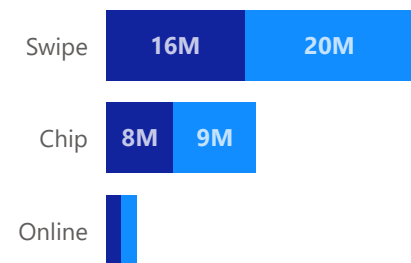
## QTR Revenue and Total Transaction Amount

● Sum of Revenue ● Sum of Total\_Trans\_Amt



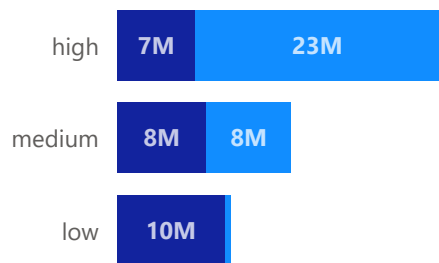
## Use chip

Gen... ● F ● M



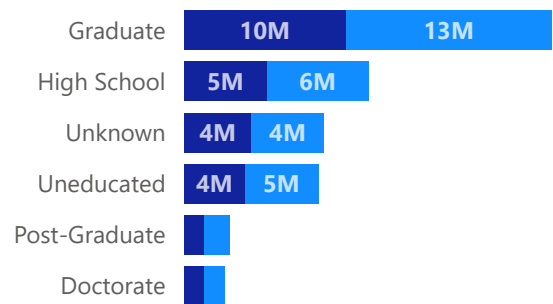
## Income Group

Gen... ● F ● M



## Education

Gender ● F ● M



## Job Type

Gender ● F ● M

