

Date

24-01-2003

31-05-2005

Product

All

Product Line

Select all

Classic Cars

Motorcycles

Planes

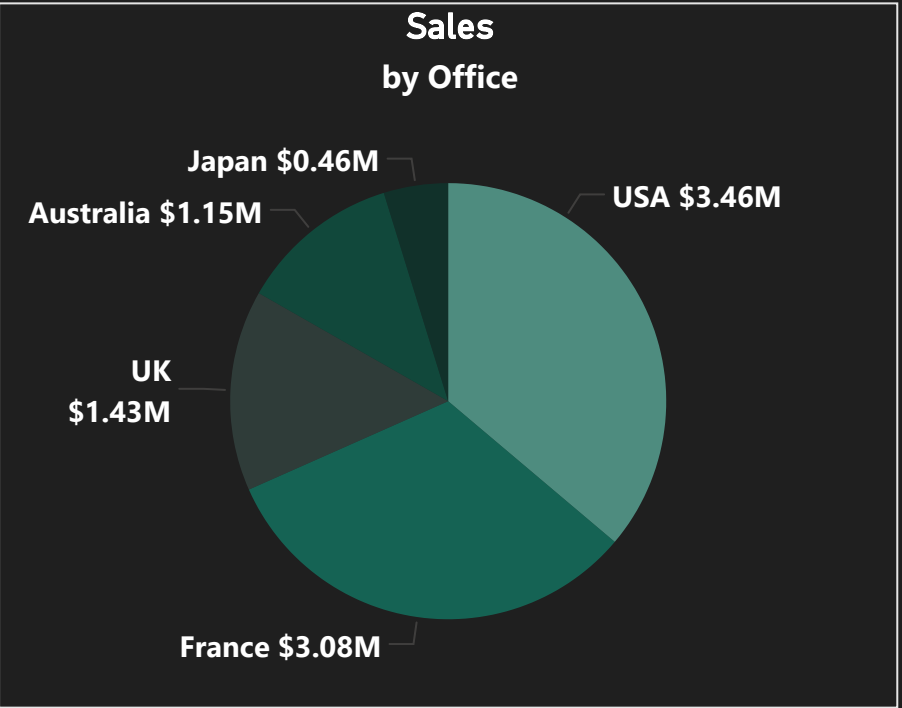
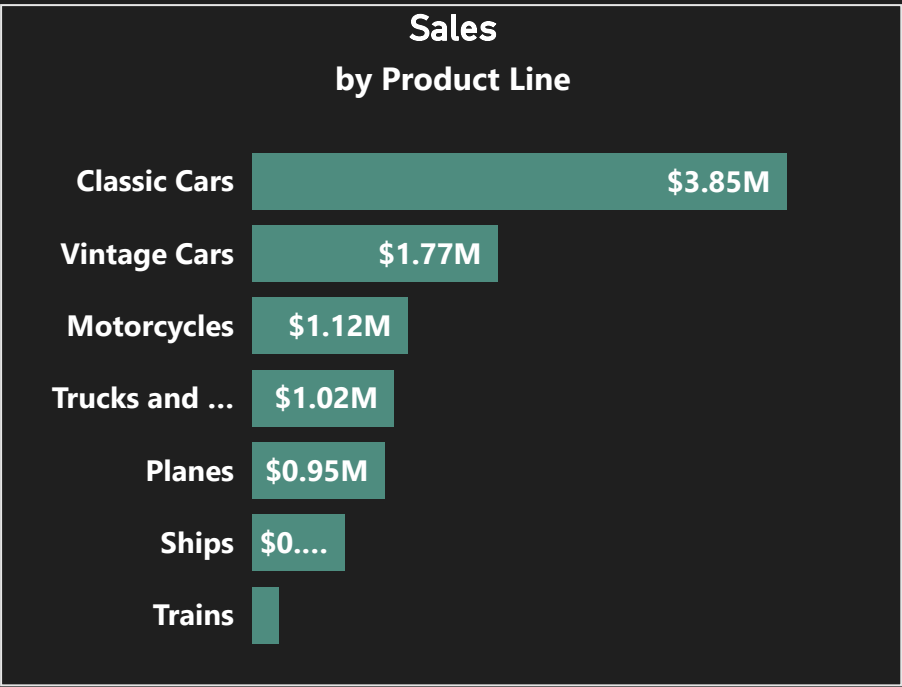
Ships

Trains

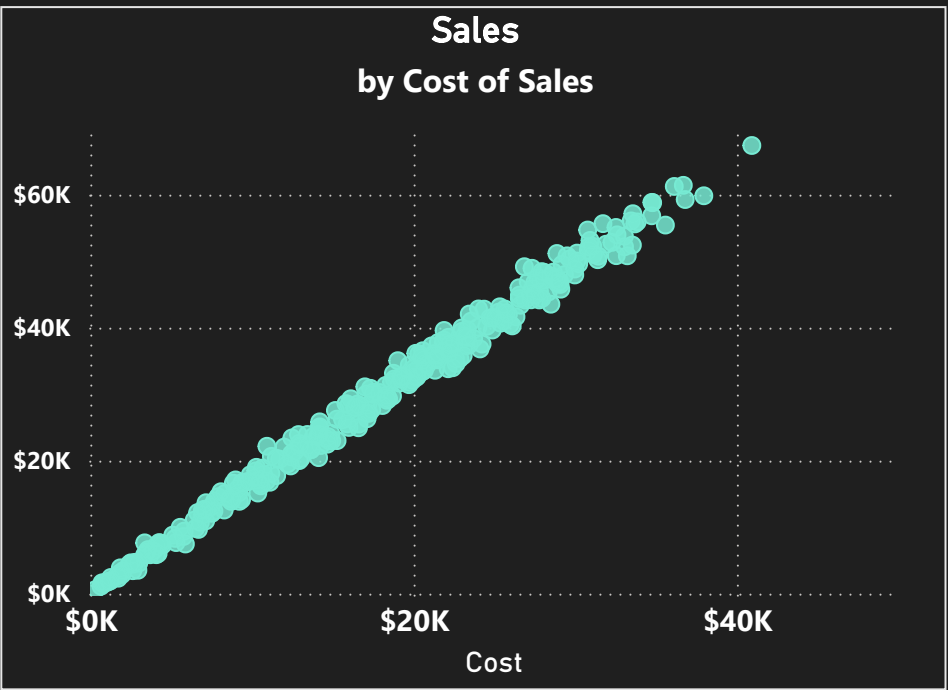
Trucks and B...

Vintage Cars

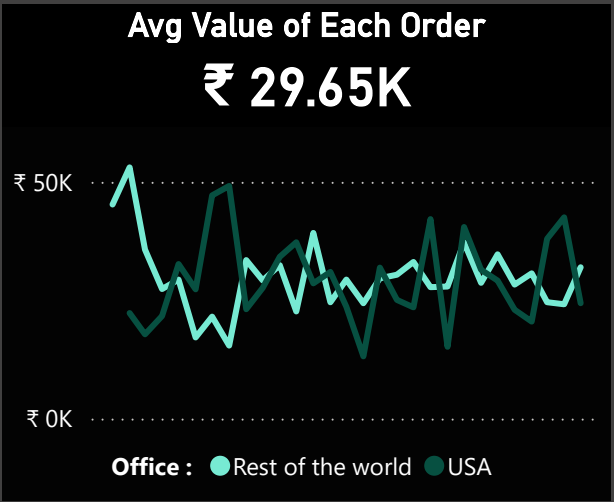
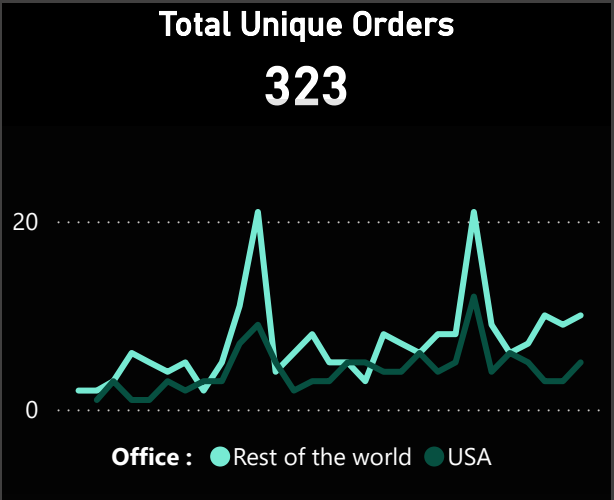
Classic Models | SALES DASHBOARD



Sales



Net Profit



Most Ordered
Product Name

1992 Ferrari
360 Spider red

\$2,76,840

Most Ordered
Product Line

Classic Cars

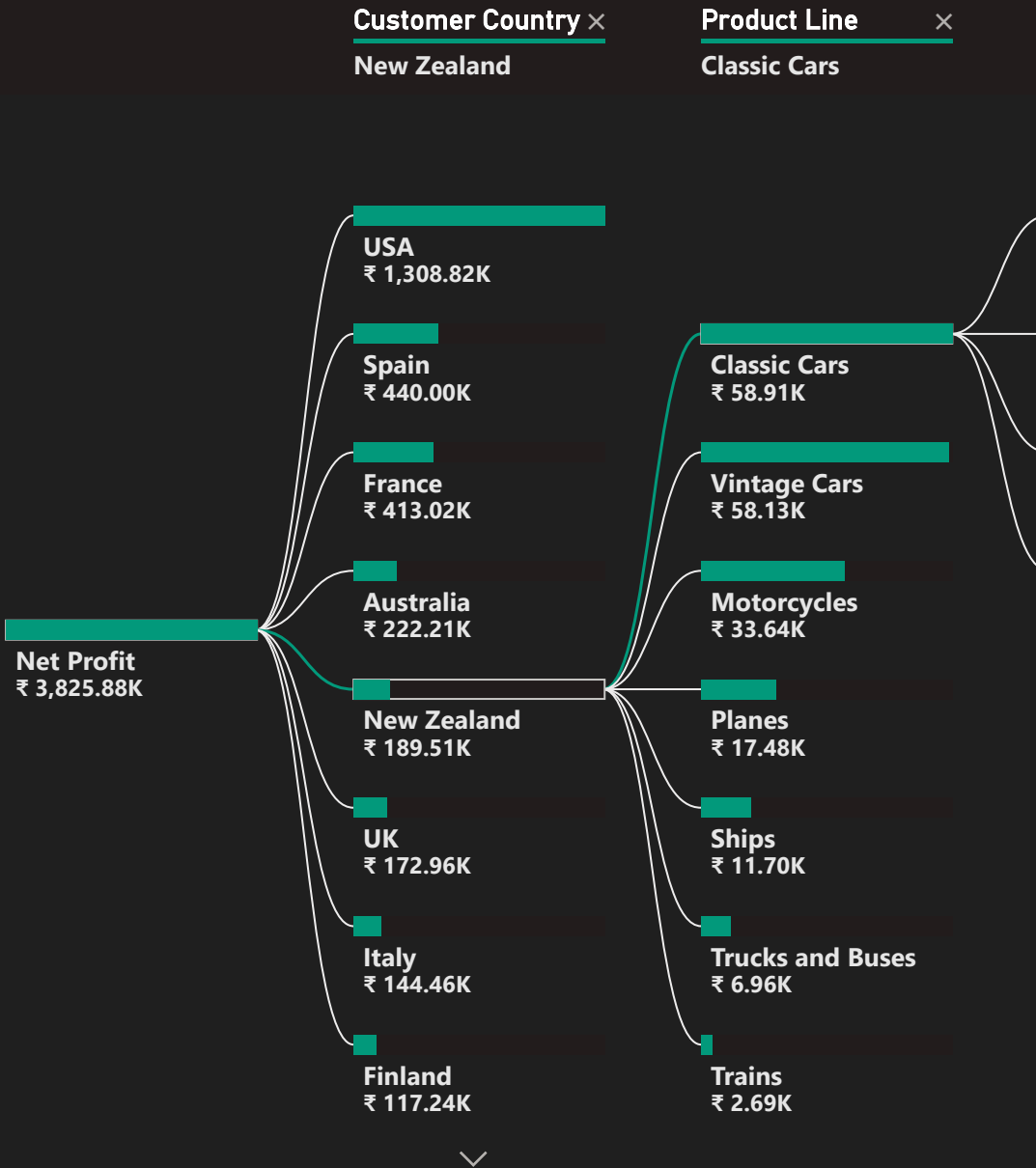
\$38,53,922

Most Ordered
Customer Name

Euro+ Shopping
Channel

\$8,20,690

Classic Models | SALES DASHBOARD



Sales Overview					
Year	Month	Sales Value	MOM %	YTD	MTD
2003	January	\$1,16,692.8		\$1,16,692.8	\$1,16,692.8
2003	February	\$1,28,403.6	10.04%	\$2,45,096.4	\$1,28,403.6
2003	March	\$1,60,517.1	25.01%	\$4,05,613.6	\$1,60,517.1
2003	April	\$1,85,848.6	15.78%	\$5,91,462.1	\$1,85,848.6
2003	May	\$1,79,435.6	-3.45%	\$7,70,897.7	\$1,79,435.6
2003	June	\$1,50,470.8	-16.14%	\$9,21,368.5	\$1,50,470.8
2003	July	\$2,01,940.4	34.21%	\$11,23,308.8	\$2,01,940.4
2003	August	\$1,78,257.1	-11.73%	\$13,01,565.9	\$1,78,257.1
2003	September	\$2,36,697.9	32.78%	\$15,38,263.8	\$2,36,697.9
2003	October	\$5,14,336.2	117.30%	\$20,52,600.0	\$5,14,336.2
2003	November	\$9,88,025.2	92.10%	\$30,40,625.1	\$9,88,025.2
2003	December	\$2,76,723.3	-71.99%	\$33,17,348.4	\$2,76,723.3
2004	January	\$2,92,385.2	5.66%	\$2,92,385.2	\$2,92,385.2
2004	February	\$2,89,502.8	-0.99%	\$5,81,888.1	\$2,89,502.8
2004	March	\$2,17,691.3	-24.81%	\$7,99,579.3	\$2,17,691.3
2004	April	\$1,87,575.8	-13.83%	\$9,87,155.1	\$1,87,575.8
2004	May	\$2,48,325.3	32.39%	\$12,35,480.4	\$2,48,325.3
2004	June	\$3,43,370.7	38.27%	\$15,78,851.1	\$3,43,370.7
2004	July	\$3,25,563.5	-5.19%	\$19,04,414.6	\$3,25,563.5
2004	August	\$4,19,327.1	28.80%	\$23,23,741.7	\$4,19,327.1
2004	September	\$2,83,799.8	-32.32%	\$26,07,541.5	\$2,83,799.8
2004	October	\$5,00,233.9	76.26%	\$31,07,775.4	\$5,00,233.9
2004	November	\$9,79,292.0	95.77%	\$40,87,067.3	\$9,79,292.0
2004	December	\$4,28,838.2	-56.21%	\$45,15,905.5	\$4,28,838.2
2005	January	\$3,07,737.0	-28.24%	\$3,07,737.0	\$3,07,737.0
2005	February	\$3,17,192.2	3.07%	\$6,24,929.2	\$3,17,192.2
2005	March	\$3,59,712.0	13.41%	\$9,84,641.2	\$3,59,712.0
2005	April	\$3,44,820.6	-4.14%	\$13,29,461.8	\$3,44,820.6
2005	May	\$4,41,474.9	28.03%	\$17,70,936.7	\$4,41,474.9