

Summary

Key Indicators - Patient Wait List (Median)

Case_Type

All

Speciality_Name

All

Total Wait List Comparison

709K

Latest Month Wait List

640K

PY Latest Month Wait List

Archive_Date

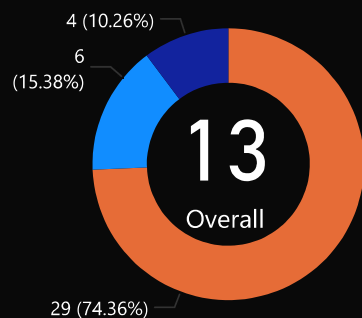
31-01-2018

31-03-2021

Average

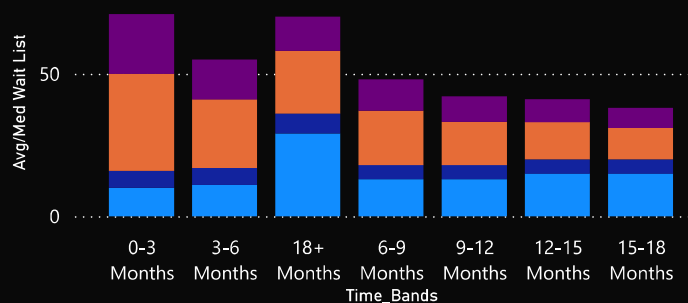
Median

Case_Type_Split



Time_band VS Age_profile

Age_Profile: 0-15, 16-64, 65+



Top_5_Speciality

(Blank)

29
Avg/Med Wait List

Anaesthetics

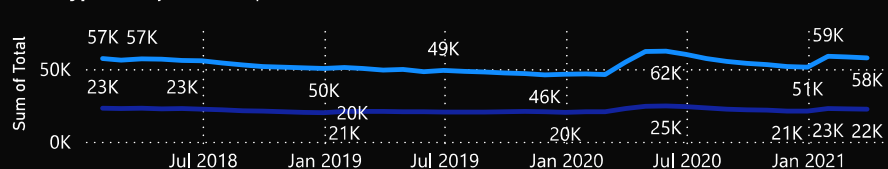
10
Avg/Med Wait List

Immunology

13
Avg/Med Wait List

Monthly Trend Analysis : Daily case / Inpatient VS Outpatient

Case_Type: Day Case, Inpatient



Case_Type: Outpatient

