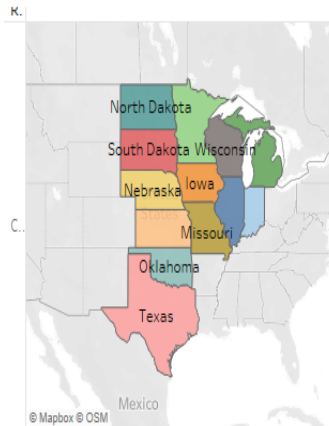


# Comparison of Region Based on Sales

## DASHBOARD

### Primary Region

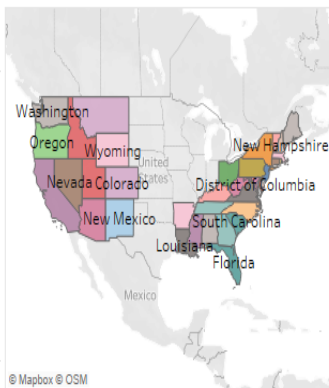


Sub-Catego..	Sales	Maximum S..	Minimum S..
Accessories	₹33,956.08	1,929	2
Appliances	₹23,582.03	2,405	0
Art	₹5,765.34	210	1
Binders	₹56,923.28	9,893	1
Bookcases	₹24,157.18	2,396	68
Chairs	₹85,230.65	3,505	27
Copiers	₹37,259.57	17,500	320
Envelopes	₹4,636.87	605	2
Fasteners	₹778.03	58	2
Furnishings	₹15,254.37	1,336	2
Labels	₹2,451.47	492	2
Machines	₹26,797.38	8,160	84
Paper	₹17,491.90	629	4
Phones	₹72,403.28	2,736	6
Storage	₹45,930.11	1,555	9
Supplies	₹9,467.37	4,164	2
Tables	₹39,154.97	2,679	67

### Primary Region Data

First Order Date	03-01-2014
Avg Sales per order	427
Number of Customers	629
Number of Orders	1,175
Number of product	1,295
Sales	₹501,239.89
Sub-Catego..	
Accessories	₹33,956.08
Appliances	₹23,582.03
Art	₹5,765.34
Binders	₹56,923.28
Bookcases	₹24,157.18
Chairs	₹85,230.65
Copiers	₹37,259.57
Envelopes	₹4,636.87
Fasteners	₹778.03
Furnishings	₹15,254.37
Labels	₹2,451.47
Machines	₹26,797.38
Paper	₹17,491.90
Phones	₹72,403.28
Storage	₹45,930.11
Supplies	₹9,467.37
Tables	₹39,154.97
Sales	₹0.00 ₹100,000.00

### Secondary Region



Sub-Catego..	Sales	Maximum Sales	Minimum Sales
Accessories	₹133,424.24	3,347	1
Appliances	₹83,950.13	2,625	2
Art	₹21,353.45	1,113	1
Binders	₹146,489.45	6,355	1
Bookcases	₹90,722.82	4,405	35
Chairs	₹243,218.46	4,416	34
Copiers	₹112,268.46	14,000	300
Envelopes	₹11,839.53	420	2
Fasteners	₹2,246.25	93	1
Furnishings	₹76,450.79	1,197	3
Labels	₹10,034.84	786	3
Machines	₹162,441.25	22,638	12
Paper	₹60,987.30	734	3
Phones	₹257,603.77	4,549	3
Storage	₹177,913.50	2,934	4
Supplies	₹37,206.17	8,188	3
Tables	₹167,810.56	4,298	24

### Secondary Region Data

First Order Date	05-01-2014
Avg Sales per order	468
Number of Customers	790
Number of Orders	3,834
Number of product	1,822
Sales	₹1,795,960.97
Sub-Catego..	
Accessories	₹133,424.24
Appliances	₹83,950.13
Art	₹21,353.45
Binders	₹146,489.45
Bookcases	₹90,722.82
Chairs	₹243,218.46
Copiers	₹112,268.46
Envelopes	₹11,839.53
Fasteners	₹2,246.25
Furnishings	₹76,450.79
Labels	₹10,034.84
Machines	₹162,441.25
Paper	₹60,987.30
Phones	₹257,603.77
Storage	₹177,913.50
Supplies	₹37,206.17
Tables	₹167,810.56
Sales	₹200,000.00

Primary region map Secondary Region Map Primary Region Data Secondary Region Data Primary Region Details Secondary Region Details Bar Primary Bar Secondary Dashboard 1

## Creating Folder for Customer name and Order Id

Tableau Public - Book1

File Data Worksheet Dashboard Story Analysis Map Format Server Window Help

Search

**Folders**

- Category
- City
- Country
- Customer ID
- Customer Name**
- Order Date
- Order ID**
- Postal Code
- Product ID
- Product Name
- Region
- Row ID
- Segment
- Ship Date
- Ship Mode

Pages

Columns

Rows

Filters

Sheet 1

Drop field here

Marks

Automatic

Colour Size Text

Detail Tooltip

Drop field here

Drop field here

Create Folder

Name: Customer name and Order ID

OK Cancel

# Parameters of Primary and Secondary Regions

Tableau Public - Book1

File Data Worksheet Dashboard Story Analysis Map Form

Data Analytics < Pages

Orders (Sample - S...

Search

Folders

- Order ID
- Category
- City
- Customer ID
- Location
- Country
- Order Date
- P region
- Postal Code
- Product ID
- Product Name
- Region
- Row ID
- S Region
- Segment
- Ship Date
- Ship Mode
- State

Parameters

- Primary Region
- Secondary Region

Filters

P region: True

Marks

Map

Colour Size Label

Detail Tooltip

State

State

- Illinois
- Indiana
- Iowa
- Kansas
- Michigan
- Minnesota
- Missouri
- Nebraska
- North Dakota
- Oklahoma
- South Dakota
- Texas
- Wisconsin

Edit Parameter [Primary Region]

Name

Primary Region

Properties

Data type

String

Display format

Central

Current value

Central

Value when workbook opens

Current value

Allowable values

☐ All ☒ List ☐ Range

Value	Display As
Central	Central
East	East
South	South
West	West
Click to add	

☒ Fixed ☐ When workbook opens

Add values from

Remove Selected

Cancel OK

Primary region map Secondary Region Map Primary Region Data Secondary Region Data Primary Region Details Secondary Region Details Bar Primary Bar Secondary Dashboard 1

13 marks 1 row by 1 column

Type here to search

27°C Mostly cloudy 02:09 PM 19-03-2023

Tableau Public - Book1

File Data Worksheet Dashboard Story Analysis Map Form

Data Analytics < Pages

Orders (Sample - S...

Search

Folders

- Order ID
- Category
- City
- Customer ID
- Location
- Country
- Order Date
- P region
- Postal Code
- Product ID
- Product Name
- Region
- Row ID
- S Region
- Segment
- Ship Date
- Ship Mode
- State

Parameters

- Primary Region
- Secondary Region

Filters

P region: True

Marks

Map

Colour Size Label

Detail Tooltip

State

State

- Illinois
- Indiana
- Iowa
- Kansas
- Michigan
- Minnesota
- Missouri
- Nebraska
- North Dakota
- Oklahoma
- South Dakota
- Texas
- Wisconsin

Edit Parameter [Secondary Region]

Name

Secondary Region

Properties

Data type

String

Display format

Central

Current value

Central

Value when workbook opens

Current value

Allowable values

☐ All ☒ List ☐ Range

Value	Display As
Central	Central
East	East
South	South
West	West
Click to add	

☒ Fixed ☐ When workbook opens

Add values from

Remove Selected

Cancel OK

Primary region map Secondary Region Map Primary Region Data Secondary Region Data Primary Region Details Secondary Region Details Bar Primary Bar Secondary Dashboard 1

13 marks 1 row by 1 column

Type here to search

27°C Mostly cloudy 02:09 PM 19-03-2023

## Calculated Fields

### Primary Region

First Order Date

`MIN([Order Date])`

The calculation is valid. 3 Dependencies

Apply OK

### Primary Region

Avg Sales per order

`SUM([Sales])/COUNTD([Order ID])`

The calculation is valid. 3 Dependencies

Apply OK

### Primary Region

P region

`[Region]=[Primary Region]`

The calculation is valid. 5 Dependencies

Apply OK

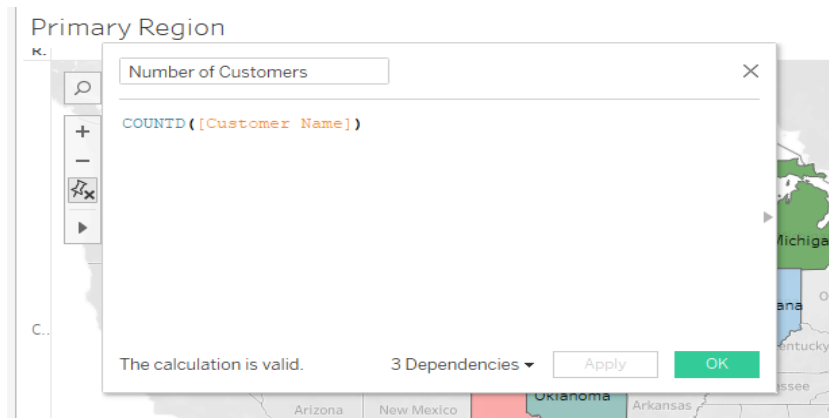
### Primary Region

S Region

`[Region]=[Secondary Region]`

The calculation is valid. 5 Dependencies

Apply OK



## WORKSHEETS

