

Super Store Sales

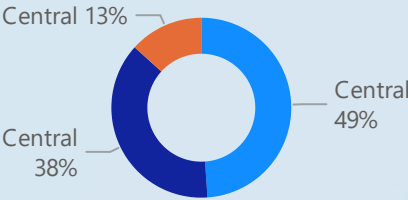
Central

East

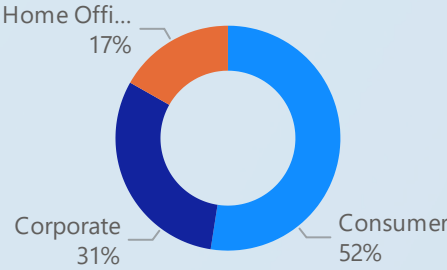
South

West

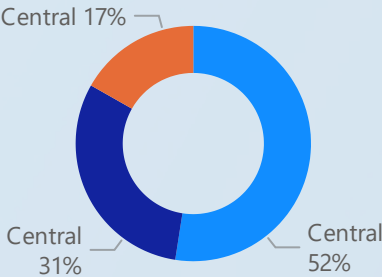
Sum of Sales by Payment Mode and Region



Sum of Sales by Segment



Sum of Sales by Segment and Region



Sales
6.42K

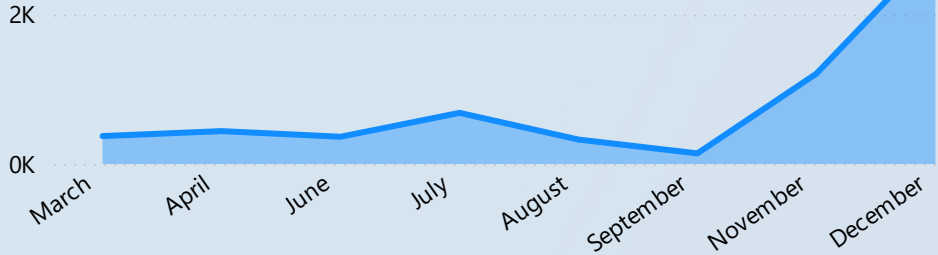
Sales
121

Sales
-161

Sales
4


Sum of Sales by Month and Year

Year ● 2020




Sum of Profit by Month and Year

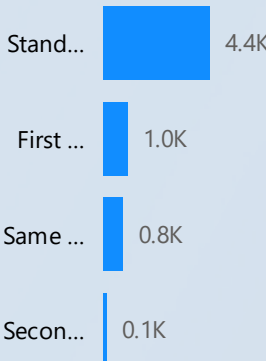
Year ● 2020



Sales by Category



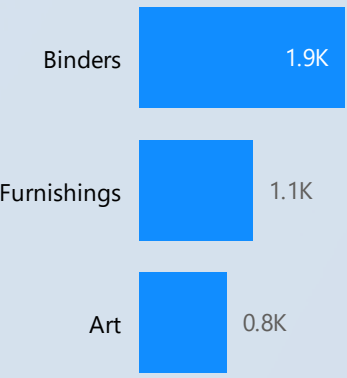
Sales by Ship Mode



Sum of Sales and Sum of Profit by State



Sales by Sub Category



Sum of Sales by Order Date

