

FILTER PANEL

Outlet Location Type  
All

Outlet Size  
All

Item Type  
All

\$1.20M

TOTAL SALES



\$141

AVG SALES



8523

NO OF ITEMS



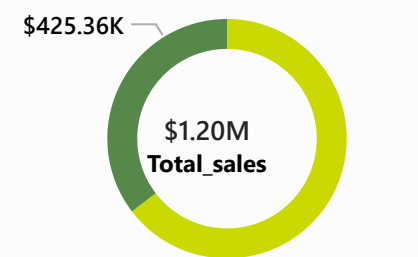
3.9

AVG RATING



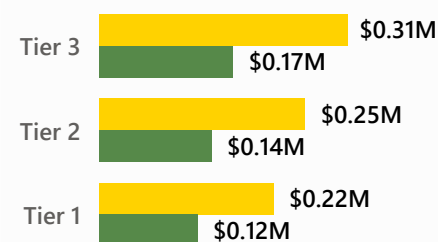
FAT CONTENT

Low Fat Regular

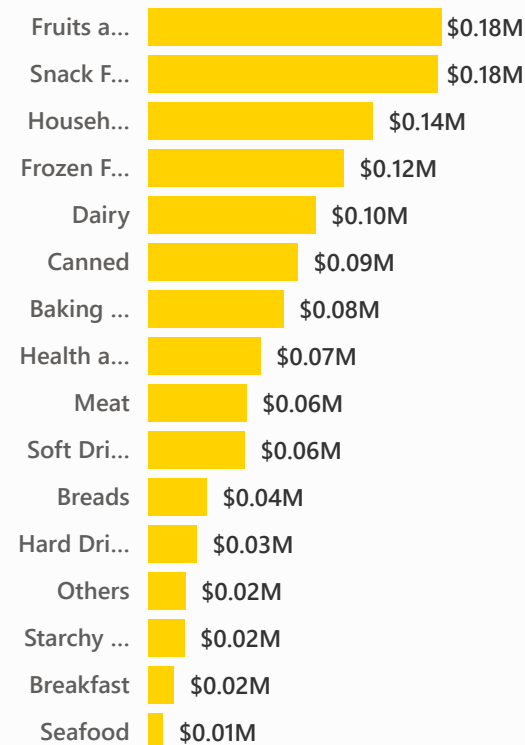


FAT BY OUTLET

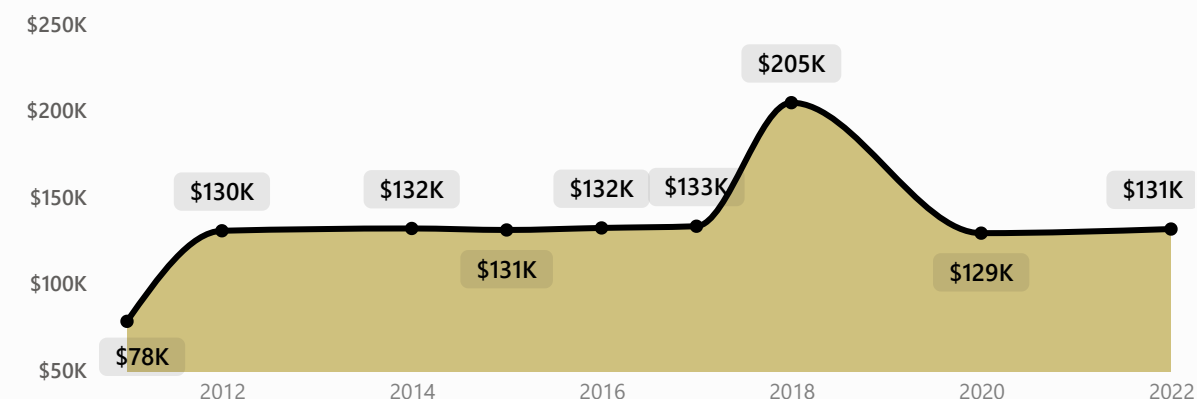
Low Fat Regular



ITEM TYPE

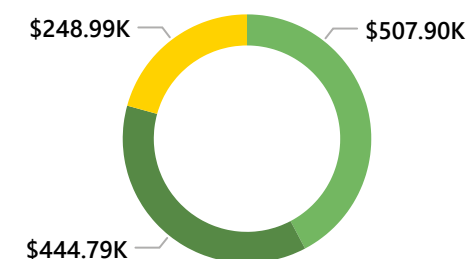


OUTLET ESTABLISHMENT

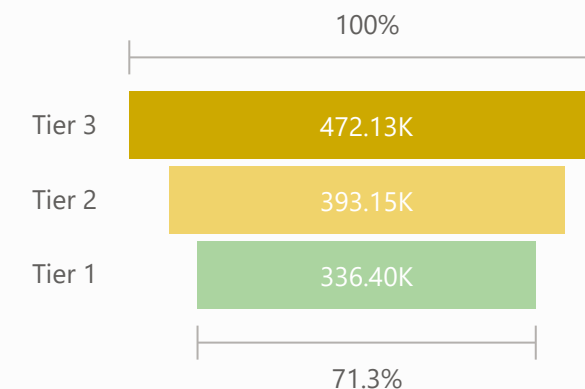


OUTLET SIZE

Medium Small High



OUTLET LOCATION



OUTLET TYPE

| Outlet Type       | Total_sales | No Of Items | Avg sales | Avg Rating | Item Visibility |
|-------------------|-------------|-------------|-----------|------------|-----------------|
| Grocery Store     | \$151.94K   | 1083        | \$140     | 4          | 0.10            |
| Supermarket Type1 | \$787.55K   | 5577        | \$141     | 4          | 0.06            |
| Supermarket Type2 | \$131.48K   | 928         | \$142     | 4          | 0.06            |
| Supermarket Type3 | \$130.71K   | 935         | \$140     | 4          | 0.06            |