

Capstone Project

Live Class Monitoring System (Face Emotion Recognition)

Deep Learning and MLE Project

Team Member:

- 1.Kartik Pandey
- 2.Aniket Nichat
- 3.Rohit Thawali
- 4.Sagar Khekale
- 5.Aniket Deulkar

Contents

- **Introduction**
- **Problem Statement**
- **Data Summary**
- **Dependencies**
- **Model Creation**
 - 1)Using DeepFace
 - 2)Using CNN layers
- **Loss &Accuracy Plot**
- **Real-time Local Video Face Detection**
- **Deployment of Streamlit WebApp in Heroku and Streamlit**
- **Various prediction Images from the WebApp**
- **Challenges**
- **Conclusions**
- **Some Real Life Experience form project**

- **What is Face Emotion Recognition ?**
- **Why it is so important ?**
- **What is the scopes of Face Emotion Recognition?**

Problem Statement

The Indian education landscape has been undergoing rapid changes for the past 10 years owing to the advancement of web-based learning services, specifically, eLearning platforms.

Global E-learning is estimated to witness an 8X over the next 5 years to reach USD 2B in 2021.

India is expected to grow with a CAGR of 44% crossing the 10M users mark in 2021. Although the market is growing on a rapid scale, there are major challenges associated with digital learning when compared with brick and mortar classrooms. One of many challenges is how to ensure quality learning for students. Digital platforms might overpower physical classrooms in terms of content quality but when it comes to understanding whether students are able to grasp the content in a live class scenario is yet an open-end challenge. In a physical classroom during a lecturing teacher can see the faces and assess the emotion of the class and tune their lecture accordingly, whether he is going fast or slow. He can identify students who need special attention.

Digital classrooms are conducted via video telephony software program (ex-Zoom) where it's not possible for medium scale class (25-50) to see all students and access the mood. Because of this drawback, students are not focusing on content due to lack of surveillance.

While digital platforms have limitations in terms of physical surveillance but it comes with the power of data and machines which can work for you. It provides data in the form of video, audio, and texts which can be analyzed using deep learning algorithms. Deep learning backed system not only solves the surveillance issue, but it also removes the human bias from the system, and all information is no longer in the teacher's brain rather translated in numbers that can be analyzed and tracked.

I will solve the above-mentioned challenge by applying deep learning algorithms to live video data. The solution to this problem is by recognizing facial emotions.

Data Summary

- We have built a deep learning model which detects the real time emotions of students through a webcam so that teachers can understand if students are able to grasp the topic according to students' expressions or emotions and then deploy the model. The model is trained on the FER-2013 dataset .
- This dataset consists of 35887 grayscale, 48x48 sized face images with seven emotions - angry, disgusted, fearful, happy, neutral, sad and surprised.
- Here is the dataset link:-<https://www.kaggle.com/jonathanoheix/face-expression-recognition-dataset>

● Label	Emotion	Number of images for Training	Number of images for Testing
● 0	angry	3995	958
● 1	disgust	436	111
● 2	fear	4097	1024
● 3	happy	7215	1774
● 4	sad	4830	1247
● 5	surprised	3171	831
● 6	neutral	4965	1233

Dependencies

1. Python 3

2. Tensorflow 2.0

3. Streamlit


4. Streamlit-WebRTC

5. OpenCV

Model Creation

1)Using DeepFace

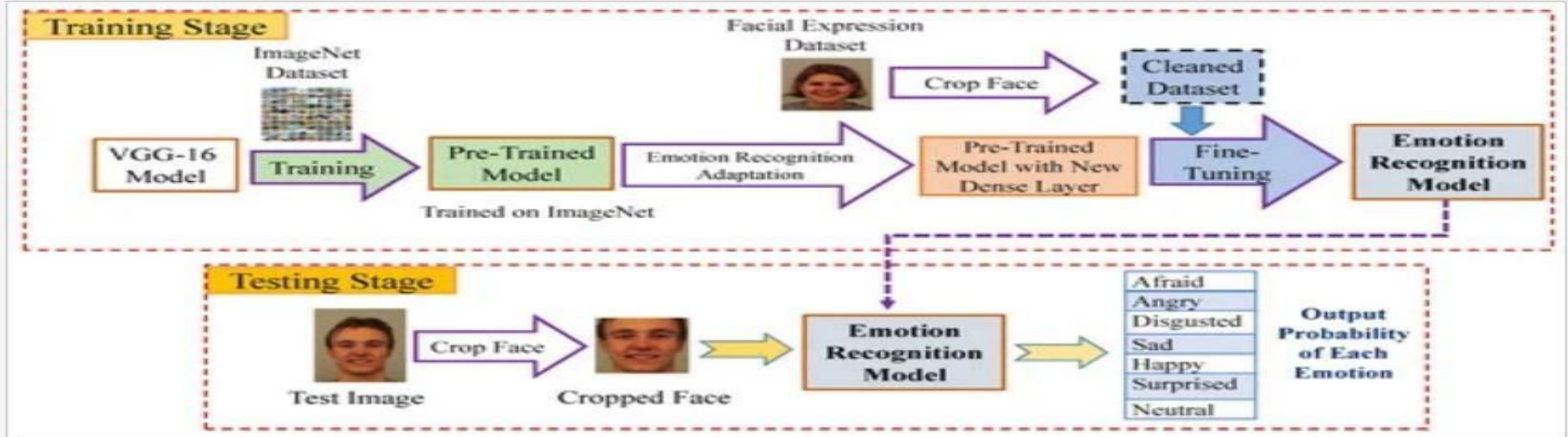
What is DeepFace ?



- Remarks for DeepFace

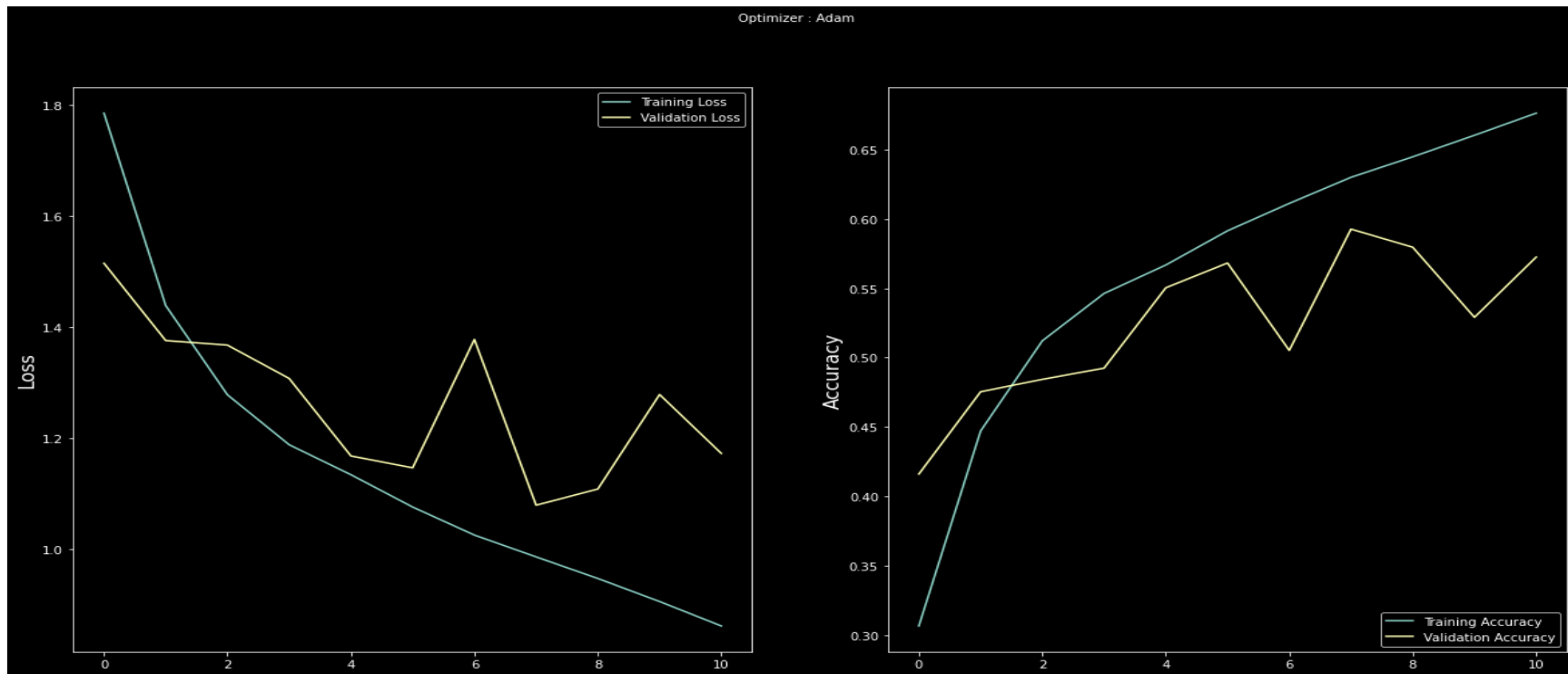
2) Using Transfer Learning

What is Transfer Learning ?



- Remarks for Transfer Learning.

Loss & Accuracy Plot



Real-Time Local Video Face Emotion Detection

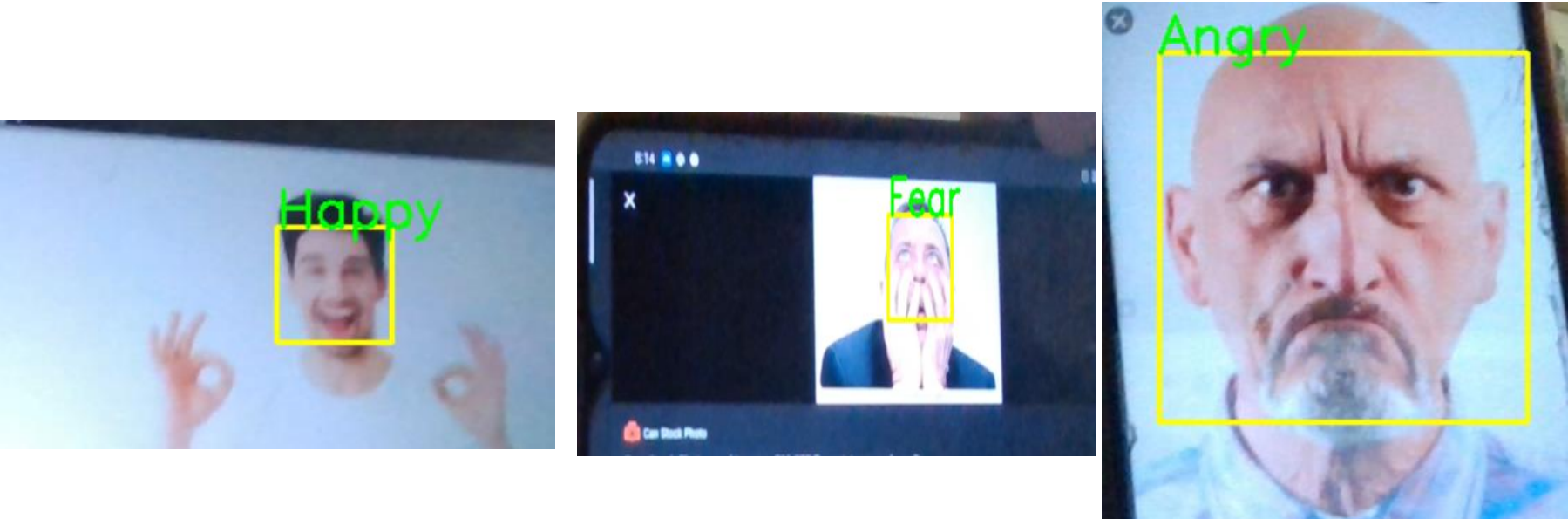
We created one patterns for detecting and predicting single faces and as well as multiple faces using OpenCV videocapture in local.

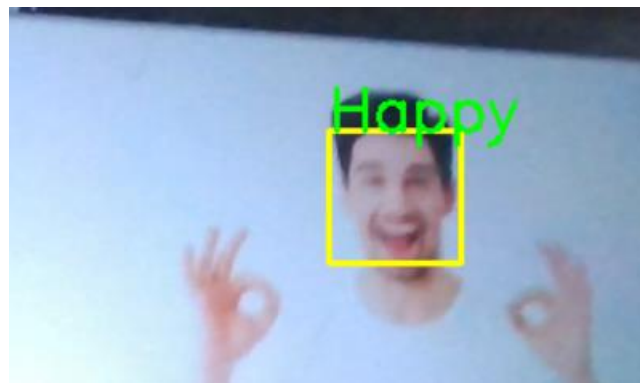


For Webapp , OpenCV can't be used. Thus, using Streamlit-WebRTC for front-end application.

Deployment of Streamlit WebApp in Heroku and Streamlit

We deploy the app in streamlit but it invite the new user and it take time so after taht we use heroku and then we start deploy the app if you see the in the starting section you see the app name emotion45 but it not deploy we try as much as possible and then we put the link of app. But in local system it ran properly and app also fine

Various prediction Images from the WebApp





Challenges

- Large Image Dataset to handle.
- Couldn't able to connect GPU with Jupyter Notebook.
- Tried only two method because of we don't have much faster computer.
- Continuous Runtime and RAM Crash due to large dataset.
- Carefully tuned Hyper parameters .

Conclusion

- The model which was created by CNN layers gave training accuracy of 66% and test accuracy of 56% .
- We have also included the video of my WebApp working in Local.
- Codes which are deployed are in Github Repository.
- It was such an amazing and interesting project. We learnt a lot from this.

Some real life experience form project

- Understand the deep concept of project
- Don't afraid to fail
- From more fail you get more experience and success will come
- Never give up
- Have some patience good things happen
- Try new things and execute your idea

THANK YOU

Q & A