

```
File Edit Selection View Go Run Terminal Help
EXPLORER
OPEN EDITORS
views.py myapp
dj detalis.html templates
X urls.py myapp
settings.py up
urls.py up
dj form.html templates
UP
myapp
  __pycache__
  migrations
  __init__.py
  admin.py
  apps.py
  models.py
  tests.py
  urls.py
  views.py
templates
  detalis.html
  form.html
up
  __pycache__
  __init__.py
  asgi.py
  settings.py
  urls.py
  wsgi.py
  db.sqlite3
  manage.py

myapp > urls.py > ...
1 from django.urls import path
2 from . import views
3
4 urlpatterns = [
5     path('', views.form, name='form'),
6     path('formprocess', views.formprocess, name='formprocess'),
7 ]
8
```



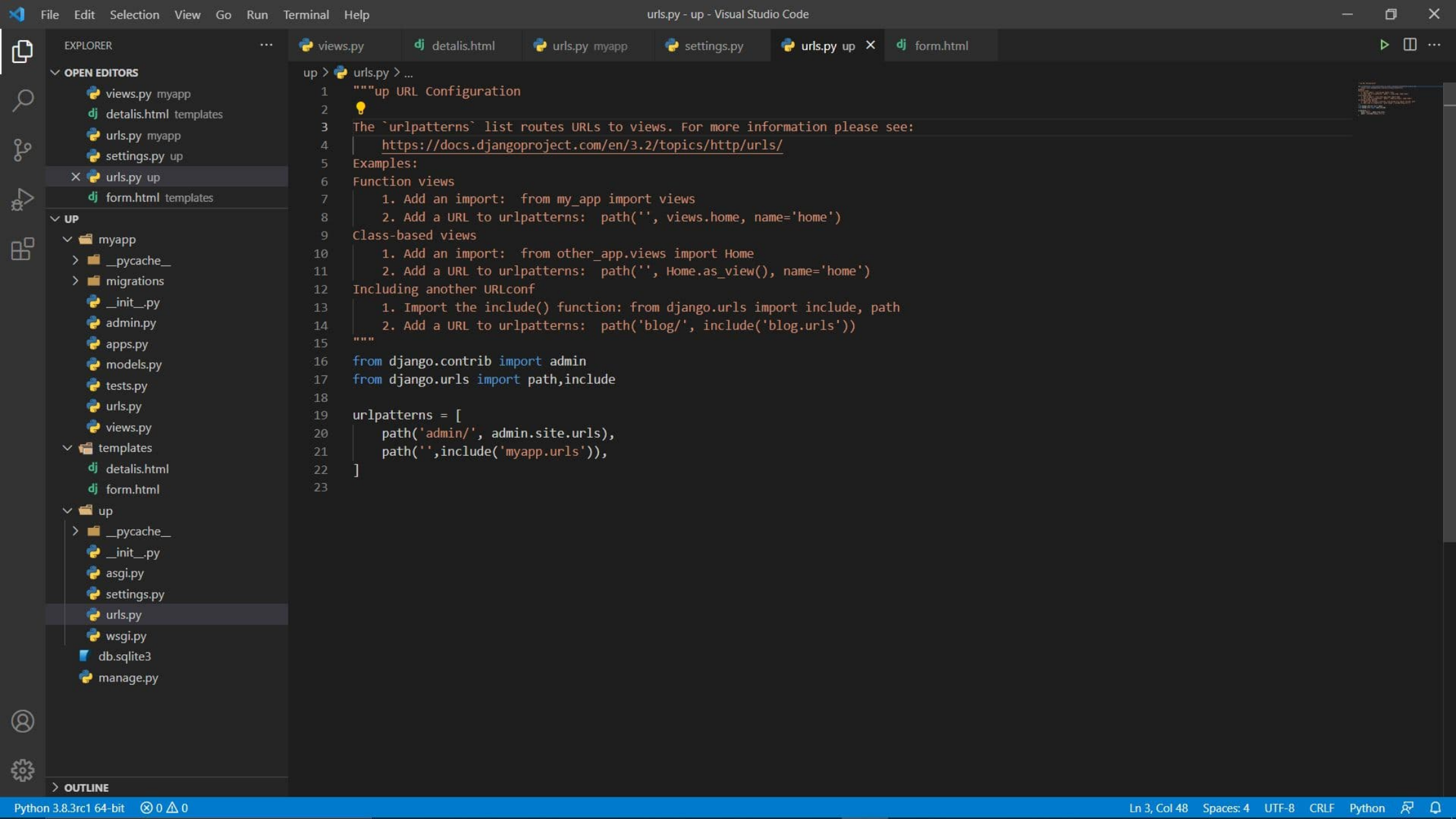
```

dj form.html

```

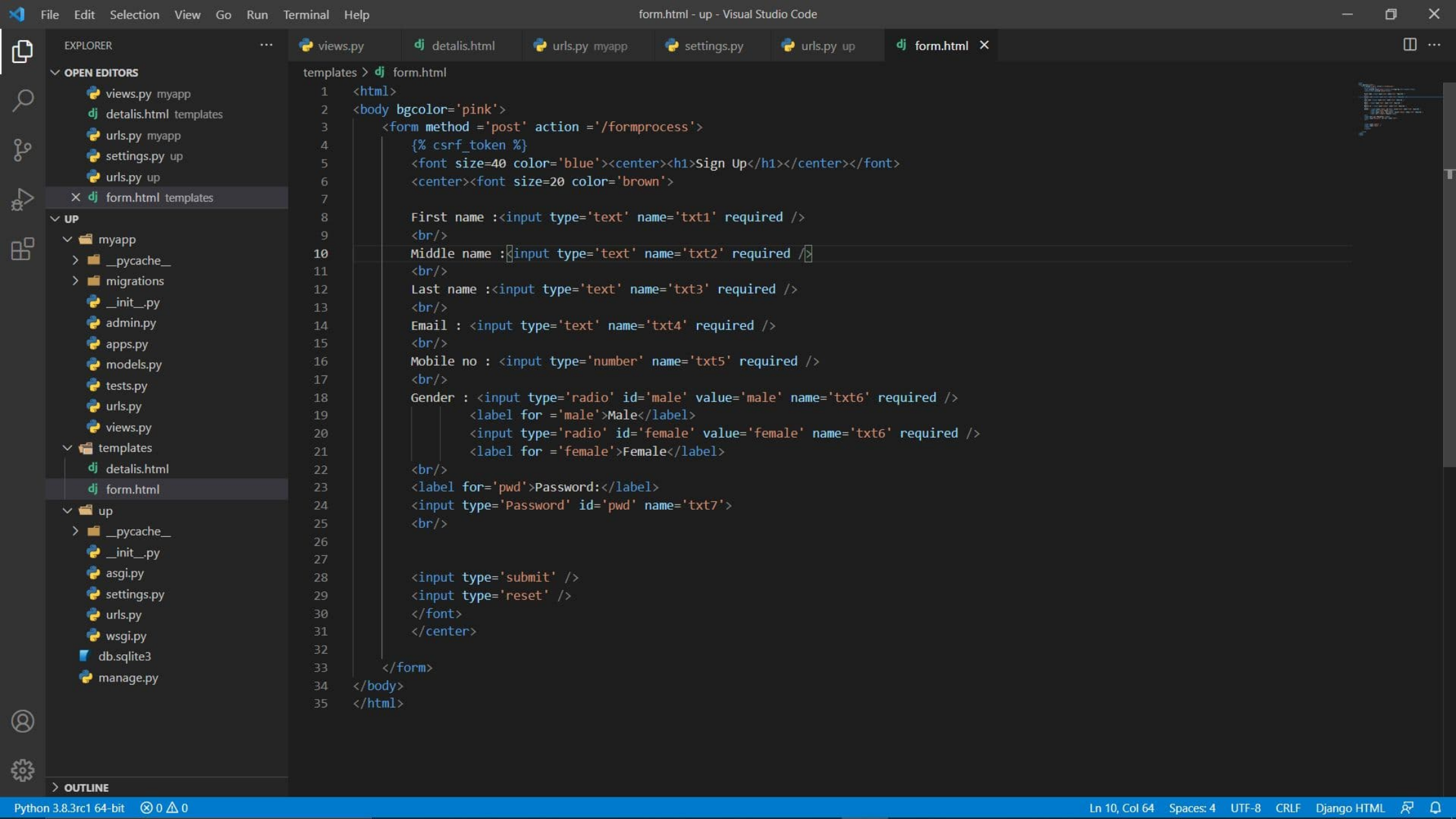
## > OUTLINE

67



```
up > urls.py > ...
1  """up URL Configuration
2
3  The `urlpatterns` list routes URLs to views. For more information please see:
4  | https://docs.djangoproject.com/en/3.2/topics/http/urls/
5  | Examples:
6  |
7  | 1. Add an import: from my_app import views
8  | 2. Add a URL to urlpatterns: path('', views.home, name='home')
9  |
10 | Class-based views
11 | 1. Add an import: from other_app.views import Home
12 | 2. Add a URL to urlpatterns: path('', Home.as_view(), name='home')
13 | Including another URLconf
14 | 1. Import the include() function: from django.urls import include, path
15 | 2. Add a URL to urlpatterns: path('blog/', include('blog.urls'))
16 |
17 | """
18 |
19 | from django.contrib import admin
20 | from django.urls import path,include
21 |
22 | urlpatterns = [
23 |     path('admin/', admin.site.urls),
24 |     path('',include('myapp.urls')),
25 | ]
```





```
templates > dj form.html
1  <html>
2  <body bgcolor='pink'>
3      <form method='post' action='/formprocess'>
4          {% csrf_token %}
5          <font size=40 color='blue'><center><h1>Sign Up</h1></center></font>
6          <center><font size=20 color='brown'>
7
8              First name :<input type='text' name='txt1' required />
9              <br/>
10             Middle name :<input type='text' name='txt2' required />
11             <br/>
12             Last name :<input type='text' name='txt3' required />
13             <br/>
14             Email : <input type='text' name='txt4' required />
15             <br/>
16             Mobile no : <input type='number' name='txt5' required />
17             <br/>
18             Gender : <input type='radio' id='male' value='male' name='txt6' required />
19                     <label for='male'>Male</label>
20                     <input type='radio' id='female' value='female' name='txt6' required />
21                     <label for='female'>Female</label>
22             <br/>
23             <label for='pwd'>Password:</label>
24             <input type='Password' id='pwd' name='txt7'>
25             <br/>
26
27             <input type='submit' />
28             <input type='reset' />
29             </font>
30             </center>
31
32         </form>
33     </body>
34 </html>
```



EXPLORER

## OPEN EDITORS

X dj detalis.html templates

## UP

## myapp

&gt; \_\_pycache\_\_

&gt; migrations

\_\_init\_\_.py

admin.py

apps.py

models.py

tests.py

urls.py

views.py

## templates

dj detalis.html

dj form.html

## up

&gt; \_\_pycache\_\_

\_\_init\_\_.py

asgi.py

settings.py

urls.py

wsgi.py

db.sqlite3

manage.py

## OUTLINE

dj detalis.html X

templates &gt; dj detalis.html

```
1 <html>
2 <body bgcolor='skyblue'>
3 <font color='red'>
4 <h1>
5     First name : {{mya}}
6     <br/>
7     Middle name : {{myb}}
8     <br/>
9     Last name : {{myc}}
10    <br/>
11    Email id : {{myd}}
12    <br/>
13    Mobile no : {{mye}}
14    <br/>
15    Gender : {{myf}}
16    <br/>
17    Password: {{myg}}
18 </h1>
19 </font>
20 </body>
21 </html>
```



# Sign Up

First name :

Middle name :

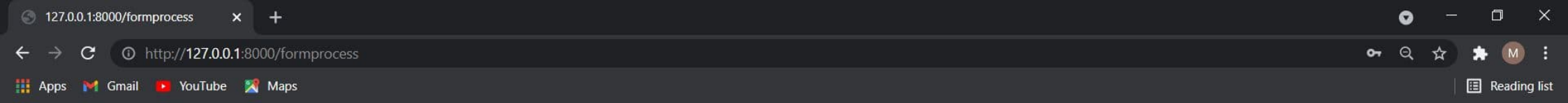
Last name :

Email :

Mobile no :

Gender : ☒ Male ☐ Female

Password:



**First name :Rohit**

**Middle name :Jagdishbhai**

**Last name : Makwana**

**Email id : makwanarohit7540@gmail.com**

**Mobile no : 7016054978**

**Gender : male**

**Password: Rohit@123**