

PAYMENT PROCEDURE FOR ACCOMMODATION

Step 1:

Go to SBI I-collect by clicking on the link below

<https://www.onlinesbi.com/prelogin/institutiontypedisplay.htm>

Step 2:

Choose state as **Tamil Nadu** and type of Corporate/Institution as **Educational Institutions**. Then Click **GO**

State Bank of India

STATE BANK OF INDIA [IN] | <https://www.onlinesbi.com/prelogin/institutiontypedisplay.htm>

Google Keep CC Networks Live Cricket Streaming Moodle: My home CRICINFO PPT & Test Allotment 11 quotes that appli WebOps Analytics (11/1) Lalit Kundu's a Other bookmarks

State Bank Group

Exit

State Bank Collect State Bank MOPS Pay EPFO

You are here: State Bank Collect > State Bank Collect

State Bank Collect

Reprint Remittance Form
Payment History

22-Feb-2017 [12:49 AM IST]

Select State and Type of Corporate / Institution

State of Corporate/Institution * Tamil Nadu

Type of Corporate/Institution * Educational Institutions

Go

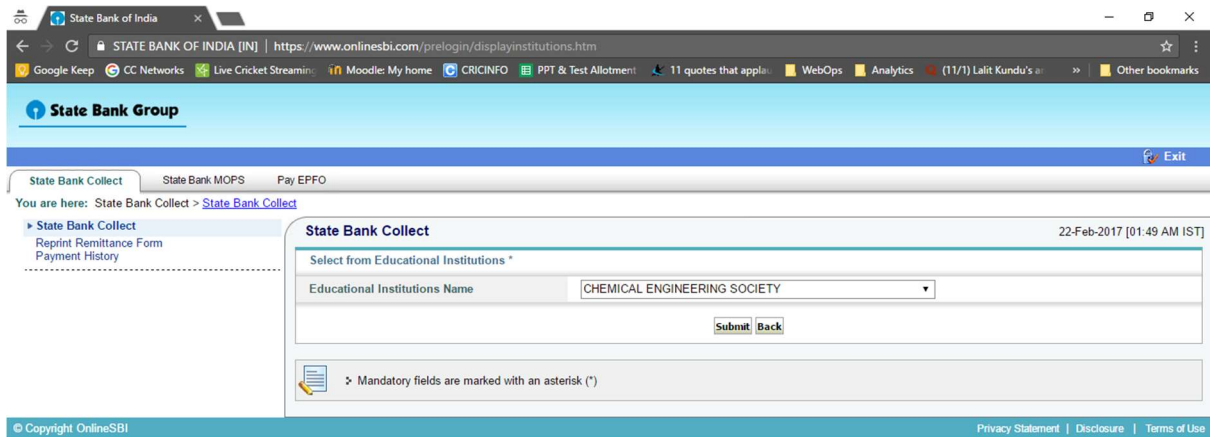
Mandatory fields are marked with an asterisk (*)
State Bank Collect is a unique service for paying online to educational institutions, temples, charities and/or any other corporates/institutions who maintain their accounts with the Bank.

Copyright OnlineSBI Privacy Statement Disclosure Terms of Use

Step 3:

Choose the Educational name as **CHEMICAL ENGINEERING SOCIETY**


Then click on **submit**.



The screenshot shows the State Bank of India online portal. The page title is "State Bank Group". The navigation bar includes "State Bank Collect", "State Bank MOPS", and "Pay EPFO". The main content area is titled "State Bank Collect" and shows the "Select from Educational Institutions *" dropdown menu. The selected institution is "CHEMICAL ENGINEERING SOCIETY". The "Submit" button is visible. The footer includes "Copyright OnlineSBI" and "Privacy Statement | Disclosure | Terms of Use".

Step 4:

Choose your payment category as **“ChemClave Hospitality Fees”** for accommodation



The screenshot shows the State Bank of India online portal. The page title is "State Bank Group". The navigation bar includes "State Bank Collect", "State Bank MOPS", and "Pay EPFO". The main content area is titled "State Bank Collect" and shows the "Provide details of payment" section. The "Select Payment Category *" dropdown menu is open, showing the option "ChemClave Hospitality Fees". The footer includes "Copyright OnlineSBI" and "Privacy Statement | Disclosure | Terms of Use".

Step 5:

Fill in the details and pay **Rs. 300/- (200 + 100-Caution deposit)**. Please note that **the details you enter here should match with the details you registered in the ChemClave website.**

State Bank of India


STATE BANK OF INDIA [IN] | https://www.onlinesbi.com/prelogin/suvidhaparamdisplay.htm

Google Keep CC Networks Live Cricket Streaming Moodle: My home CRICINFO PPT & Test Allotment 11 quotes that apply WebOps Analytics (11/1) Lalit Kundu's a Other bookmarks

Reprint Remittance Form
Payment History

State Bank Collect

22-Feb-2017 [01:50 AM IST]

 **CHEMICAL ENGINEERING SOCIETY**
DEPT OF CHEMICAL ENGG, IIT MADRAS, CHENNAI-600036

Provide details of payment

Select Payment Category * Chemclave Hospitality Fees

Name *

ChemClave-Id number *

College *

Mobile Number *

Email Address

Amount

Remarks

Please enter your Name, Date of Birth (For Personal Banking) / Incorporate (For Corporate Banking) & Mobile Number.
This is required to reprint your e-receipt / remittance(PAP) form, if the need arises.

Name *

Date of Birth / Incorporation*

Mobile Number *

Enter the text as shown in the image *