

Sales Distribution Dashboard

Dark

White

Jan	Apr	Jul	Oct
Feb	May	Aug	Nov
Mar	Jun	Sep	Dec

Total Sales

985K

Top 3 Customers

Customer22

45,112.95

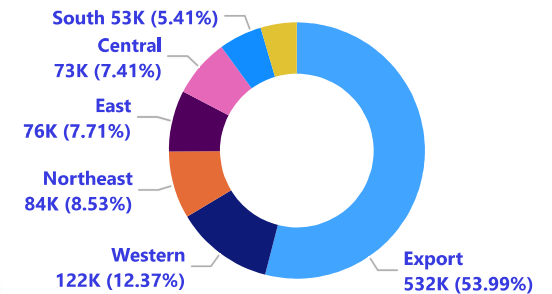
Customer23

43,062.83

Customer33

60,929.15

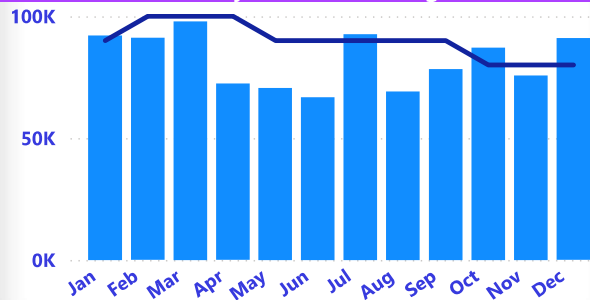
Region-wise



Region

- ☐ Central
- ☐ East
- ☐ Export
- ☐ North
- ☐ Northeast
- ☐ South
- ☐ Western

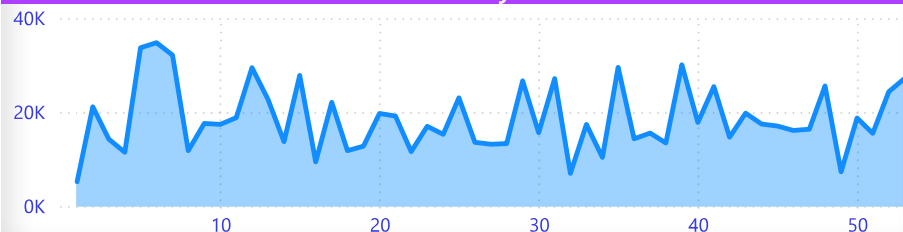
Monthly (Actual Vs Target)



Product-wise



Weekly



Map and filled map visuals aren't enabled for your org.
Contact your tenant admin to fix this. [See details](#)