



# SALES DASHBOARD

SUPERMARKET SHOP

SALE TYPE

All

PAYMENT MODE

All

Year

- ☐ 2021
- ☐ 2022

TOTAL SALES

401K



TOTAL PROFIT

69K



PROFIT %

21%



TOP  
PRODUCT

132 Ft  
23K



TOP  
CATEGORY

95K

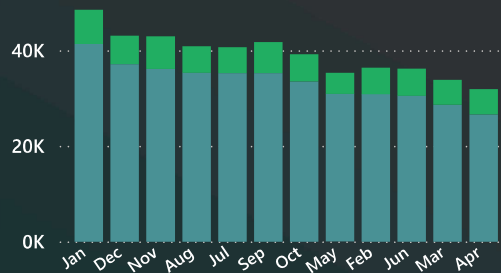


Month

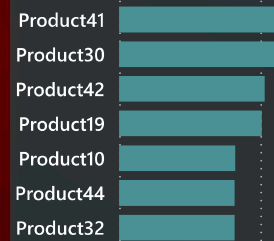
- ☐ Apr
- ☐ Aug
- ☐ Dec
- ☐ Feb
- ☐ Jan
- ☐ Jul
- ☐ Jun
- ☐ Mar
- ☐ May
- ☐ Nov
- ☐ Oct
- ☐ Sep



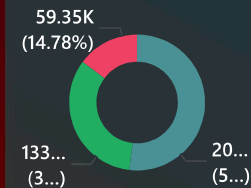
MONTHLY



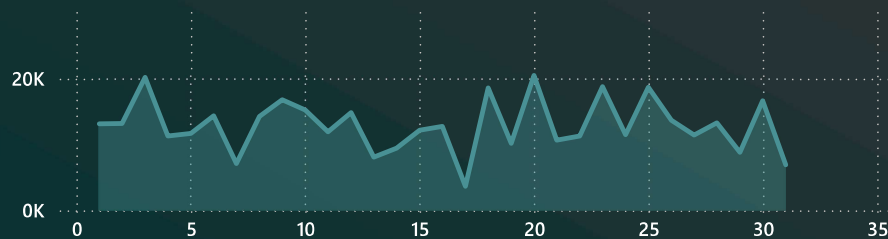
PRODUCT



SALES TYPE



DAILY



PAYMENT MODE



CATEGORY

