



Overall



Vehicle Type



Revenue

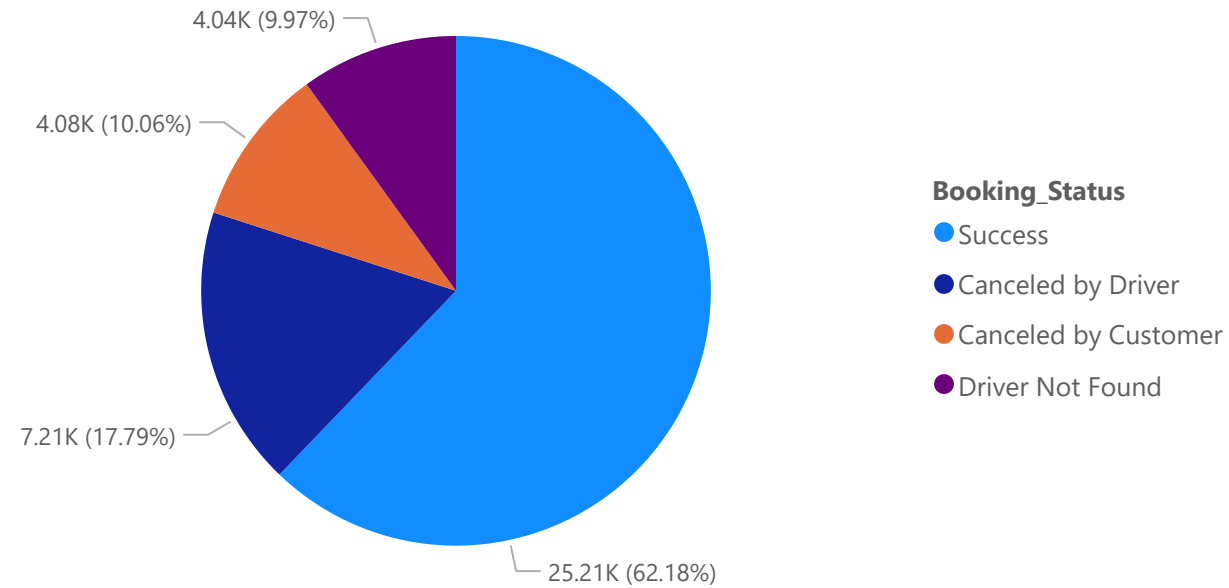


Cancellation



Ratings

Count of Booking_Status by Booking_Status



Date

7/1/2024



7/30/2024



Total Booking

40539

Total Successfull Booking

25.21K

Count of Booking_ID by Year, Quarter, Month and Day





Overall



Vehicle Type



Revenue



Cancellation



Ratings



Date

7/1/2024



7/30/2024



Vehicle Type	Total Booking Value	Success Booking Value	Avg. Distance Travelled	Total Distance Travelled
 Prime Sedan	3.3M	2.1M	24.8	91K
 Prime SUV	3.2M	2.0M	25.0	90K
 Prime Plus	3.1M	1.9M	24.9	86K
 Mini	3.1M	1.9M	24.9	87K
 Auto	3.1M	2.0M	10.0	36K
 Bike	3.2M	2.0M	25.2	93K
 E-Bike	6.5M	2.0M	25.1	93K



Overall



Vehicle Type



Revenue

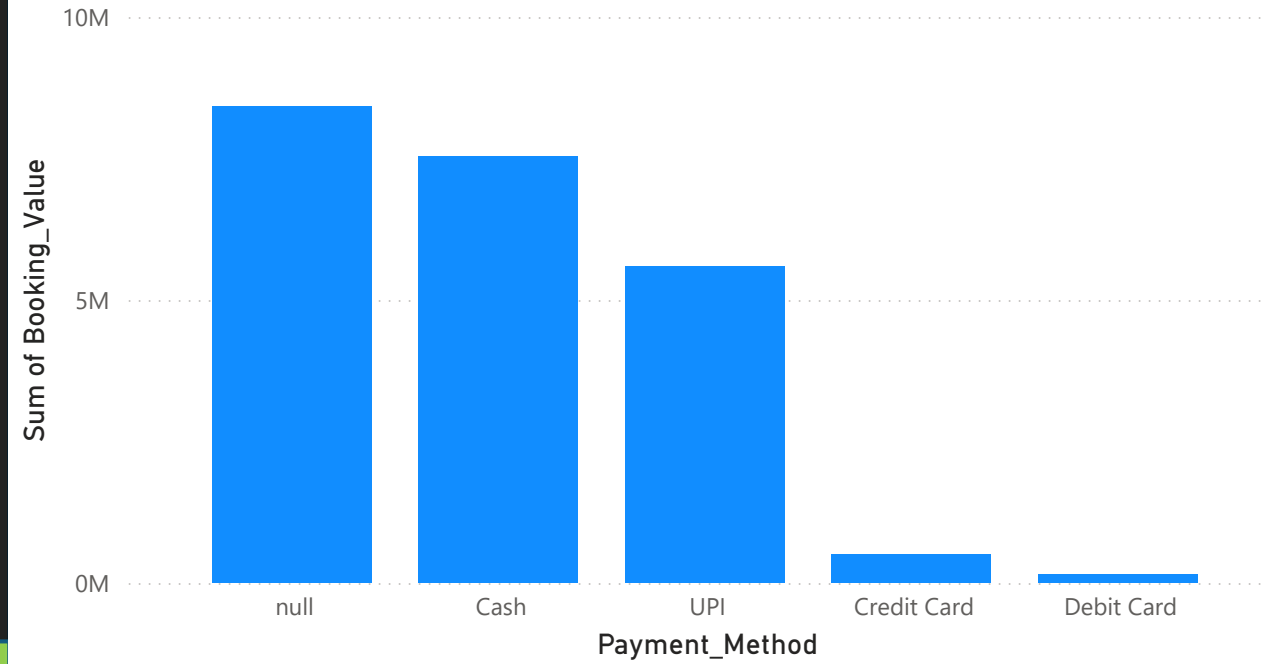


Cancellation



Ratings

Sum of Booking_Value by Payment_Method



Date

7/1/2024



7/30/2024

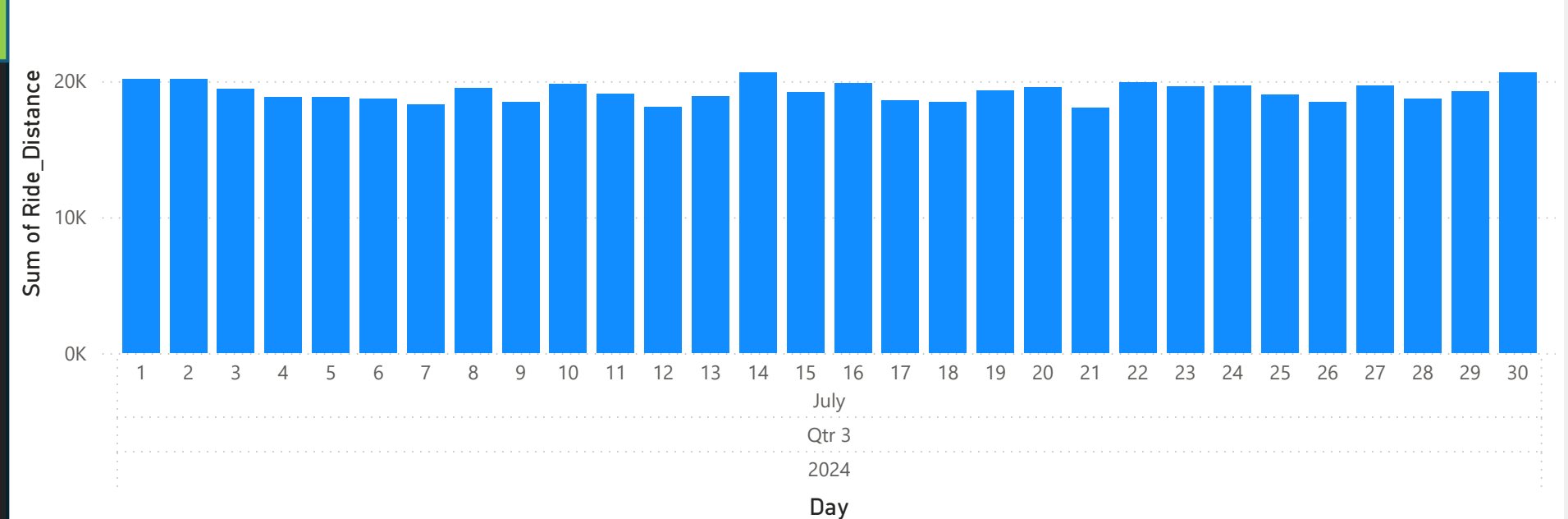


Customer_ID Sum of Booking_Value

CID159493	3748
CID219102	3783
CID683457	3397
CID688426	3760
CID749265	3429
CID753347	3358
CID792698	4457
CID836942	3757
CID846971	3507
CID992300	3542

Total 36738

Sum of Ride_Distance by Year, Quarter, Month and Day





Overall



Vehicle Type



Revenue

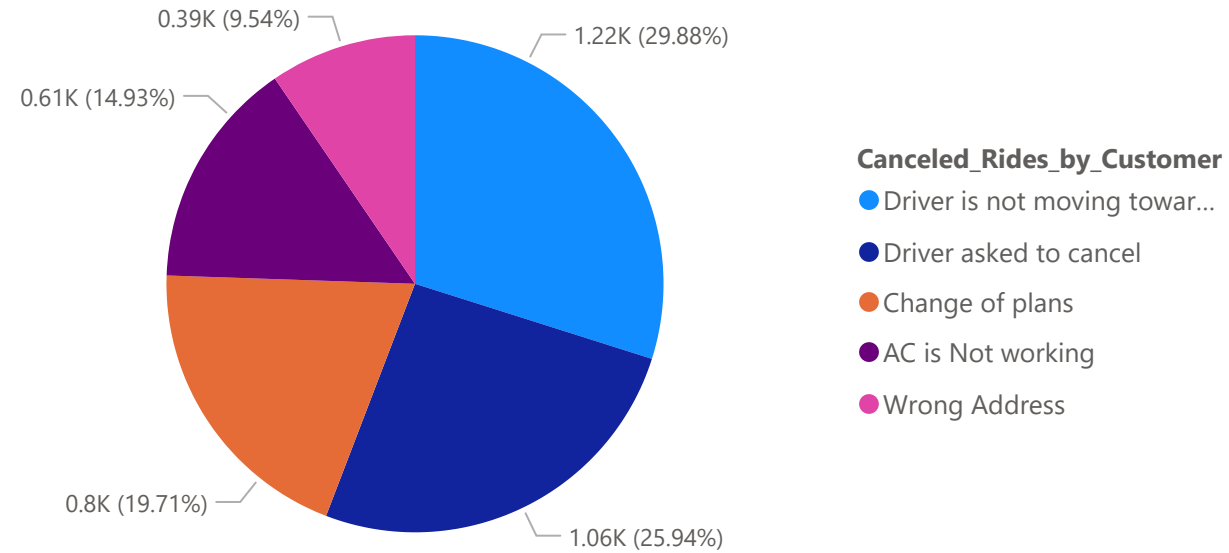


Cancellation

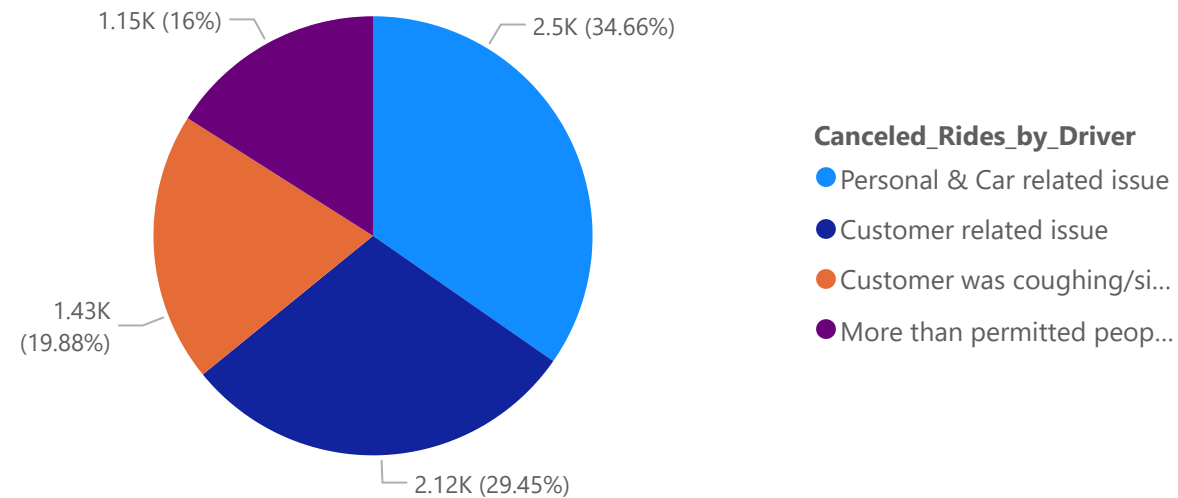


Ratings

Canceled_Rides_by_Customer



Canceled Ride by Drivers



Date

7/1/2024



7/30/2024



Total Booking

40539

Total Successfull Booking

25207

Total Canceled Booking

15332

Canceled Booking Rate

27.85



Overall



Vehicle Type



Revenue



Cancellation



Ratings

Date

7/1/2024



7/30/2024



Rating By Driver

Prime Sedan	Prime SUV	Prime Plus	Mini	Auto	Bike	E-Bike
4.00	4.01	4.01	3.99	3.99	3.98	4.02

Rating By Customer

Prime Sedan	Prime SUV	Prime Plus	Mini	Auto	Bike	E-Bike
3.99	3.99	4.00	4.01	4.00	3.98	3.99