

HR ANALYTICS DASHBOARD

Human Resources

Research &
Development

Sales

Attrition by Gender

Male

Female

150

87

Count of Employee

1470

Attrition

237

Attrition Rate

16.1%

Avg Age

36.92

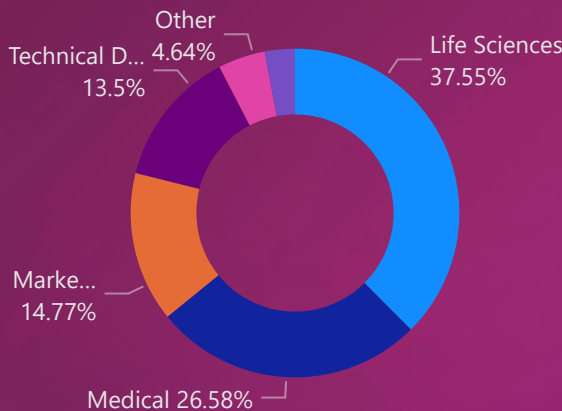
Avg Salary

6.50K

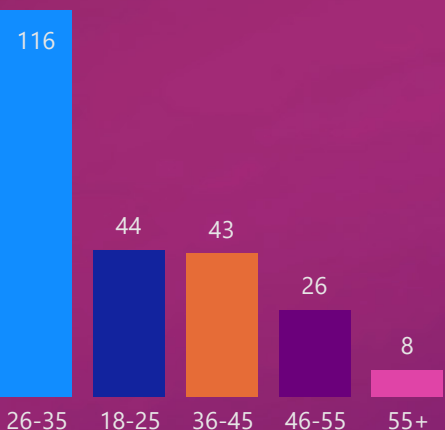
Avg Years

7.01

Attrition by Education



Attrition by Age



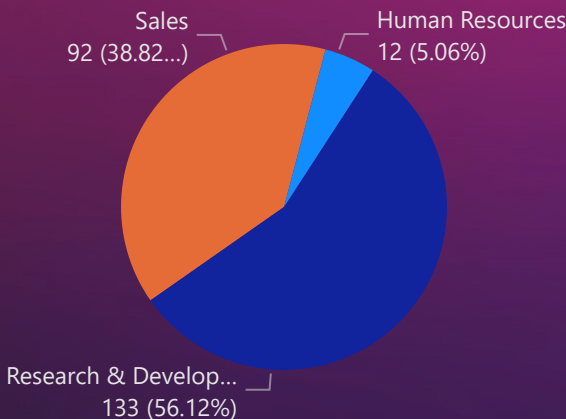
Attrition by Salary Slab



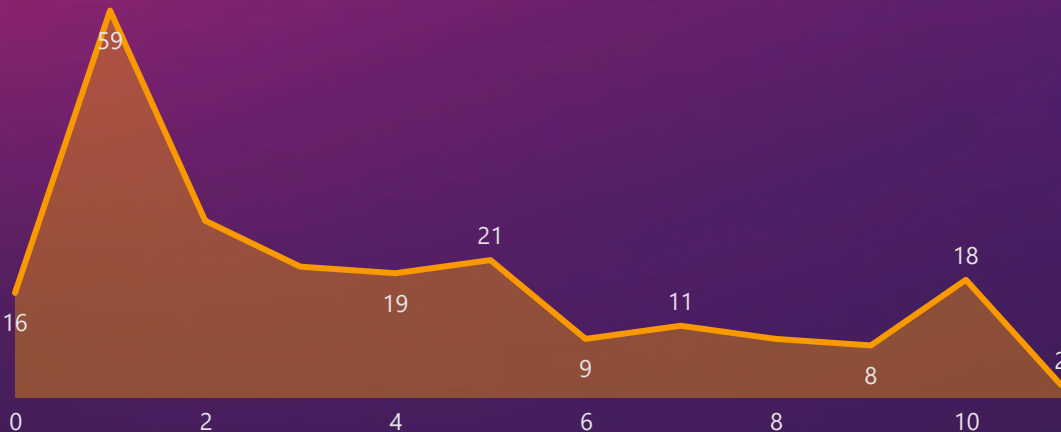
JobRole

	1	2	3	4	Total
Sales Representative	7	10	9	7	33
Sales Executive	16	9	18	14	57
Research Scientist	13	10	15	9	47
Research Director	0	1	1	0	2
Manufacturing Director	2	2	4	2	10
Manager	1	2	1	1	5
Laboratory Technician	20	8	21	13	62
Human Resources	5	2	3	2	12
Healthcare Representative	2	2	1	4	9
Total	66	46	73	52	237

Attrition by Department



Attrition by years at Company



Attrition by Job Role

