



SALES DASHBOARD

SUPERMARKET SHOP



City

All



Ship Mode

All

REGI...

☐ 2019

☐ 2020

TOTAL SALES

1.57M



TOTAL PROFIT

175.26K



TOTAL RETURN

287



TOP SALES

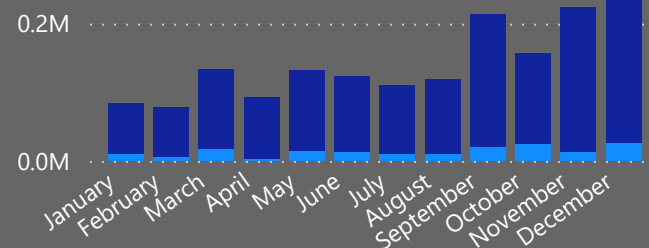


Phones



MONTHLY SALES & PROFIT

Sum of Profit Sum of Sales



SUB-CATEGORY

Accessories

1,22,301.09

Sum of Sales

25,336.65

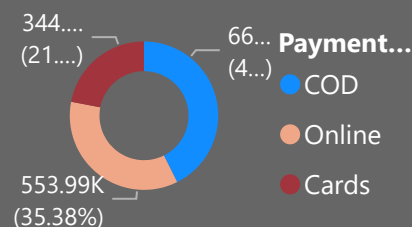
Sum of Profit

18

Sum of Returns



SALES MODE



QUANTITY ORDERED

Month	Category	Quantity
January	Furniture	230
January	Office Supplies	667
January	Technology	186
February	Furniture	150
February	Office Supplies	440
February	Technology	141
March	Furniture	244
March	Office Supplies	817
March	Technology	301
April	Furniture	326
Total		22317

Segme...

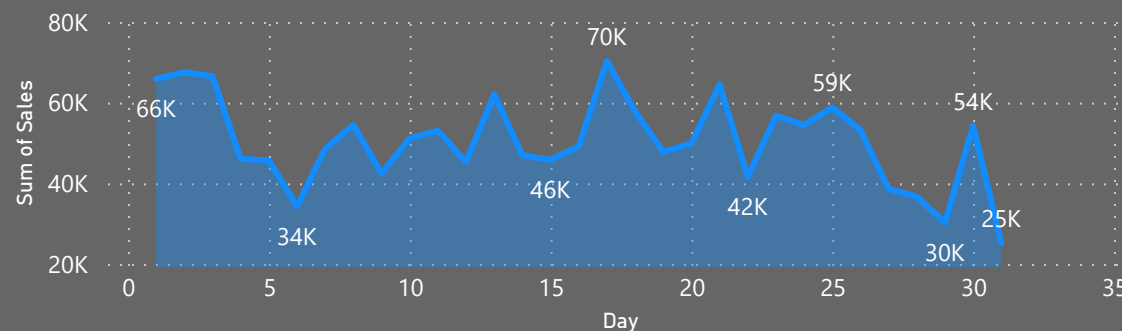
☐ Cons...

☐ Corp...

☐ Hom...



DAILY SALES



SALES BY REGION

