

INDIA GENERAL ELECTION RESULTS – 2024

ANALYSIS REPORT

DASHBOARD 1: OVERVIEW ANALYSIS

The **India General Election Results – 2024** dashboard aims to provide a **comprehensive overview** of the election outcomes with a focus on **seat distribution among key alliances and independent candidates**. The dashboard will help **political analysts, researchers, and the general public** gain insights into the election performance of major political groups.

1. NDA Performance

- Total seats won by the NDA alliance - 292
- Percentage of total seats secured by NDA - 54%

2. I.N.D.I.A. Performance

- Total seats won by the I.N.D.I.A. alliance - 234
- Percentage of total seats secured by I.N.D.I.A - 43%

3. Independent & Other Parties Performance

- Total seats won by independent candidates and smaller parties - 17
- Percentage of total seats won by this group - 3%

4. NDA Alliance Analysis

- Identified all parties within NDA Alliance that won seats.
- Displayed each party's seat count along with their party logos.

5. I.N.D.I.A. Alliance Analysis

- Identified all parties within I.N.D.I.A. that won seats.
- Displayed each party's seat count along with their party logos.

INDIA GENERAL ELECTION RESULTS - 2024

OVERVIEW ANALYSIS

Voting Dates - Fri, 19 Apr to Sat, 01 Jun 2024
Counting Date (Result Date) - Tue, 04 Jun 2024



NDA Alliance

292

Total Seats

54%

% of Total



I.N.D.I.A Alliance

234

Total Seats

43%

% of Total



OTHER

17

Total Seats

3%

% of Total



NDA
Alliance
Parties
14
Total Parties



BJP

240



TDP

16



JD(U)

12



SHS

7



LIPRV

5



RLD

2



JnP

2



JD(S)

2



SKM

1



NCP

1



HAMS

1



AJSUP

1



AGP

1



ADAL

1

I.N.D.I.A
Alliance
Parties
20
Total Parties



INC

99



SP

37



AITC

29



DMK

22



SHS...

9



NCP...

8



RJD

4



CPI(...)

4



JMM

3



IUML

3



AAP

3



VCK

2



JKN

2



CPI(...)

2



CPI

2



RSP

1



RLTP

1

MD...

1

KEC

1

BHR

1

DASHBOARD 2: STATE DEMOGRAPHIC ANALYSIS

The India General Election Results – 2024 dashboard provides an in-depth state-wise and constituency-wise analysis of the election outcomes. It offers a geographical breakdown of seat distributions, winning parties, and candidates, helping analysts, policymakers, and citizens understand the political landscape at different levels.

1. Total Seats, Alliance with Majority Seats, NDA Seats and I.N.D.I.A. Seats by State

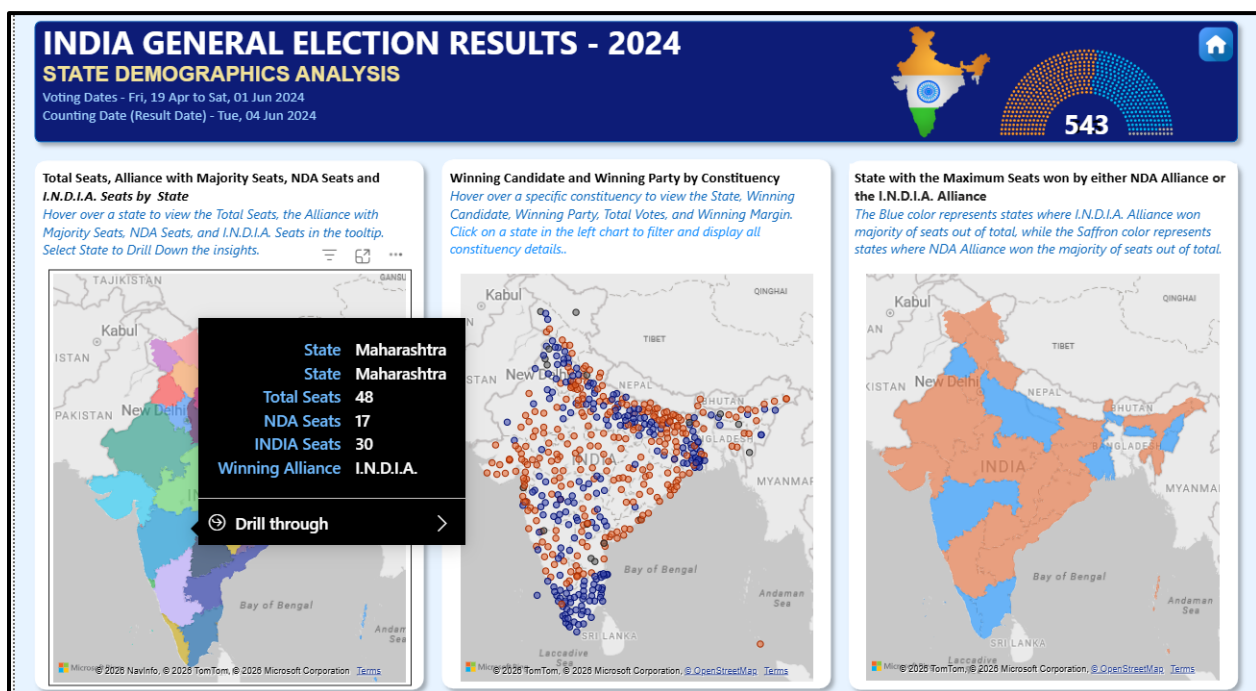
- Displays **Total Seats, Alliance with Majority Seats, NDA Seats, and I.N.D.I.A. Seats** at the state level.

2. Winning Candidate & Party by Constituency

- Displays **Winning Candidate, Winning Party, Total Votes, and Total Margin** per constituency.

3. State with the Maximum Seats won by either the NDA Alliance or the I.N.D.I.A. Alliance

- Identifies the state where either **NDA or I.N.D.I.A.** won the most seats.



DASHBOARD 3: POLITICAL LANDSCAPE BY STATE

The State Analysis dashboard provides a state-wise breakdown of the India General Election 2024 results. It enables users to analyze the performance of different political alliances and parties within a selected state, helping with comparative analysis, decision-making, and trend identification.

KPI's

Dynamic Selection: Users can select a specific state from a filter.

- **Key Metrics Display:**
 - Seats won by **I.N.D.I.A. Alliance**
 - Seats won by **NDA Alliance**
 - Seats won by **Independent & Other Parties**

Charts & Visualizations

1. State Map Chart:

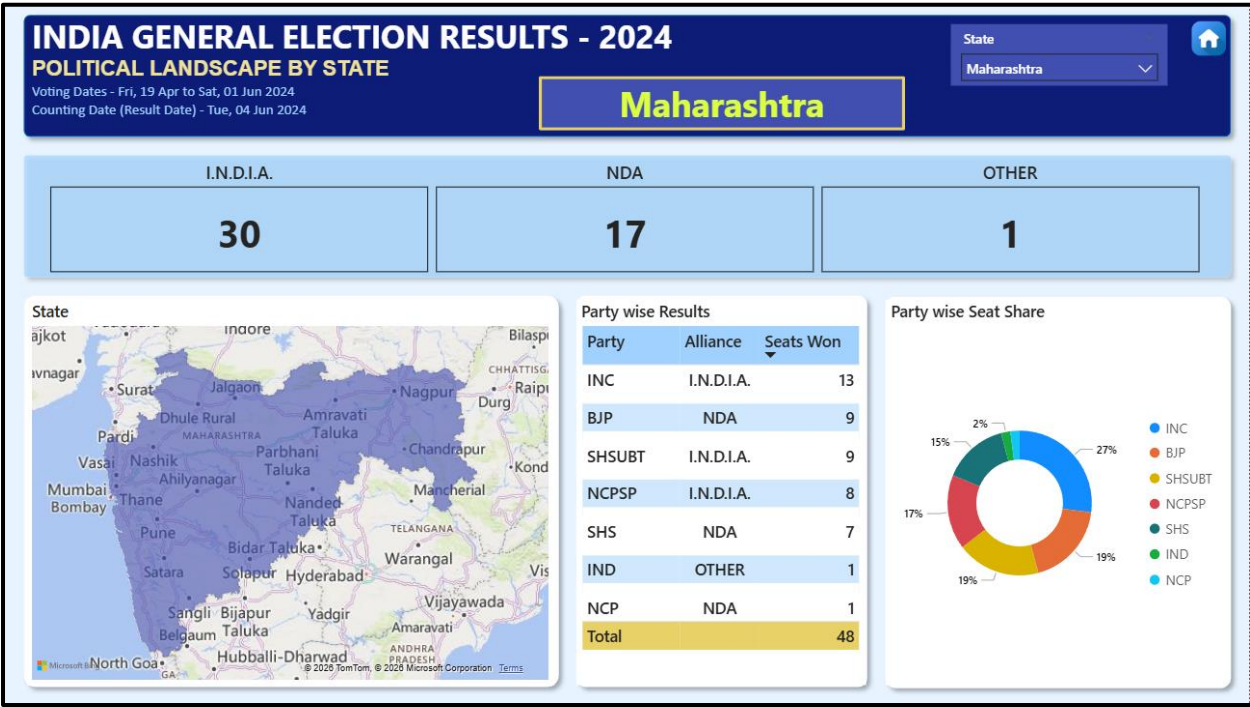
- Displays the selected state with its constituency boundaries.
- Highlights the distribution of seats across constituencies.

2. Party-wise Result (Grid View):

- Displays all parties that won seats in the selected state.
- Includes the alliance affiliation of each party (NDA, I.N.D.I.A., or Independent).

3. Party-wise Seat Share (Donut Chart):

- Represents the percentage share of total seats won by each party in the selected state.



DASHBOARD 4: CONSTITUENCY ANALYSIS

The **Constituency Analysis** dashboard provides an **in-depth analysis** of election results for a **selected constituency**, allowing users to examine **voter turnout, candidate performance, and seat outcomes**. This dashboard helps **political analysts, researchers, and citizens** gain insights into the **competitive landscape** at the constituency level.

KPI's - Primary (Overall Election Metrics for the Selected Constituency)

- **Total Votes** cast in the constituency.
- **Total EVM Votes** recorded.
- **Total Postal Votes** counted.
- **Total Candidates** participating in the elections for that constituency.

KPI's - Secondary (Candidate Performance Overview)

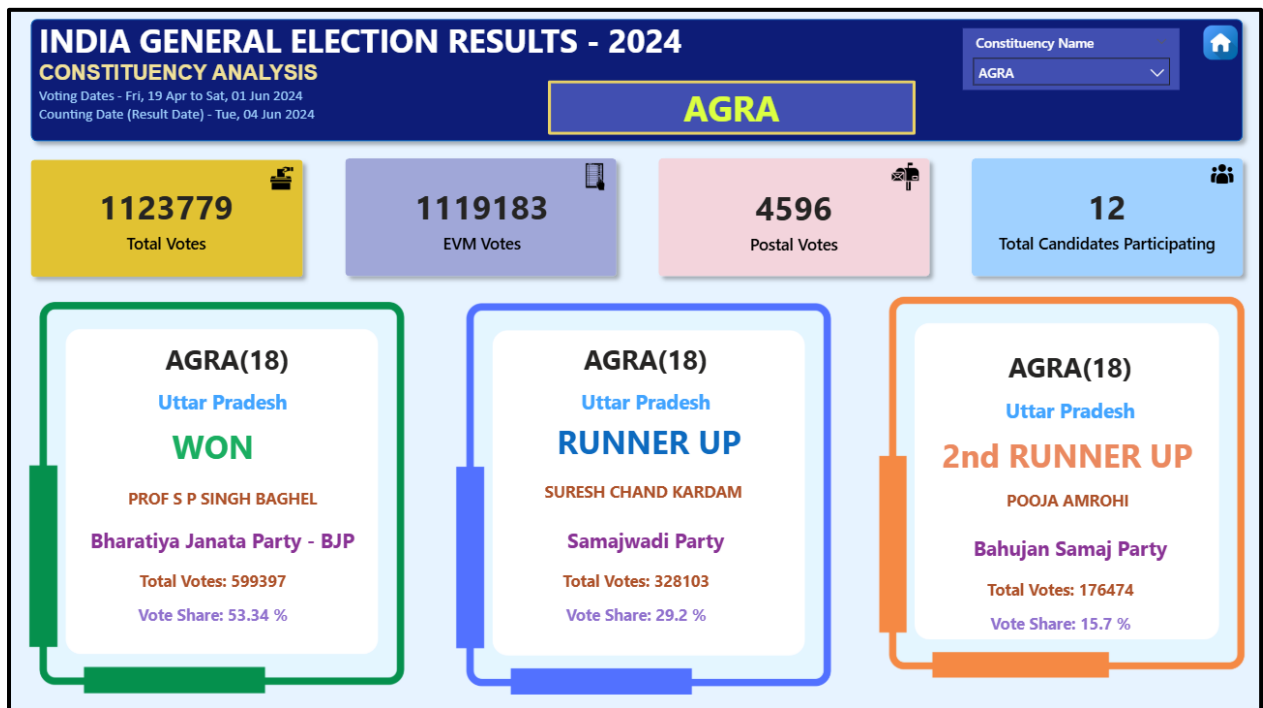
1. **Winning Candidate:**
- **State**
 - **Winning Candidate Name**
 - **Party Name**
 - **Total Votes Secured**
 - **Vote Share (%)**

2. Runner-up Candidate:

- State
- Candidate Name
- Party Name
- Total Votes Secured
- Vote Share (%)

3. 2nd Runner-up Candidate:

- State
- Candidate Name
- Party Name
- Total Votes Secured
- Vote Share (%)



DASHBOARD 5: DETAILS GRID

The **Details Grid** dashboard provides a **comprehensive tabular view** of the election results at the **constituency level**. It serves as a **data exploration tool**, allowing users to drill through from other dashboards and **export election data for further analysis**.

Grid View Fields

The grid will display the following fields:

- **Constituency Name**
- **Winning Candidate**
- **Runner-Up Candidate**
- **Party Name** (Winning Party)
- **Party Alliance** (NDA, I.N.D.I.A., or Independent)
- **EVM Votes** (Electronic Voting Machine Votes)
- **Postal Votes** (Postal Ballots Counted)
- **Total Votes** (Sum of EVM + Postal Votes)
- **Margin** (Vote difference between Winner & Runner-Up)

Functionalities

1. **Drill-Through Capability**
 - Users can **drill through from other dashboards** (State Analysis, Constituency Analysis, etc.) to view the detailed **underlying data** for a specific state or constituency.
2. **Data Export Option**
 - The grid should allow users to **export the data as an Excel file** for further external analysis.
3. **Show All Data Button (Using Bookmark)**
 - A **button will be provided** to refresh the grid and display **all relevant data** after filters are applied and drill-through actions are performed.

INDIA GENERAL ELECTION RESULTS - 2024

DETAILS GRID

Voting Dates - Fri, 19 Apr to Sat, 01 Jun 2024
Counting Date (Result Date) - Tue, 04 Jun 2024

Show Entire Data



Constituency Name	Winning Candidate	Runner Up Candidate	Party	Alliance	EVM Votes	Postal Votes	Total Votes	Margin
ADILABAD	GODAM NAGESH	ATHRAM SUGUNA	BJP	NDA	1219982	15615	1235597	90652
AGRA	PROF S P SINGH BAGHEL	SURESH CHAND KARDAM	BJP	NDA	1119183	4596	1123779	271294
AHMEDABADEAST	HASAMUKHBHAI PATEL (H.S.PATEL)	HIMMATSINH PRAHLADSINH PATEL	BJP	NDA	1114791	13548	1128339	461755
AHMEDABADWEST	DINESHBHAI MAKWANA (ADVOCATE)	BHARAT YOGENDRA MAKWANA	BJP	NDA	957571	9075	966646	286437
AHMEDNAGAR	NILESH DNYANDEV LANKE	DR. SUJAY RADHAKRISHNA VIKHEPATIL	NCPSP	I.N.D.I.A.	1320318	5159	1325477	28929
AJMER	BHAGIRATH CHOUDHARY	RAMCHANDRA CHOUDHARY	BJP	NDA	1190576	10603	1201179	329991
AKBARPUR	DEVENDRA SINGH ALIAS BHOLE SINGH	RAJARAM PAL	BJP	NDA	1079818	7135	1086953	44345
AKOLA	ANUP SANJAY DHOTRE	ABHAY KASHINATH PATIL	BJP	NDA	1167768	5304	1173072	40626
ALAPPUZHA	K. C VENUGOPAL	A. M ARIFF	INC	I.N.D.I.A.	1042798	15905	1058703	63513
ALATHUR	K.RADHAKRISHNAN	RAMYA HARIDAS	CP(M)	I.N.D.I.A.	981566	10702	992268	20111
ALIGARH	SATISH KUMAR GAUTAM	BIJENDRA SINGH	BJP	NDA	1131155	2211	1133366	15647
ALIPURDUARS	MANOJ TIGGA	PRAKASH CHIK BARIK	BJP	NDA	1414597	6792	1421389	75447
ALLAHABAD	UJJWAL RAMAN SINGH	NEERAJ TRIPATHI	INC	I.N.D.I.A.	945146	1854	947000	58795
ALMORA	AJAY TAMTA	PRADEEP TAMTA	BJP	NDA	652412	16085	668497	234097
ALWAR	BHUPENDER YADAV	LALIT YADAV	BJP	NDA	1237473	15965	1253438	48282
AMALAPURAM(SC)	G M HARISH (BALAYOGI)	RAPAKA VARAPRASADA RAO	TDP	NDA	1284957	16149	1301106	342196
AMBALA	VARUN CHAUDHRY	BANTO KATARIA	INC	I.N.D.I.A.	1344533	2189	1346722	49036
AMBEDKARNAGAR	LALJI VERMA	RITESH PANDEY	SP	I.N.D.I.A.	1174672	2390	1177062	137247
AMETHI	KISHORI LAL	SMRITI IRANI	INC	I.N.D.I.A.	976679	3992	980671	167196
AMRAVATI	BALWANT BASWANT WANKHADE	NAVNEET RAVI RANA	INC	I.N.D.I.A.	1169205	4374	1173579	19731
AMRELI	BHARATBHAI MANUBHAI SUTARIYA	JENNY THUMMAR	BJP	NDA	871373	5053	876426	321068
AMRITSAR	GURJEET SINGH AUJLA	KULDEEP SINGH DHALIWAL	INC	I.N.D.I.A.	903326	2330	905656	40301
AMROHA	KANWAR SINGH TANWAR	KUNWAR DANISH ALI	BJP	NDA	1108635	2055	1110690	28670
ANAKAPALLE	C.M.RAMESH	BUDI MUTYALA NAIDU	BJP	NDA	1306348	18984	1325332	296530
ANAND	MITESH PATEL (BAKABHAI)	AMIT CHAVDA	BJP	NDA	1156426	11543	1167969	89939
ANANDPURSAHIR	MAJINDER SINGH KANG	VIJAY INDER SINGI A	AAAP	I.N.D.I.A.	1073709	3414	1077123	10846

DASHBOARD 6: LANDING PAGE

The **Landing Page** serves as the **central navigation hub** for the **India General Election Results 2024** dashboard. It allows users to seamlessly navigate between different analytical dashboards and ensures a **user-friendly experience** with easy access to all key insights.

1. Dashboard Navigation Menu

The landing page will provide **clickable buttons/cards** to navigate to the following dashboards:

- **Overview Analysis**
- **State Demographics**
- **Political Landscape by State**
- **Constituency Analysis**

Each button will be designed to provide **quick access** to the respective dashboard with a **clear label and relevant icon**.

2. Home Button on Each Dashboard

- Each dashboard will include a **Home Button** that allows users to quickly return to the **Landing Page** with a single click.

3. Interactive UI Elements

- **Minimalist & Clean Design** for easy readability.
- **Icons & Color Coding** for better visualization and quick recognition.
- **Hover Effects** to highlight active selections.

4. Responsive Layout

- The landing page will be optimized for **different screen sizes**, ensuring a smooth experience on desktops, tablets, and large screens.

