

Cucumber Report

Jul 25, 2023, 6:59:41 PM

Start : Jul 25, 6:59:40.857 PM

End : Jul 25, 6:59:40.917 PM

Duration : 0.060 s

Features

Scenarios

Steps

PASSED - 1

FAILED - 0

SKIPPED - 0

PASSED - 4

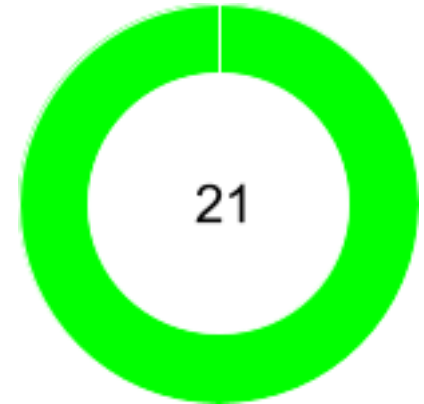
FAILED - 0

SKIPPED - 0

PASSED - 21

FAILED - 0

SKIPPED - 0

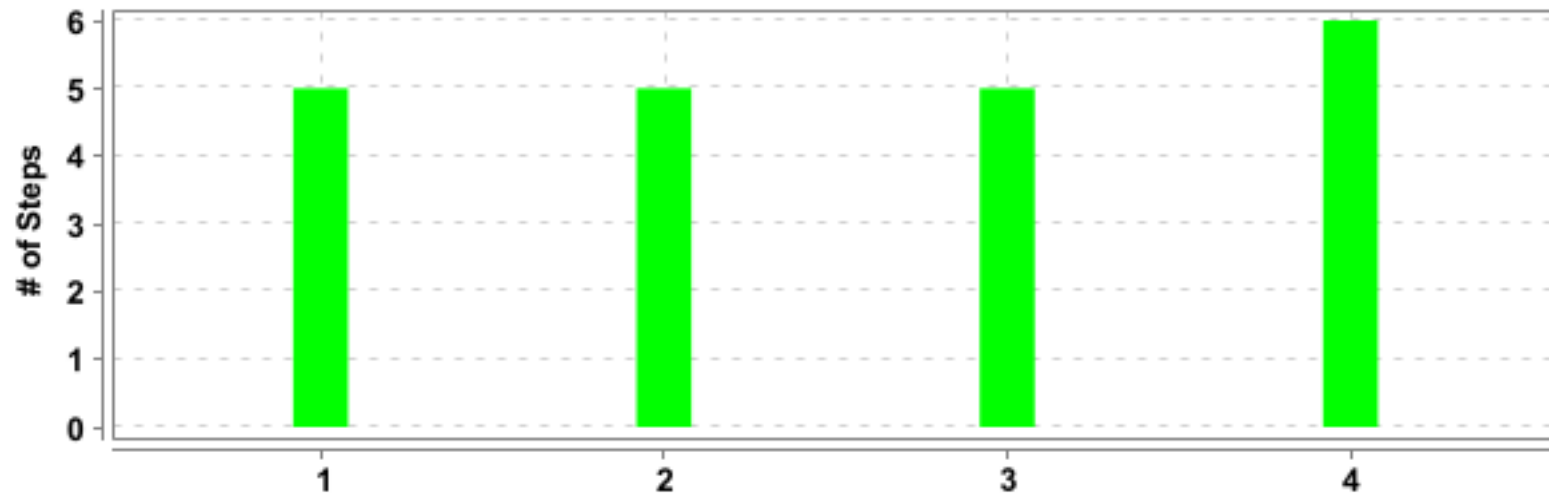


Feature		Scenario				Step			
Name	Duration	T	P	F	S	T	P	F	S
<u>AccountInformation1</u>	0.060 s	4	4	0	0	21	21	0	0

Tag	Scenario				Feature			
Name	T	P	F	S	T	P	F	S
@tag3	1	1	0	0	1	1	0	0





#	Feature Name	T	P	F	S	Duration
1	<u>AccountInformation1</u>	4	4	0	0	0.060 s

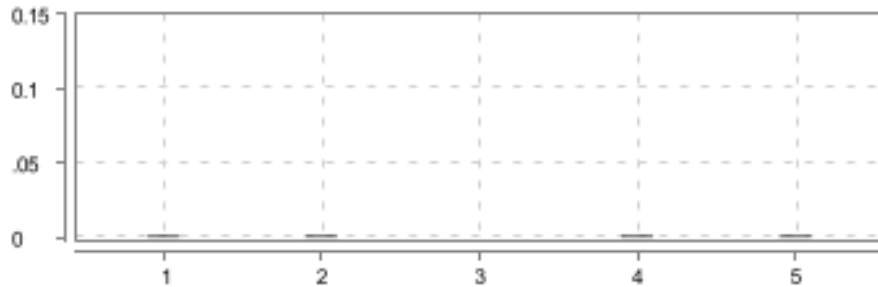



#	Feature Name	Scenario Name	T	P	F	S	Duration
1	<u>AccountInformation1</u>	<u>user should login with valid account and view Account Summary</u>	5	5	0	0	0.028 s
2	<u>AccountInformation1</u>	<u>View current balance</u>	5	5	0	0	0.006 s
3	<u>AccountInformation1</u>	<u>user should login with valid account and view payment history</u>	5	5	0	0	0.004 s
4	<u>AccountInformation1</u>	<u>Print and export payment</u>	6	6	0	0	0.003 s

AccountInformation1

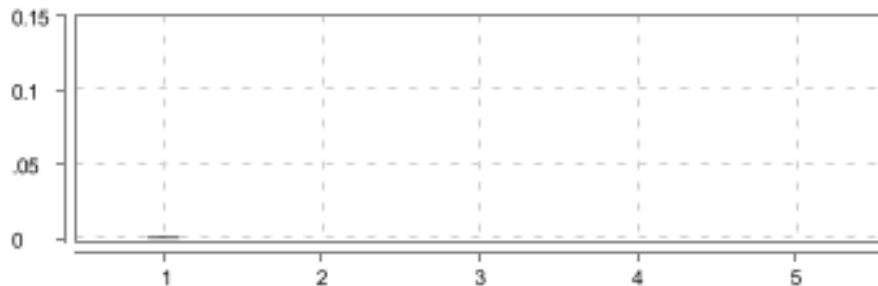

PASSED	DURATION - 0.060 s	Scenarios		Steps	
/ 6:59:40.857 PM // 6:59:40.917 PM /		Total - 4		Total - 21	
		Pass - 4		Pass - 21	
		Fail - 0		Fail - 0	
		Skip - 0		Skip - 0	

user should login with valid account and view Account Summary

<div>PASSED</div>	<div>DURATION - 0.028 s</div>		Steps	
<div>/ 6:59:40.860 PM // 6:59:40.888 PM /</div>			Total - 5	
<div>AccountInformation1</div>			Pass - 5	
			Fail - 0	
			Skip - 0	

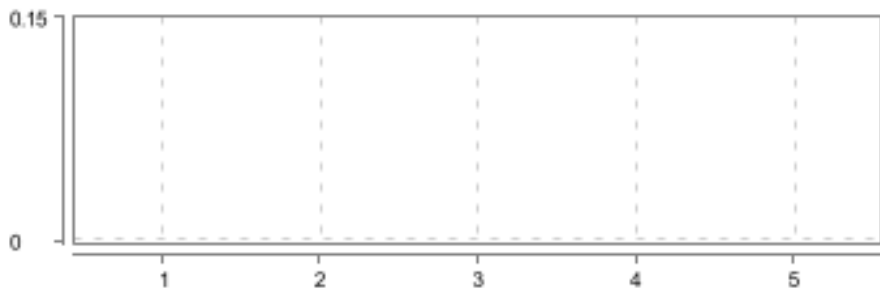

#	Step / Hook Details	Status	Duration
1	Given launch the Cyclos Website	PASSED	0.001 s
2	And User should enter the username and password to login	PASSED	0.001 s
3	And User should click Submit button	PASSED	0.000 s
4	And User should click Banking Menu	PASSED	0.001 s
5	Then User should click Member Account	PASSED	0.001 s

View current balance

<div>PASSED</div>	<div>DURATION - 0.006 s</div>	<div></div>	Steps	<div></div>
<div>/ 6:59:40.896 PM // 6:59:40.902 PM /</div>			Total - 5	
<div>AccountInformation1</div>			Pass - 5	
			Fail - 0	
<div>@tag3</div>			Skip - 0	

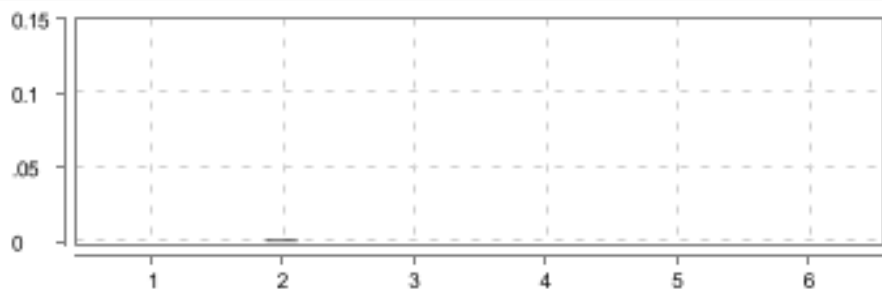

#	Step / Hook Details	Status	Duration
1	Given launch the Cyclos Website	PASSED	0.001 s
2	And User should enter the username and password to login	PASSED	0.000 s
3	And User should click Submit button	PASSED	0.000 s
4	And User should click Banking Menu	PASSED	0.000 s
5	Then Get the Current balance	PASSED	0.000 s

user should login with valid account and view payment history

PASSED	DURATION - 0.004 s		Steps Total - 5 Pass - 5 Fail - 0 Skip - 0	
/ 6:59:40.906 PM // 6:59:40.910 PM /				
AccountInformation1				

#	Step / Hook Details	Status	Duration
1	Given launch the Cyclos Website	PASSED	0.000 s
2	And User should enter the username and password to login	PASSED	0.000 s
3	And User should click Submit button	PASSED	0.000 s
4	And User should click Banking Menu	PASSED	0.000 s
5	Then Click on Notification Link	PASSED	0.000 s

Print and export payment

PASSED	DURATION - 0.003 s		Steps Total - 6 Pass - 6 Fail - 0 Skip - 0	
/ 6:59:40.914 PM // 6:59:40.917 PM /				
AccountInformation1				

#	Step / Hook Details	Status	Duration
1	Given launch the Cyclos Website	PASSED	0.000 s
2	And User should enter the username and password to login	PASSED	0.001 s
3	And User should click Submit button	PASSED	0.000 s
4	And User should click Banking Menu	PASSED	0.000 s
5	And Click any one of the Account transaction	PASSED	0.000 s
6	Then In transfer details window click on print button	PASSED	0.000 s