

TABLES OF GLOBAL SUPER STORE SALES REPORT

Sub-Category	Sum of Sales
Phones	\$17,06,824.1392
Copiers	\$15,09,436.2742
Chairs	\$15,01,681.7642
Bookcases	\$14,66,572.2418
Storage	\$11,27,085.8614
Appliances	\$10,11,064.305
Machines	\$7,79,060.0671
Tables	\$7,57,041.9244
Accessories	\$7,49,237.0185
Binders	\$4,61,911.5057
Furnishings	\$3,85,578.2559
Art	\$3,72,091.9659
Paper	\$2,44,291.7194
Supplies	\$2,43,074.2206
Envelopes	\$1,70,904.3016
Fasteners	\$83,242.3159
Labels	\$73,404.03
Total	\$1,26,42,501.9108

Country	Sum of Sales
Zimbabwe	\$3,765.105
Zambia	\$26,035.5
Yemen	\$2,465.712
Vietnam	\$65,800.1994
Venezuela	\$26,587.8297
Uzbekistan	\$7,329.87
Uruguay	\$9,712.544
United States	\$22,97,200.8603
United Kingdom	\$5,28,576.3
United Arab Emirates	\$744.12
Ukraine	\$86,857.17
Uganda	\$1,621.935
Turkmenistan	\$2,027.061
Turkey	\$1,08,507.948
Tunisia	\$1,760.79
Trinidad and Tobago	\$6,881.1644
Togo	\$4,146.42
Thailand	\$77,051.955
Tanzania	\$26,816.139
Tajikistan	\$242.784
Taiwan	\$7,647.63
Syria	\$5,310.63
Switzerland	\$24,877.86
Sweden	\$30,491.403
Swaziland	\$288.03
Sudan	\$16,338.57
Sri Lanka	\$851.82
Spain	\$2,87,146.68
Total	\$1,26,42,501.9108

Market	Sum of Sales
APAC	\$35,85,744.129
EU	\$29,38,089.0615
US	\$22,97,200.8603
LATAM	\$21,64,605.168
EMEA	\$8,06,161.311
Total	\$1,17,91,800.5298

Category	Sum of Profit
Furniture	\$2,85,204.7238
Office Supplies	\$5,18,473.8343
Technology	\$6,63,778.7341
Total	\$14,67,457.2922

Category	Sum of Sales
Technology	\$47,44,557.499
Furniture	\$41,10,874.1863
Office Supplies	\$37,87,070.2255
Total	\$1,26,42,501.9108

Region	Sum of Sales
Africa	\$7,83,773.211
Canada	\$66,928.17
Caribbean	\$3,24,280.8612
Central	\$28,22,302.5203
Central Asia	\$7,52,826.567
East	\$6,78,781.24
EMEA	\$8,06,161.311
North	\$12,48,165.6028
North Asia	\$8,48,309.781
Oceania	\$11,00,184.612
South	\$16,00,907.041
Southeast Asia	\$8,84,423.169
West	\$7,25,457.8245
Total	\$1,26,42,501.9108

Ship Mode	Sum of Shipping Cost
First Class	\$3,08,102.5415400011
Same Day	\$1,15,973.716
Second Class	\$3,14,111.7903599998
Standard Class	\$6,14,627.6554999985
Total	\$13,52,815.703399999

GLOBAL SUPER STORE SALES REPORT

Quantity

178.3K

Sales

\$12.6M

Profit

\$1.5M

Ship Days

4

Country

All

Region

All

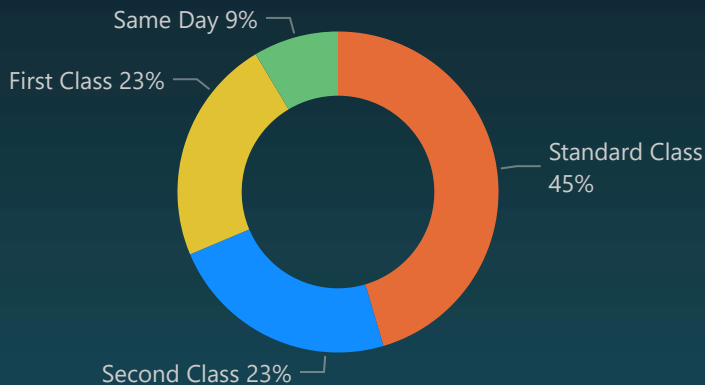
Market

All

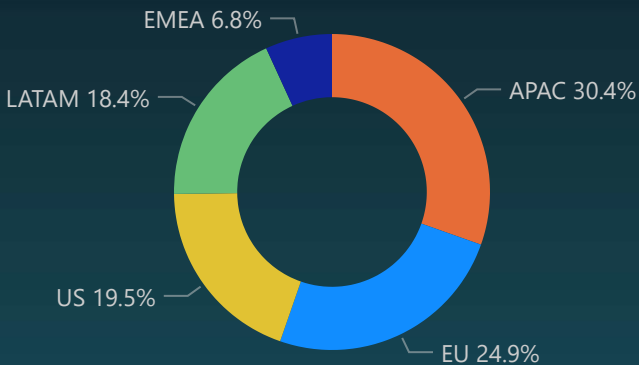
Sales by Region



Ship Mode



Sales by Market

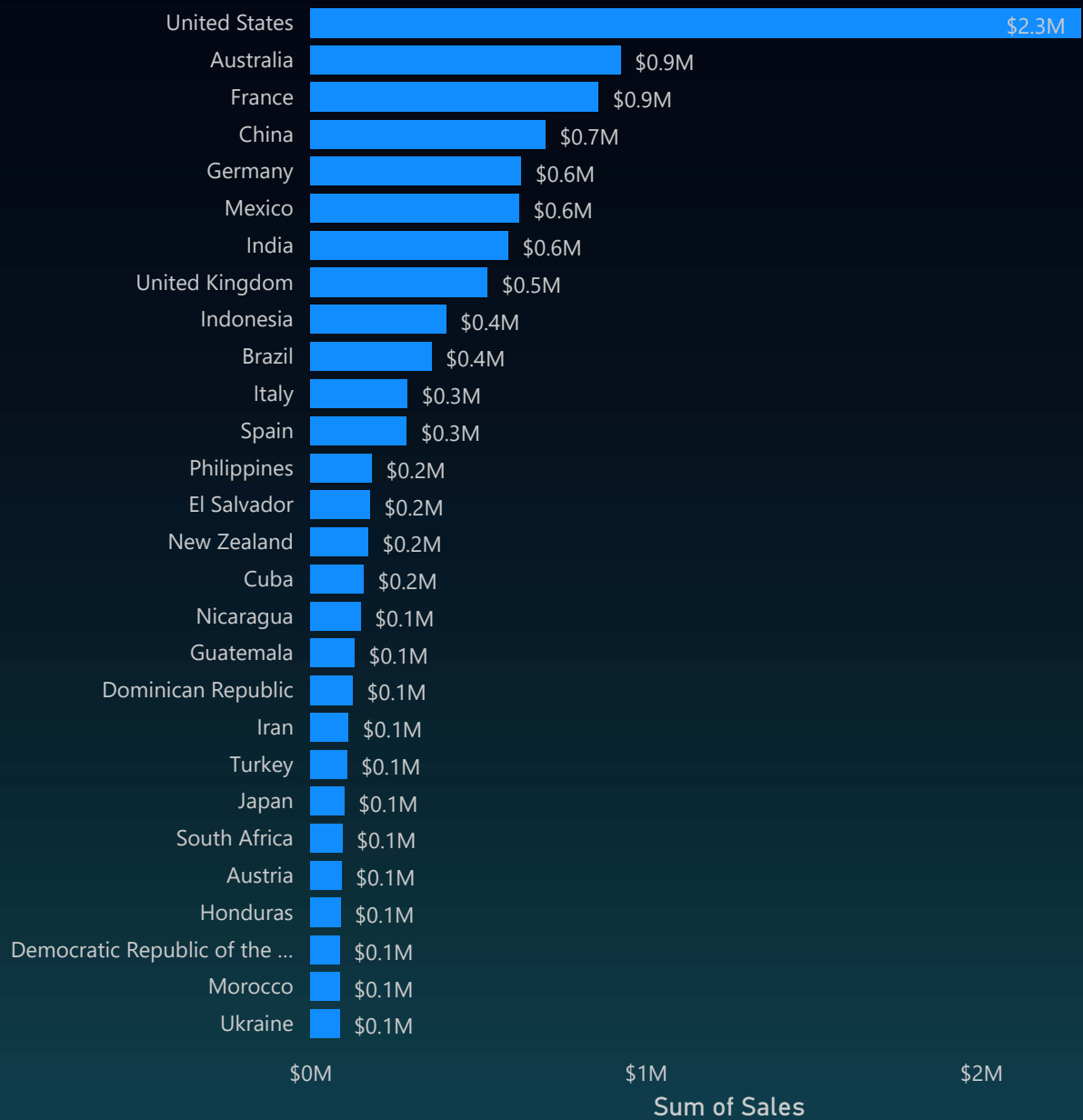


Sales by Sub-Category

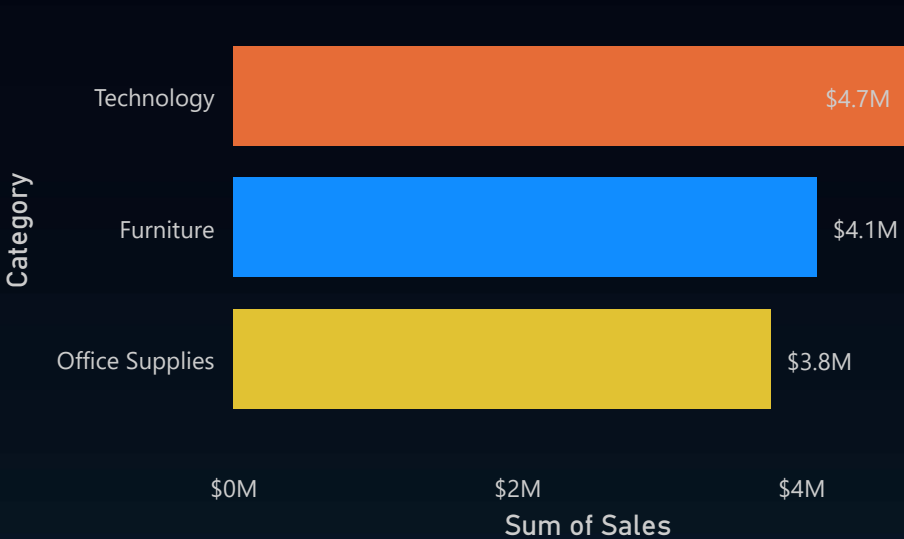


Country

Sum of Sales by Country



Sum of Sales by Category



Sum of Profit by Category

