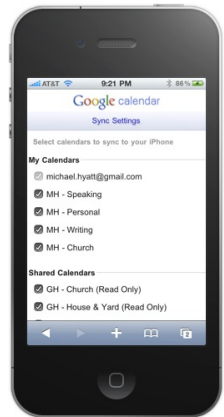


## Tutorial: How to sync Google Calendar with iOS device?

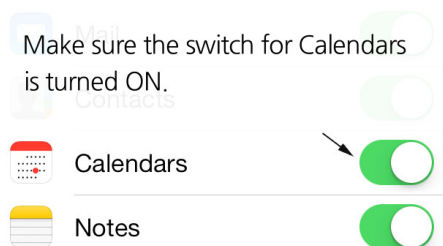
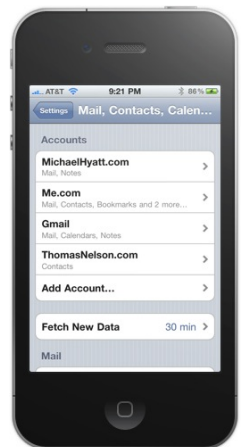
### First step: Choose witch calendar you want to sync

- 1-Open **Safari** (or your favourite Web Browser)
- 2-Go on <https://google.com/calendar/syncselect>
- 3-**Select** which **calendar** you want to sync



### Second step: Set Calendar on your iOS device

- 1-Open the **setting App**
- 2-**Tap on** Mails, Contacts, **Calendars**
- 3-If you **have already** configured your **Gmail Account**:
  - Tap on it under **“Accounts”**
  - Turn on** the switch button **“Calendars”**
- 4-If you **don’t have** set up your **Gmail Account**:
  - Tap on **“Add an account”**
  - Tap on **“Gmail”**
  - Follow the instructions (Enter your username, password)
  - When your account is configured, **turn on** the button **“Calendars”**.



### Third step: Select your Google calendar on your iOS device.

- 1-Open the **Calendar App**
- 2-Tap on **“Calendars”** on the upper left
- 3-**Select** witch **calendars** you want to sync



### Websites and YouTube video about Google Calendar:

<http://www.digitaltrends.com/mobile/sync-multiple-google-calendars-on-iphone-or-ipad/>

<http://www.igeeksblog.com/how-to-sync-google-calendars-in-ios-7-with-fixes-for-sync-issues/>

<http://www.cultofmac.com/257104/sync-your-google-calendar-to-your-iphone-or-ipad-or-both-ios-tips/>

<http://www.theverge.com/2012/10/12/3382098/how-to-sync-multiple-google-calendars-to-ios-android-windows-phone>

<http://michaelhyatt.com/how-to-setup-google-calendar-on-your-iphone-4.html>

[https://support.google.com/calendar/answer/151674?hl=fr&ref\\_topic=13950](https://support.google.com/calendar/answer/151674?hl=fr&ref_topic=13950)

<http://www.redmondpie.com/how-to-use-caldav-on-iphone-to-sync-google-calendar-without-exchange/>

<http://www.howcast.com/videos/418218-How-to-Sync-Google-Calendar-with-iCal>

<http://www.youtube.com/watch?v=h29mGvbTdso>

<http://www.youtube.com/watch?v=tUFjWEVkJYoQ>

<http://www.youtube.com/watch?v=V8CsbVdY5KA>

“½ page with reasons for your choice of media, based on Chapter 2. Also tell how you selected the alternative expressions of the functionality in the directions. “

### List of Idea

#### → Website

- Everybody can use the tutorial with an Internet connection
- Everybody knows how to go to the tutorial with the URL.
- Easy to change the language (Norwegian, English, French...)
- The website is developed for responsive design (very useful)
- We can split the tutorial in different part ...
- ...